This document is meant purely as a documentation tool and the institutions do not assume any liability for its contents

ightharpoonup Directive 2007/46/EC of the European Parliament and of the council

of 5 September 2007

establishing a framework for the approval of motor vehicles and their trailers, and of systems, components and separate technical units intended for such vehicles

(Framework Directive)

(Text with EEA relevance)

(OJ L 263, 9.10.2007, p. 1)

Amended by:

Official .	Journal
------------	---------

		No	page	date
► <u>M1</u>	Commission Regulation (EC) No 1060/2008 of 7 October 2008	L 292	1	31.10.2008
<u>M2</u>	Regulation (EC) No 78/2009 of the European Parliament and of the Council of 14 January 2009	L 35	1	4.2.2009
► <u>M3</u>	Commission Regulation (EC) No 385/2009 of 7 May 2009	L 118	13	13.5.2009
► <u>M4</u>	Regulation (EC) No 661/2009 of the European Parliament and of the Council of 13 July 2009	L 200	1	31.7.2009
► <u>M5</u>	Commission Directive 2010/19/EU of 9 March 2010	L 72	17	20.3.2010
► M6	Commission Regulation (EU) No 371/2010 of 16 April 2010	L 110	1	1.5.2010

DIRECTIVE 2007/46/EC OF THE EUROPEAN PARLIAMENT AND OF THE COUNCIL

of 5 September 2007

establishing a framework for the approval of motor vehicles and their trailers, and of systems, components and separate technical units intended for such vehicles

(Framework Directive)

(Text with EEA relevance)

THE EUROPEAN PARLIAMENT AND THE COUNCIL OF THE EUROPEAN UNION,

Having regard to the Treaty establishing the European Community, and in particular Article 95 thereof,

Having regard to the proposal from the Commission,

Having regard to the opinion of the European Economic and Social Committee (1),

Acting in accordance with the procedure referred to in Article 251 of the Treaty (2),

Whereas:

- (1) Council Directive 70/156/EEC of 6 February 1970 on the approximation of the laws of the Member States relating to the type-approval of motor vehicles and their trailers (3), has been substantially amended several times. Since further amendments are to be made, it should be recast in the interests of clarity.
- (2) For the purposes of the establishment and operation of the internal market of the Community, it is appropriate to replace the Member States' approval systems with a Community approval procedure based on the principle of total harmonisation.
- (3) The technical requirements applicable to systems, components, separate technical units and vehicles should be harmonised and specified in regulatory acts. Those regulatory acts should primarily seek to ensure a high level of road safety, health protection, environmental protection, energy efficiency and protection against unauthorised use.
- (4) Council Directive 92/53/EEC of 18 June 1992 amending Directive 70/156/EEC on the approximation of the laws of the Member States relating to the type-approval of motor vehicles and their trailers (4) limited application of the Community whole vehicle type-approval procedure to the vehicle category M₁. However, in order to complete the internal market and to ensure that it functions properly, the scope of the present Directive should cover all categories of vehicles, enabling manufacturers to benefit from the advantages of the internal market by means of the Community type-approval.
- (5) In order to enable manufacturers to adapt to the new harmonised procedures, a sufficient lead-time should be allowed before Community vehicle type-approval becomes compulsory for

⁽¹⁾ OJ C 108, 30.4.2004, p. 29.

⁽²⁾ Opinion of the European Parliament of 11 February 2004 (OJ C 97 E, 22.4.2004, p. 370), Council Common Position of 11 December 2006 (OJ C 64 E, 20.3.2007, p. 1), Position of the European Parliament of 10 May 2007 (not yet published in the Official Journal) and Council Decision of 23 July 2007.

⁽³⁾ OJ L 42, 23.2.1970, p. 1. Directive as last amended by Regulation (EC) No 715/2007 of the European Parliament and of the Council (OJ L 171, 29.6.2007, p. 1).

⁽⁴⁾ OJ L 225, 10.8.1992, p. 1.

vehicles belonging to categories other than M_1 that are built in one stage. A longer lead-time is required for vehicles of categories other than M_1 that require a multi-stage approval, since that procedure will involve body-builders, who will need to gain sufficient experience in that field so that the necessary procedures can be implemented properly. However, due to the importance of safety for vehicles of category M_2 and M_3 , during the transitional period when national type approval is still valid in order to allow manufacturers to get experience with EC vehicle type approval, it is necessary that those vehicles comply with the technical requirements of the harmonised directives.

- (6) Until now, manufacturers who produce vehicles in small series have been partially excluded from the benefits of the internal market. Experience has shown that road safety and protection of the environment could be significantly improved if small series vehicles were totally integrated into the Community vehicle type-approval system, starting with category M₁.
- (7) In order to prevent abuse, any simplified procedure for small series vehicles should be restricted to cases of very limited production; it is therefore necessary to define more precisely the concept of small series in terms of the number of vehicles produced.
- (8) It is important to lay down measures enabling vehicles to be approved on an individual basis, in order to allow sufficient flexibility in the multi-stage approval system; however, pending the establishment of harmonised, specific Community provisions, Member States should continue to be allowed to grant individual approvals in accordance with their national rules.
- (9) Pending application of the Community vehicle type-approval procedures to categories of vehicles other than M_1 , Member States should be allowed to continue to grant vehicle type-approvals on a national basis, and transitional provisions should be laid down accordingly.
- (10) The measures necessary for the implementation of this Directive should be adopted in accordance with Council Decision 1999/468/EC of 28 June 1999 laying down the procedures for the exercise of implementing powers conferred on the Commission (1).
- (11) By Council Decision 97/836/EC (²), the Community acceded to the Agreement of the United Nations Economic Commission for Europe concerning the adoption of uniform technical prescriptions for wheeled vehicles, equipment and parts which can be fitted to and/or used on wheeled vehicles and the conditions for reciprocal recognition of approvals granted on the basis of these prescriptions (Revised 1958 Agreement).

Consequently, United Nations Economic Commission for Europe (UNECE) Regulations to which the Community accedes, in application of that Decision, and amendments to UNECE Regulations to which the Community has already acceded should be incorporated within the Community type-approval procedure either as requirements for EC vehicle type-approval, or as alternatives to existing Community law. In particular, where the Community decides, by means of a Council decision, that a UNECE Regulation shall become part of the EC vehicle type-approval procedure and replace existing Community law, the Commission should be empowered to make the necessary adaptations to this Directive. Since those measures are of general scope and are designed to amend non-essential elements of this Directive or

⁽¹) OJ L 184, 17.7.1999, p. 23. Decision as amended by Decision 2006/512/EC (OJ L 200, 22.7.2006, p. 11).

⁽²⁾ OJ L 346, 17.12.1997, p. 78.

- to supplement it by the addition of new non-essential elements, they should be adopted in accordance with the regulatory procedure with scrutiny provided for in Article 5a of Decision 1999/468/EC.
- (12) For the purposes of better regulation and simplification and in order to avoid having to constantly update existing Community legislation on issues of technical specifications, it should be possible for this Directive or for separate directives and regulations to make references to existing international standards and regulations without reproducing them in the Community legal framework.
- (13) In order to ensure that the procedure for monitoring conformity of production, which is one of the cornerstones of the Community type-approval system, has been correctly implemented and functions properly, manufacturers should be regularly checked by the competent authority or by an appropriately qualified technical service appointed for that purpose.
- (14) The main objective of the legislation on the approval of vehicles is to ensure that new vehicles, components and separate technical units put on the market provide a high level of safety and environmental protection. This aim should not be impaired by the fitting of certain parts or equipment after vehicles have been placed on the market or have entered service. Thus, appropriate measures should be taken in order to make sure that parts or equipment which can be fitted to vehicles and which are capable of significantly impairing the functioning of systems that are essential in terms of safety or environmental protection, are subject to a prior control by an approval authority before they are offered for sale. These measures should consist of technical provisions concerning the requirements that those parts or equipment have to comply with.
- (15) These measures should only apply to a limited number of parts or equipment. The list of such parts or equipment and subsequent requirements should be established after having consulted stakeholders. In establishing the list, the Commission should consult stakeholders on the basis of a report and strive for a fair balance between the requirements of improving road safety and environmental protection, as well as the interests of consumers, manufacturers and distributors in preserving competition in the aftermarket.
- (16) The list of parts and equipment, the essential systems concerned as well as the testing and implementation measures should be determined in accordance with Decision 1999/468/EC. Since those measures are of general scope and are designed to amend non-essential elements of this Directive or to supplement it by the addition of new non-essential elements, they should be adopted in accordance with the regulatory procedure with scrutiny provided for in Article 5a of that Decision.
- (17) This Directive constitutes a set of specific safety requirements within the meaning of Article 1(2) of Directive 2001/95/EC of the European Parliament and of the Council of 3 December 2001 on general product safety (¹), laying down specific requirements for protecting the health and safety of consumers. Therefore, it is important to establish provisions to ensure that, in case a vehicle presents a serious risk for consumers resulting from the application of this Directive or of the regulatory acts listed in Annex IV, the manufacturer has taken effective protective measures, including the recall of vehicles. Approval authorities should therefore be able to assess whether the proposed measures are sufficient or not.

- (18) It is important that manufacturers supply relevant information to vehicle owners in order to prevent misuse of safety devices. It is appropriate to include provisions thereon in this Directive.
- (19) It is also important for equipment manufacturers to have access to certain information that is available only from the vehicle manufacturer, that is to say, the technical information, including drawings, required for the development of parts for the aftermarket.
- It is equally important that manufacturers make information readily available to independent operators to ensure the repairing and maintenance of vehicles in a fully competitive market. These information requirements have so far been incorporated in Community legislation, and in particular in Regulation (EC) No 715/2007 of the European Parliament and of the Council of 20 June 2007 on type approval of motor vehicles with respect to emissions from light passenger and commercial vehicles (Euro 5 and 6) and on access to vehicle repair and maintenance information (1), on the basis that the Commission will present a report, no later than four years after the date of entry into force of that Regulation, on the operation of the system of access to vehicle repair and maintenance information and will consider whether it would be appropriate to consolidate all provisions governing access to such information within a revised framework directive on type approval.
- (21) With the aim of simplifying and accelerating the procedure, measures implementing the separate directives or regulations as well as measures for adapting the annexes to this Directive and the separate directives or regulations, in particular to the development of scientific and technical knowledge, should be adopted in accordance with Decision 1999/468/EC. Since those measures are of general scope and are designed to amend non-essential elements of this Directive or of the separate directives or regulations, or to supplement them by the addition of new non-essential elements, they should be adopted in accordance with the regulatory procedure with scrutiny provided for in Article 5a of that Decision. The same procedure should apply to adaptations needed for the type-approval of vehicles intended for persons with disabilities.
- (22) Experience shows that appropriate measures may have to be taken without delay with a view to ensuring a better protection of road users where shortcomings have been identified in the existing legislation. For such urgent cases, the necessary amendments to the separate directives or regulations should be adopted in accordance with Decision 1999/468/EC. Since those measures are of general scope and are designed to amend non-essential elements of the separate directives or regulations or to supplement them by the addition of new non-essential elements, they should be adopted in accordance with the regulatory procedure with scrutiny provided for in Article 5a of that Decision.
- (23) Since the objective of this Directive, namely the achievement of the internal market through the introduction of a compulsory system of Community type-approval for all categories of vehicles, cannot be sufficiently achieved by the Member States and can, therefore, by reason of the scale of the action, be better achieved at Community level, the Community may adopt measures, in accordance with the principle of subsidiarity as set out in Article 5 of the Treaty. In accordance with the principle of proportionality, as set out in that Article, this Directive does not go beyond what is necessary in order to achieve this objective.

- (24) The obligation to transpose this Directive into national law should be confined to those provisions which represent a substantive change as compared with the earlier Directives. The obligation to transpose the provisions which are unchanged arises under the earlier Directives.
- (25) In accordance with point 34 of the Interinstitutional Agreement on better law-making (¹), Member States are encouraged to draw up, for themselves and in the interests of the Community, their own tables illustrating, as far as possible, the correlation between this Directive and the transposition measures, and to make them public.
- (26) This Directive should be without prejudice to the obligations of the Member States relating to the time-limits for transposition into national law and application of the directives set out in Part B of Annex XX.
- (27) The requirements of this Directive are in accordance with the principles enshrined in the Action plan entitled 'Simplifying and improving the regulatory environment'.
- (28) It is of particular importance that future measures proposed on the basis of this Directive or procedures to be implemented in application of it should comply with these principles, which have been restated by the Commission in its communication on a Competitive Automotive Regulatory framework for the 21st Century,

HAVE ADOPTED THIS DIRECTIVE:

CHAPTER I

GENERAL PROVISIONS

Article 1

Subject matter

This Directive establishes a harmonised framework containing the administrative provisions and general technical requirements for approval of all new vehicles within its scope and of the systems, components and separate technical units intended for those vehicles, with a view to facilitating their registration, sale and entry into service within the Community.

This Directive also establishes the provisions for the sale and entry into service of parts and equipment intended for vehicles approved in accordance with this Directive.

Specific technical requirements concerning the construction and functioning of vehicles shall be laid down in application of this Directive in regulatory acts, the exhaustive list of which is set out in Annex IV.

Article 2

Scope

1. This Directive applies to the type-approval of vehicles designed and constructed in one or more stages for use on the road, and of systems, components and separate technical units designed and constructed for such vehicles.

It also applies to the individual approval of such vehicles.

This Directive also applies to parts and equipment intended for vehicles covered by this Directive.

- 2. This Directive does not apply to the type-approval or individual approval of the following vehicles:
- (a) agricultural or forestry tractors, as defined in Directive 2003/37/EC of the European Parliament and of the Council of 26 May 2003 on type-approval of agricultural or forestry tractors, their trailers and interchangeable towed machinery, together with their systems, components and separate technical units (1) and trailers designed and constructed specifically to be towed by them;
- (b) quadricycles as defined in Directive 2002/24/EC of the European Parliament and of the Council of 18 March 2002 relating to the type-approval of two or three-wheel motor vehicles (2);
- (c) tracked vehicles.
- 3. Type-approval or individual approval under this Directive is optional for the following vehicles:
- (a) vehicles designed and constructed for use principally on construction sites or in quarries, port or airport facilities;
- (b) vehicles designed and constructed for use by the armed services, civil defence, fire services and forces responsible for maintaining public order; and
- (c) mobile machinery,

to the extent that these vehicles fulfil the requirements of this Directive. Such optional approvals shall be without prejudice to the application of Directive 2006/42/EC of the European Parliament and of the Council of 17 May 2006 on machinery (3).

- 4. An individual approval under this Directive is optional for the following vehicles:
- (a) vehicles intended exclusively for racing on roads;
- (b) prototypes of vehicles used on the road under the responsibility of a manufacturer to perform a specific test programme provided they have been specifically designed and constructed for this purpose.

Article 3

Definitions

For the purposes of this Directive and of the regulatory acts listed in Annex IV, save as otherwise provided therein:

- 'regulatory act' means a separate directive or regulation or a UNECE Regulation annexed to the Revised 1958 Agreement;
- 'separate directive or regulation' means a directive or regulation listed in Part I of Annex IV. This term includes also their implementing acts;
- 3. 'type-approval' means the procedure whereby a Member State certifies that a type of vehicle, system, component or separate technical unit satisfies the relevant administrative provisions and technical requirements;
- 4. 'national type-approval' means a type-approval procedure laid down by the national law of a Member State, the validity of such approval being restricted to the territory of that Member State;

⁽¹) OJ L 171, 9.7.2003, p. 1. Directive as last amended by Council Directive 2006/96/EC (OJ L 363, 20.12.2006, p. 81).

⁽²⁾ OJ L 124, 9.5.2002, p. 1. Directive as last amended by Council Directive 2006/96/EC.

⁽³⁾ OJ L 157, 9.6.2006, p. 24.

- 5. 'EC type-approval' means the procedure whereby a Member State certifies that a type of vehicle, system, component or separate technical unit satisfies the relevant administrative provisions and technical requirements of this Directive and of the regulatory acts listed in Annex IV or XI:
- 'individual approval' means the procedure whereby a Member State certifies that a particular vehicle, whether unique or not, satisfies the relevant administrative provisions and technical requirements;
- 'multi-stage type-approval' means the procedure whereby one or more Member States certify that, depending on the state of completion, an incomplete or completed type of vehicle satisfies the relevant administrative provisions and technical requirements of this Directive;
- 8. 'step-by-step type-approval' means a vehicle approval procedure consisting in the step-by-step collection of the whole set of EC type-approval certificates for the systems, components and separate technical units relating to the vehicle, and which leads, at the final stage, to the approval of the whole vehicle;
- 9. 'single-step type-approval' means a procedure consisting in the approval of a vehicle as a whole by means of a single operation;
- 10. 'mixed type-approval' means a step-by-step type-approval procedure for which one or more system approvals are achieved during the final stage of the approval of the whole vehicle, without it being necessary to issue the EC type-approval certificates for those systems;
- 11. 'motor vehicle' means any power-driven vehicle which is moved by its own means, having at least four wheels, being complete, completed or incomplete, with a maximum design speed exceeding 25 km/h;
- 12. 'trailer' means any non-self-propelled vehicle on wheels which is designed and constructed to be towed by a motor vehicle;
- 13. 'vehicle' means any motor vehicle or its trailer as defined in points (11) and (12);
- 14. 'hybrid motor vehicle' means a vehicle with at least two different energy converters and two different energy storage systems (onvehicle) for the purpose of vehicle propulsion;
- 15. 'hybrid electric vehicle' means a hybrid vehicle that, for the purpose of mechanical propulsion, draws energy from both of the following on-vehicle sources of stored energy/power:
 - a consumable fuel,
 - an electrical energy/power storage device (e.g. battery, capacitor, flywheel/generator, etc.);
- 16. 'mobile machinery' means any self-propelled vehicle which is designed and constructed specifically to perform work which, because of its construction characteristics, is not suitable for carrying passengers or for transporting goods. Machinery mounted on a motor vehicle chassis shall not be considered as mobile machinery;
- 17. 'type of vehicle' means vehicles of a particular category which do not differ in at least the essential respects specified in Section B of Annex II. A type of vehicle may contain variants and versions as defined in Section B of Annex II;
- 18. 'base vehicle' means any vehicle which is used at the initial stage of a multi-stage type-approval process;

- 19. 'incomplete vehicle' means any vehicle which must undergo at least one further stage of completion in order to meet the relevant technical requirements of this Directive;
- 20. 'completed vehicle' means a vehicle, resulting from the process of multi-stage type-approval, which meets the relevant technical requirements of this Directive;
- 'complete vehicle' means any vehicle which need not be completed in order to meet the relevant technical requirements of this Directive;
- 22. 'end-of-series vehicle' means any vehicle that is part of a stock which cannot be registered or sold or entered into service owing to the entry into force of new technical requirements against which it has not been approved;
- 23. 'system' means an assembly of devices combined to perform one or more specific functions in a vehicle and which is subject to the requirements of any of the regulatory acts;
- 24. 'component' means a device subject to the requirements of a regulatory act and intended to be part of a vehicle, which may be type-approved independently of a vehicle where the regulatory act makes express provisions for so doing;
- 25. 'separate technical unit' means a device subject to the requirements of a regulatory act and intended to be part of a vehicle, which may be type-approved separately, but only in relation to one or more specified types of vehicle where the regulatory act makes express provisions for so doing;
- 26. 'original parts or equipment' means parts or equipment which are manufactured according to the specifications and production standards provided by the vehicle manufacturer for the production of parts or equipment for the assembly of the vehicle in question. This includes parts or equipment which are manufactured on the same production line as these parts or equipment. It is presumed unless the contrary is proven, that parts constitute original parts if the part manufacturer certifies that the parts match the quality of the components used for the assembly of the vehicle in question and have been manufactured according to the specifications and production standards of the vehicle manufacturer;
- 27. 'manufacturer' means the person or body who is responsible to the approval authority for all aspects of the type-approval or authorisation process and for ensuring conformity of production. It is not essential that the person or body be directly involved in all stages of the construction of the vehicle, system, component or separate technical unit which is the subject of the approval process;
- 28. 'manufacturer's representative' means any natural or legal person established in the Community who is duly appointed by the manufacturer to represent him before the approval authority and to act on his behalf in matters covered by this Directive, and where reference is made to the term 'manufacturer', it is to be understood as indicating either the manufacturer or his representative;
- 29. 'approval authority' means the authority of a Member State with competence for all aspects of the approval of a type of vehicle, system, component or separate technical unit or of the individual approval of a vehicle; for the authorisation process, for issuing and, if appropriate, withdrawing approval certificates; for acting as the contact point for the approval authorities of other Member States; for designating the technical services and for ensuring that the manufacturer meets his obligations regarding the conformity of production;
- 30. 'competent authority' in Article 42 means either the approval authority or a designated authority, or an accreditation body acting on their behalf;

- 31. 'technical service' means an organisation or body designated by the approval authority of a Member State as a testing laboratory to carry out tests, or as a conformity assessment body to carry out the initial assessment and other tests or inspections, on behalf of the approval authority, it being possible for the approval authority itself to carry out those functions;
- 32. 'virtual testing method' means computer simulations including calculations which demonstrate whether a vehicle, a system, a component or a separate technical unit fulfils the technical requirements of a regulatory act. For testing purposes, a virtual method does not require the use of a physical vehicle, system, component or separate technical unit;
- 33. 'type-approval certificate' means the document whereby the approval authority officially certifies that a type of vehicle, system, component or separate technical unit is approved;
- 34. 'EC type-approval certificate' means the certificate set out in Annex VI or in the corresponding annex to a separate directive or regulation, the communication form set out in the relevant Annex to one of the UNECE Regulations listed in Part I or Part II of Annex IV to this Directive, being deemed to be equivalent thereto;
- 35. 'individual approval certificate' means the document whereby the approval authority officially certifies that a particular vehicle is approved;
- 36. 'certificate of conformity' means the document set out in Annex IX, issued by the manufacturer and certifying that a vehicle belonging to the series of the type approved in accordance with this Directive complied with all regulatory acts at the time of its production;
- 37. 'information document' means the document set out in Annex I or Annex III, or in the corresponding Annex to a separate directive, or regulation, that prescribes the information to be supplied by an applicant, it being permissible to supply the information document in the form of an electronic file;
- 38. 'information folder' means the complete folder, including the information document, file, data, drawings, photographs, and so on, supplied by the applicant, it being permissible to supply the information folder in the form of an electronic file;
- 39. 'information package' means the information folder accompanied by the test reports and all other documents added by the technical service or by the approval authority to the information folder in the course of carrying out their functions, it being permissible to supply the information package in the form of an electronic file;
- 40. 'index to the information package' means the document listing the contents of the information package, suitably numbered or otherwise marked so as to identify clearly all the pages, the format of that document being such as to present a record of the successive steps in the management of the EC type-approval, in particular the dates of the revisions and updating.

CHAPTER II

GENERAL OBLIGATIONS

Article 4

Obligations of Member States

1. Member States shall ensure that manufacturers applying for approval comply with their obligations under this Directive.

- 2. Member States shall approve only such vehicles, systems, components or separate technical units as satisfy the requirements of this Directive.
- 3. Member States shall register or permit the sale or entry into service only of such vehicles, components and separate technical units as satisfy the requirements of this Directive.

They shall not prohibit, restrict or impede the registration, sale, entry into service or circulation on the road of vehicles, components or separate technical units, on grounds related to aspects of their construction and functioning covered by this Directive, if they satisfy the requirements of the latter.

4. Member States shall establish or appoint the authorities competent in matters concerning approval, and notify to the Commission such establishment or appointment in accordance with Article 43.

The notification act of the approval authorities shall include the name, the address, including electronic address, and their area of responsibility.

Article 5

Obligations of manufacturers

- 1. The manufacturer is responsible to the approval authority for all aspects of the approval process and for ensuring conformity of production, whether or not the manufacturer is directly involved in all stages of the construction of a vehicle, system, component or separate technical unit.
- 2. In the case of multi-stage type-approval, each manufacturer is responsible for the approval and conformity of production of the systems, components or separate technical units added at the stage of vehicle completion handled by him.

The manufacturer who modifies components or systems already approved at earlier stages shall be responsible for the approval and conformity of production of those components and systems.

3. For the purposes of this Directive, a manufacturer established outside the Community shall appoint a representative established in the Community to represent him before the approval authority.

CHAPTER III

EC TYPE-APPROVAL PROCEDURES

Article 6

Procedures to be followed for the EC type-approval of vehicles

- 1. The manufacturer may choose one of the following procedures:
- (a) step-by-step type-approval;
- (b) single-step type-approval;
- (c) mixed type-approval.
- 2. An application for step-by-step type-approval shall consist of the information folder containing the information required under Annex III and shall be accompanied by the complete set of type-approval certificates required pursuant to each of the applicable regulatory acts listed in Annex IV or Annex XI. In the case of the type-approval of a system or separate technical unit, pursuant to the applicable regulatory acts, the approval authority shall have access to the related information package until such time as the approval is either issued or refused.

- 3. An application for single-step type-approval shall consist of the information folder containing the relevant information required under Annex I, in relation to the regulatory acts specified in Annex IV or Annex XI and, where applicable, in Part II of Annex III.
- 4. In the case of a mixed type-approval procedure, the approval authority may exempt a manufacturer from the obligation to produce one or more EC system type-approval certificates, provided that the information folder is supplemented by the particulars, specified in Annex I, required for the approval of those systems during the vehicle approval phase, in which case each of the EC type-approval certificates thus waived shall be replaced by a test report.
- 5. Without prejudice to paragraphs 2, 3 and 4, the following information shall be supplied for the purposes of multi-stage type-approval:
- (a) at the first stage, those parts of the information folder and the EC type-approval certificates required for a complete vehicle which are relevant to the state of completion of the base vehicle;
- (b) at the second and subsequent stages, those parts of the information folder and the EC type-approval certificates which are relevant to the current stage of construction, together with a copy of the EC type-approval certificate for the vehicle issued at the preceding stage of construction; in addition, the manufacturer shall supply full details of any changes or additions that he has made to the vehicle.
 - The information specified in points (a) and (b) may be supplied in accordance with the mixed type-approval procedure set out in paragraph 4.
- 6. The manufacturer shall submit the application to the approval authority. Only one application may be submitted in respect of a particular type of vehicle and it may be submitted in only one Member State.

A separate application shall be submitted for each type to be approved.

- 7. The approval authority may, by reasoned request, call upon the manufacturer to supply any additional information needed to enable a decision to be taken on what tests are required or to facilitate the execution of those tests.
- 8. The manufacturer shall make available to the approval authority as many vehicles as are necessary to enable the type-approval procedure to be conducted satisfactorily.

Article 7

Procedure to be followed for the EC type-approval of systems, components or separate technical units

- 1. The manufacturer shall submit the application to the approval authority. Only one application may be submitted in respect of a particular type of system, component or separate technical unit and it may be submitted in only one Member State. A separate application shall be submitted for each type to be approved.
- 2. The application shall be accompanied by the information folder, the content of which is specified in the separate directives or regulations.
- 3. The approval authority may, by reasoned request, call upon the manufacturer to supply any additional information needed to enable a decision to be taken on what tests are required or to facilitate the execution of those tests.
- 4. The manufacturer shall make available to the approval authority as many vehicles, components or separate technical units as are required under the relevant separate directives or regulations for the performance of the required tests.

CHAPTER IV

CONDUCT OF EC TYPE-APPROVAL PROCEDURES

Article 8

General provisions

- 1. Member States may not grant any EC type-approval without first ensuring that the procedures referred to in Article 12 have been duly and satisfactorily implemented.
- 2. Member States shall grant EC type-approvals in accordance with Articles 9 and 10.
- 3. If a Member State finds that a type of vehicle, system, component or separate technical unit, albeit in conformity with the required provisions, presents a serious risk to road safety or seriously harms the environment or seriously harms public health, it may refuse to grant EC type-approval. In this case, it shall immediately send the other Member States and the Commission a detailed file explaining the reasons for its decision and setting out the evidence for its findings.
- 4. EC type-approval certificates shall be numbered in accordance with the method set out in Annex VII.
- 5. The approval authority shall, within 20 working days, send to the approval authorities of the other Member States a copy of the EC vehicle type-approval certificate, together with the attachments, for each type of vehicle which it has approved. The hard copy may be replaced by an electronic file.
- 6. The approval authority shall inform without delay the approval authorities of the other Member States of its refusal or withdrawal of any vehicle approval, together with the reasons for its decision.
- 7. The approval authority shall send at three-monthly intervals to the approval authorities of the other Member States a list of the system, component or separate technical unit EC type-approvals it has granted, amended, refused to grant or withdrawn during the preceding period. That list shall contain the particulars specified in Annex XIV.
- 8. If so requested by another Member State, the Member State which has granted an EC type-approval shall, within 20 working days of receiving that request, send a copy of the EC type-approval certificate in question, together with the attachments. The hard copy may be replaced by an electronic file.

Article 9

Specific provisions concerning vehicles

- 1. Member States shall grant an EC approval in respect of:
- (a) a type of vehicle which conforms to the particulars in the information folder and which meets the technical requirements specified by the relevant regulatory acts listed in Annex IV;
- (b) a type of special-purpose vehicle which conforms to the particulars in the information folder and which meets the technical requirements specified by the relevant regulatory acts listed in Annex XI.

The procedures set out in Annex V shall apply.

2. Member States shall grant a multi-stage type-approval in respect of a type of incomplete or completed vehicle which conforms to the particulars in the information folder and which meets the technical requirements specified by the relevant regulatory acts listed in Annex IV or Annex XI, having regard to the state of completion of the vehicle.

The multi-stage type-approval shall apply also to complete vehicles converted or modified by another manufacturer.

The procedures set out in Annex XVII shall apply.

- 3. In respect of each type of vehicle, the approval authority shall:
- (a) complete all the relevant sections of the EC type-approval certificate, including the test results sheet appended thereto, in accordance with the model set out in Annex VIII;
- (b) compile or verify the index to the information package;
- (c) issue the completed certificate, together with its attachments, to the applicant without unjustified delay.
- 4. In the case of an EC type-approval in relation to which, in accordance with Articles 20 or 22 or Annex XI, restrictions have been imposed as to its validity, or certain provisions of the regulatory acts have been waived, the EC type-approval certificate shall specify those restrictions or waivers.
- 5. Where particulars in the information folder specify provisions for special purpose vehicles as indicated in Annex XI, the EC type-approval certificate shall specify those provisions.
- 6. Where the manufacturer chooses the mixed type-approval procedure, the approval authority shall complete, in Part III of the information document, the model for which is set out in Annex III, the references for the test reports, established by regulatory acts, for which no EC type-approval certificate is available.
- 7. Where the manufacturer chooses the single-step type-approval procedure, the approval authority shall establish the list of applicable regulatory acts, the template of which is shown in the Appendix to Annex VI, and append that list to the EC type-approval certificate.

Article 10

Specific provisions concerning systems, components or separate technical units

- 1. Member States shall grant an EC type-approval in respect of a system which conforms to the particulars in the information folder and which meets the technical requirements laid down in the relevant separate directive or regulation, as prescribed in Annex IV or Annex XI.
- 2. Member States shall grant a component or separate technical unit EC type-approval in respect of a component or separate technical unit which conforms to the particulars in the information folder and which meets the technical requirements laid down in the relevant separate directive or regulation, as prescribed in Annex IV.
- 3. Where components or separate technical units, whether or not intended for repair, servicing or maintenance, are also covered by a system type-approval with respect to a vehicle, no additional component or separate technical unit approval shall be required unless provided for under the relevant regulatory act.
- 4. Where a component or separate technical unit fulfils its function or offers a specific feature only in conjunction with other parts of the vehicle, thereby making it possible to verify compliance with the requirements only when the component or separate technical unit is operating in conjunction with those other vehicle parts, the scope of the EC type-approval of the component or the separate technical unit shall be restricted accordingly. In such cases, the EC type-approval certificate shall specify any restriction on its use and shall indicate the special conditions for its mounting. When such a component or separate technical unit is fitted by the vehicle manufacturer, compliance with any applicable restrictions on use or conditions for mounting shall be verified at the time when the vehicle is approved.

Article 11

Tests required for EC type-approval

 Compliance with the technical prescriptions laid down in this Directive and in the regulatory acts listed in Annex IV shall be demonstrated by means of appropriate tests performed by designated technical services.

The test procedures, the specific equipment and tools necessary to perform those tests shall be described in each of the regulatory acts.

2. The required tests shall be performed on vehicles, components and separate technical units which are representative of the type to be approved.

However, the manufacturer may select, in agreement with the approval authority, a vehicle, a system, a component or a separate technical unit which, while not representative of the type to be approved, combines a number of the most unfavourable features with regard to the required level of performance. Virtual testing methods may be used to aid decision-making during the selection process.

- 3. As alternatives to the test procedures referred to in paragraph 1 and with the agreement of the approval authority, virtual testing methods may be used at the request of the manufacturer with respect to the regulatory acts listed in Annex XVI.
- 4. The general conditions which virtual testing methods must fulfil are set out in Appendix 1 to Annex XVI.

For each of the regulatory acts listed in Annex XVI, the specific testing conditions and the administrative provisions related thereto shall be laid down in Appendix 2 to that Annex.

5. The Commission shall establish the list of the regulatory acts for which virtual testing methods are permitted, the specific conditions and the administrative provisions related thereto. These measures, designed to amend non-essential elements of this Directive, inter alia by supplementing it, shall be established and updated in accordance with the regulatory procedure with scrutiny referred to in Article 40(2).

Article 12

Conformity of production arrangements

- 1. The Member State which grants an EC type-approval shall take the necessary measures in accordance with Annex X to verify, if need be in cooperation with the approval authorities of the other Member States, that adequate arrangements have been made to ensure that production vehicles, systems, components or separate technical units, as the case may be, conform to the approved type.
- 2. The Member State which has granted an EC type-approval shall take the necessary measures in accordance with Annex X in relation to that approval to verify, if need be in cooperation with the approval authorities of the other Member States, that the arrangements referred to in paragraph 1 continue to be adequate and that production vehicles, systems, components or separate technical units, as the case may be, continue to conform to the approved type.

Verification to ensure that products conform to the approved type shall be limited to the procedures set out in Annex X and in those regulatory acts that contain specific requirements. To that end, the approval authority of the Member State which has granted the EC type-approval may carry out any of the checks or tests prescribed in any of the regulatory acts listed in Annex IV or Annex XI on samples taken in the premises of the manufacturer, including production facilities.

3. When a Member State which has granted an EC type-approval establishes that the arrangements referred to in paragraph 1 are not

being applied, deviate significantly from the arrangements and control plans agreed, or have ceased to be applied, although production is not discontinued, that Member State shall take the necessary measures, including the withdrawal of the type-approval, to ensure that the conformity of production procedure is followed correctly.

CHAPTER V

AMENDMENTS TO EC TYPE-APPROVALS

Article 13

General provisions

- 1. The manufacturer shall inform without delay the Member State that granted the EC type-approval of any change in the particulars recorded in the information package. That Member State shall decide, in accordance with the rules laid down in this Chapter, which procedure is to be followed. Where necessary, the Member State may decide, in consultation with the manufacturer, that a new EC type-approval is to be granted.
- 2. An application for the amendment of an EC type-approval shall be submitted exclusively to the Member State that granted the original EC type-approval.
- 3. If the Member State finds that, for the purposes of making an amendment, fresh inspections or fresh tests are necessary, it shall inform the manufacturer accordingly. The procedures referred to in Articles 14 and 15 shall apply only after the requisite fresh inspections or fresh tests have been successfully carried out.

Article 14

Specific provisions concerning vehicles

1. If particulars recorded in the information package have changed, the amendment shall be designated a 'revision'.

In such cases, the approval authority shall issue the revised page of the information package as necessary, marking each revised pages to show clearly the nature of the change and the date of re-issue. A consolidated, updated version of the information package, accompanied by a detailed description of the changes, shall be deemed to meet this requirement.

- 2. The revision shall be designated an 'extension' if, in addition to the provisions of paragraph 1:
- (a) further inspections or fresh tests are required;
- (b) any information on the EC type-approval certificate, with the exception of its attachments, has changed;
- (c) new requirements under any of the regulatory acts applicable to the approved vehicle type enter into force.

In such cases, the approval authority shall issue a revised EC typeapproval certificate denoted by an extension number, incremented in accordance with the number of successive extensions already granted.

The approval certificate shall show clearly the reason for the extension and the date of re-issue.

3. Whenever amended pages or a consolidated, updated version are issued, the index to the information package attached to the approval certificate shall be amended accordingly to show the date of the most recent extension or revision, or the date of the most recent consolidation of the updated version.

4. No amendment to the approval of a type of vehicle shall be required if the new requirements referred to in paragraph 2(c) are, from a technical point of view, irrelevant to that type of vehicle or concern categories of vehicle other than the category to which it belongs.

Article 15

Specific provisions concerning systems, components or separate technical units

1. If particulars recorded in the information package have changed, the amendment shall be designated a 'revision'.

In such cases, the approval authority shall issue the revised pages of the information package as necessary, marking each revised page to show clearly the nature of the change and the date of re-issue. A consolidated, updated version of the information package, accompanied by a detailed description of the changes, shall be deemed to meet this requirement.

- 2. The revision shall be designated an 'extension' if, in addition to the provisions of paragraph 1:
- (a) further inspections or fresh tests are required;
- (b) any information on the EC type-approval certificate, with the exception of its attachments, has changed;
- (c) new requirements under any of the regulatory acts applicable to the approved system, component or separate technical unit enter into force.

In such cases, the approval authority shall issue a revised EC type-approval certificate denoted by an extension number, incremented in accordance with the number of successive extensions already granted. In cases where the amendment is necessitated by the application of paragraph 2(c), the third section of the approval number shall be updated.

The approval certificate shall show clearly the reason for the extension and the date of re-issue.

3. Whenever amended pages or a consolidated, updated version are issued, the index to the information package attached to the approval certificate shall be amended accordingly to show the date of the most recent extension or revision, or the date of the most recent consolidation of the updated version.

Article 16

Issue and notification of amendments

- 1. In the case of an extension, the approval authority shall update all relevant sections of the EC type-approval certificate, the attachments thereto, and the index to the information package. The updated certificate and its attachments shall be issued to the applicant without unjustified delay.
- 2. In the case of a revision, the revised documents or the consolidated, updated version, as appropriate, including the revised index to the information package, shall be issued by the approval authority to the applicant without unjustified delay.
- 3. The approval authority shall notify any amendment made to EC type-approvals to the approval authorities of the other Member States in accordance with the procedures referred to in Article 8.

CHAPTER VI

VALIDITY OF AN EC TYPE-APPROVAL OF VEHICLES

Article 17

Termination of validity

- 1. An EC type-approval of a vehicle shall cease to be valid in any of the following cases:
- (a) new requirements in any regulatory act applicable to the approved vehicle become mandatory for the registration, sale or entry into service of new vehicles, and it is not possible to update the approval accordingly;
- (b) production of the approved vehicle is definitively discontinued voluntarily;
- (c) the validity of the approval expires by virtue of a special restriction.
- 2. Where only one variant within a type or one version within a variant becomes invalid, the EC type-approval of the vehicle in question shall lose validity only in so far as the particular variant or version is concerned.
- 3. When production of a particular type of vehicle is definitively discontinued, the manufacturer shall notify the approval authority that granted the EC type-approval for that vehicle. Upon receiving such notification, that authority shall inform the approval authorities of the other Member States accordingly within 20 working days.

Article 27 shall apply only to discontinuation in the circumstances referred to in paragraph 1(a) of this Article.

4. Without prejudice to paragraph 3, in cases where an EC type-approval of a vehicle is due to become invalid, the manufacturer shall notify the approval authority that granted the EC type-approval.

The approval authority shall without unjustified delay communicate all relevant information to the approval authorities of the other Member States so as to enable the application, where appropriate, of Article 27. That communication shall specify, in particular, the date of production and the vehicle identification number of the last vehicle produced.

CHAPTER VII

CERTIFICATE OF CONFORMITY AND MARKINGS

Article 18

Certificate of conformity

1. The manufacturer, in his capacity as the holder of an EC type-approval of a vehicle, shall deliver a certificate of conformity to accompany each vehicle, whether complete, incomplete or completed, that is manufactured in conformity with the approved vehicle type.

In the case of an incomplete or completed vehicle, the manufacturer shall complete only those items on side 2 of the certificate of conformity which have been added or changed at the current stage of approval and, if applicable, shall attach to the certificate all certificates of conformity delivered at the previous stage.

2. The certificate of conformity shall be drawn up in one of the official languages of the Community. Any Member State may request the certificate of conformity to be translated into its own language or languages.

- 3. The certificate of conformity shall be designed to prevent forgery. To that end, the paper used shall be protected either by coloured graphics or by a watermark in the form of the manufacturer's identification mark.
- 4. The certificate of conformity shall be completed in its entirety and shall not contain restrictions as regards the use of the vehicle other than those provided for in a regulatory act.
- 5. The certificate of conformity as set out in Part I of Annex IX for vehicles approved in accordance with the provisions of Article 20(2) shall display in the title thereof the phrase 'For complete/completed vehicles, type-approved in application of Article 20 (provisional approval).'.
- 6. The certificate of conformity, as set out in Part I of Annex IX for vehicles type-approved in accordance with Article 22 shall display in the title thereof the phrase 'For complete/completed vehicles type-approved in small series', and in close proximity thereto the year of production followed by a sequential number, between 1 and the limit indicated in the table set out in Annex XII, denoting, in respect of each year of production, the position of that vehicle within the production allocated for that year.
- 7. Without prejudice to the provisions of paragraph 1, the manufacturer may transmit data or information contained in the certificate of conformity by electronic mean to the registration authority of the Member State.
- 8. A duplicate of the certificate of conformity may be issued only by the manufacturer. The word 'duplicate' must be clearly visible on the face of any duplicate certificate.

Article 19

EC type-approval mark

- 1. The manufacturer of a component or separate technical unit, whether or not it is part of a system, shall affix to each component or unit manufactured in conformity with the approved type the EC type-approval mark, required by the relevant separate directive or regulation.
- 2. Where no EC type-approval mark is required, the manufacturer shall affix at least his trade name or trade mark, and the type number and/or an identification number.
- 3. The EC type-approval mark shall be in accordance with the Appendix to Annex VII.

CHAPTER VIII

NEW TECHNOLOGIES OR CONCEPTS INCOMPATIBLE WITH SEPARATE DIRECTIVES

Article 20

Exemptions for new technologies or new concepts

- 1. Member States may, on application by the manufacturer, grant an EC type-approval in respect of a type of system, component or separate technical unit that incorporates technologies or concepts which are incompatible with one or more regulatory acts listed in Part I of Annex IV, subject to authorisation being granted by the Commission in accordance with the procedure referred to in Article 40(3).
- 2. Pending the decision as to whether or not authorisation is granted, the Member State may grant a provisional approval, valid only in its territory, in respect of a type of vehicle covered by the exemption

sought, provided that it informs the Commission and the other Member States thereof without delay by means of a file containing the following elements:

- (a) the reasons why the technologies or concepts in question make the system, component or separate technical unit incompatible with the requirements;
- (b) a description of the safety and environmental considerations concerned and the measures taken;
- (c) a description of the tests, including their results, demonstrating that, by comparison with the requirements from which exemption is sought, at least an equivalent level of safety and environmental protection is ensured.
- 3. Other Member States may decide to accept the provisional approval referred to in paragraph 2 on their territory.
- 4. The Commission shall decide, in accordance with the procedure referred to in Article 40(3), whether or not to allow the Member State to grant an EC type-approval in respect of that type of vehicle.

Where appropriate, the decision shall also specify whether its validity is subject to any restrictions, such as time-limits. In all cases, the validity of the approval shall not be less than 36 months.

If the Commission decides to refuse authorisation, the Member State shall immediately give notice to the holder of the provisional type-approval referred to in paragraph 2 of this Article that the provisional approval will be revoked six months after the date of the Commission's decision. However, vehicles manufactured in conformity with the provisional approval before it was revoked shall be permitted to be registered, sold or enter service in any Member State that accepted the provisional approval.

5. This Article does not apply where a system, component or separate technical unit complies with a UNECE Regulation to which the Community has acceded.

Article 21

Action required

1. Where the Commission finds that there are sound grounds for granting an exemption pursuant to Article 20, it shall immediately take the necessary steps to adapt the separate directives or regulations concerned to technological developments. These measures, designed to amend non-essential elements of the separate directives or regulations listed in Part I of Annex IV shall be adopted in accordance with the regulatory procedure with scrutiny referred to in Article 40(2).

Where the exemption pursuant to Article 20 relates to a UNECE Regulation, the Commission shall propose an amendment to the relevant UNECE Regulation in accordance with the procedure applicable under the Revised 1958 Agreement.

2. As soon as the relevant regulatory acts have been amended, any restriction attaching to the exemption shall be lifted immediately.

If the necessary steps to adapt the regulatory acts have not been taken, the validity of an exemption may be extended, at the request of the Member State which granted the approval, by another decision adopted in accordance with the procedure referred to in Article 40(3).

CHAPTER IX

VEHICLES PRODUCED IN SMALL SERIES

Article 22

EC type-approval of small series

- 1. At the request of the manufacturer and within the quantitative limits set out in Section 1 of Part A of Annex XII, Member States shall grant, in accordance with the procedure referred to in Article 6 (4), an EC type-approval in respect of a type of vehicle which satisfies at least the requirements listed in the Appendix to Part I of Annex IV.
- 2. Paragraph 1 shall not apply to special purpose vehicles.
- 3. EC type-approval certificates shall be numbered in accordance with Annex VII.

Article 23

National type-approval of small series

- 1. In the case of vehicles produced within the quantitative limits specified in Section 2 of Part A of Annex XII, Member States may waive one or more of the provisions of one or more of the regulatory acts listed in Annex IV or Annex XI, provided that they lay down relevant alternative requirements.
- 'Alternative requirements' means administrative provisions and technical requirements which aim to ensure a level of road safety and environmental protection which is equivalent to the greatest extent practicable to the level provided for by the provisions of Annex IV or Annex XI, as appropriate.
- 2. Member States may, in the case of the vehicles referred to in paragraph 1, waive one or more of the provisions of this Directive.
- 3. The provisions referred to in paragraphs 1 and 2 shall only be waived where a Member State has reasonable grounds for so doing.
- 4. For the purpose of type-approval of vehicles under this Article, Member States shall accept systems, components or separate technical units which are type-approved in accordance with the regulatory acts listed in Annex IV.
- 5. The type-approval certificate shall specify the nature of the waivers granted pursuant to paragraphs 1 and 2.

The type-approval certificate, the model for which is set out in Annex VI, shall not bear the heading 'EC vehicle type-approval certificate'. However, type-approval certificates shall be numbered in accordance with Annex VII.

6. The validity of the type-approval shall be restricted to the territory of the Member State that granted the approval. However, if the manufacturer so requests, the approval authority shall send by registered mail or by electronic mail a copy of the type-approval certificate and its attachments to the approval authorities of the Member States designated by the manufacturer.

Within 60 days of receipt, such a Member State shall decide whether or not it accepts the type-approval. It shall formally communicate that decision to the approval authority referred to in the first subparagraph.

- A Member State shall not refuse the type-approval unless it has reasonable grounds to believe that the technical provisions according to which the vehicle was approved are not equivalent to its own.
- 7. On request of an applicant who wishes to sell, register or put into service a vehicle in another Member State, the Member State that

granted the approval shall provide the applicant with a copy of the typeapproval certificate including the information package.

A Member State shall permit the sale, registration or entry into service of this vehicle unless it has reasonable grounds to believe that the technical provisions according to which the vehicle was approved are not equivalent to its own.

CHAPTER X

INDIVIDUAL APPROVALS

Article 24

Individual approvals

1. Member States may exempt a particular vehicle, whether unique or not, from compliance with one or more of the provisions of this Directive or with one or more of the regulatory acts listed in Annex IV or Annex XI, provided that they impose alternative requirements.

The provisions referred to in subparagraph 1 shall only be waived where a Member State has reasonable grounds for so doing.

- 'Alternative requirements' means administrative provisions and technical requirements which aim to ensure a level of road safety and environmental protection, which is equivalent to the greatest extent practicable to the level provided for by the provisions of Annex IV or Annex XI, as appropriate.
- 2. Member States shall not carry out destructive tests. They shall use any relevant information provided by the applicant establishing compliance with the alternative requirements.
- 3. Member States shall accept any system, component or separate technical unit EC type-approval instead of the alternative requirements.
- 4. An application for individual approval shall be submitted by the manufacturer or by the owner of the vehicle or by a person acting on their behalf, provided the latter is established in the Community.
- 5. A Member State shall grant an individual approval if the vehicle conforms to the description appended to the application and satisfies the applicable technical requirements and shall without unjustified delay issue an individual approval certificate.

The format of the individual approval certificate shall be based on the template of the EC type-approval certificate set out in Annex VI and shall contain at least the information necessary to complete the application for registration provided for in Council Directive 1999/37/EC of 29 April 1999 on the registration documents for vehicles (1). Individual approval certificates shall not bear the heading 'EC vehicle approval'.

An individual approval certificate shall bear the vehicle identification number of the vehicle concerned.

6. The validity of an individual approval shall be restricted to the territory of the Member State that granted the approval.

Where an applicant wishes to sell, register or put into service in another Member State a vehicle which has been granted an individual approval, the Member State that granted the approval shall, on request, provide the applicant with a statement of the technical provisions against which the vehicle was approved.

With regard to a vehicle which has been granted an individual approval by a Member State in accordance with the provisions of this Article,

OJ L 138, 1.6.1999, p. 57. Directive as last amended by Directive 2006/103/EC (OJ L 363, 20.12.2006, p. 344).

another Member State shall permit that vehicle to be sold, registered or to enter into service unless it has reasonable grounds to believe that the technical provisions against which the vehicle was approved are not equivalent to its own.

7. At the request of the manufacturer or of the owner of the vehicle, Member States shall grant an individual approval to a vehicle which complies with the provisions of this Directive and with the regulatory acts listed in Annex IV or Annex XI, as appropriate.

In such a case, Member States shall accept the individual approval and shall permit the sale, registration and entry into service of the vehicle.

8. The provisions of this Article may apply to vehicles which have been type-approved in accordance with this Directive and which have been modified before their first registration or entry into service.

Article 25

Specific provisions

- 1. The procedure set out in Article 24 may apply to a particular vehicle during the successive stages of its completion in accordance with a multi-stage type-approval procedure.
- 2. The procedure set out in Article 24 may not replace an intermediate stage within the normal sequence of a multi-stage type-approval procedure and may not apply for the purposes of obtaining the first-stage approval of a vehicle.

CHAPTER XI

REGISTRATION, SALE AND ENTRY INTO SERVICE

Article 26

Registration, sale and entry into service of vehicles

1. Without prejudice to the provisions of Articles 29 and 30, Member States shall register, and permit the sale or entry into service of, vehicles only if they are accompanied by a valid certificate of conformity issued in accordance with Article 18.

In the case of incomplete vehicles, Member States shall permit the sale of such vehicles but may refuse their permanent registration and entry into service for such time as the vehicles remain incomplete.

- 2. Vehicles exempted from the requirement concerning a certificate of conformity may be registered, sold or put into service only if they satisfy the relevant technical requirements of this Directive.
- 3. As regards small-series vehicles, the number of vehicles registered, sold or entered into service in the course of a single year shall not exceed the number of units shown in Part A of Annex XII.

Article 27

Registration, sale and entry into service of end-of-series vehicles

1. Subject to the limits specified in Section B of Annex XII, and in respect only of a limited period of time, Member States may register and permit the sale or entry into service of vehicles conforming to a type of vehicle whose EC type-approval is no longer valid.

The first subparagraph shall apply only to vehicles within the territory of the Community which were covered by a valid EC type-approval at the time of their production, but which had not been registered or put into service before that EC type-approval lost its validity.

- 2. The option provided for in paragraph 1 shall be available, in the case of complete vehicles, for a period of twelve months from the date on which validity of the EC type-approval expired and, in the case of completed vehicles, for a period of eighteen months from that date.
- 3. A manufacturer who wishes to benefit from the provisions of paragraph 1 shall submit a request to the competent authority of each Member State concerned by the entry into service of the vehicles in question. The request must specify any technical or economic reasons preventing those vehicles from complying with the new technical requirements.

The Member States concerned shall decide, within three months of receiving such a request, whether and in what number to permit the registration of those vehicles within their territory.

- 4. Paragraphs 1, 2 and 3 shall apply mutatis mutandis to vehicles which were covered by a national type-approval but which had not been registered or put into service before that approval ceased to be valid, in application of Article 45, owing to the compulsory enforcement of the EC type-approval procedure.
- 5. Member States shall apply appropriate measures to ensure that the number of vehicles to be registered or put into service in the framework of the procedure set out in this Article is effectively monitored.

Article 28

Sale and entry into service of components and separate technical units

- 1. Member States shall permit the sale or entry into service of components or separate technical units if and only if they comply with the requirements of the relevant regulatory acts and are properly marked in accordance with Article 19.
- 2. Paragraph 1 shall not apply in the case of components or separate technical units which are specifically constructed or designed for new vehicles not covered by this Directive.
- 3. By way of derogation from paragraph 1, Member States may permit the sale and entry into service of components or separate technical units that have been exempted from one or more provisions of a regulatory act in application of Article 20 or are intended for mounting on vehicles covered by approvals granted under Articles 22, 23 or 24 that concern the component or separate technical unit in question.
- 4. By way of derogation from paragraph 1, and unless otherwise provided for in a regulatory act, Member States may permit the sale and entry into service of components or separate technical units that are intended for mounting on vehicles which, at the time of their entry into service, were not required, by this Directive or by Directive 70/156/EEC to be EC type-approved.

CHAPTER XII

SAFEGUARD CLAUSES

Article 29

Vehicles, systems, components or separate technical units in compliance with this Directive

1. If a Member State finds that new vehicles, systems, components or separate technical units, albeit in compliance with the applicable requirements or properly marked, present a serious risk to road safety, or seriously harm the environment or public health, that Member State

may, for a maximum period of six months, refuse to register such vehicles or to permit the sale or entry into service in its territory of such vehicles, components or separate technical units.

In such cases, the Member State concerned shall immediately notify the manufacturer, the other Member States and the Commission accordingly, stating the reasons on which its decision is based and, in particular, whether it is the result of:

- shortcomings in the relevant regulatory acts, or
- incorrect application of the relevant requirements.
- 2. The Commission shall consult the parties concerned as soon as possible and, in particular, the approval authority that granted the type-approval in order to prepare the decision.
- 3. Where the measures referred to in paragraph 1 are attributed to shortcomings in the relevant regulatory acts, the appropriate measures shall be taken as follows:
- where separate directives or regulations listed in Part I of Annex IV are concerned, the Commission shall amend them in accordance with the regulatory procedure with scrutiny referred to in Article 40(2),
- where UNECE Regulations are concerned, the Commission shall propose the necessary draft amendments to the relevant UNECE Regulations in accordance with the procedure applicable under the Revised 1958 Agreement.
- 4. Where the measures referred to in paragraph 1 are attributed to incorrect application of the relevant requirements, the Commission shall take the appropriate measures to ensure compliance with such requirements.

Article 30

Vehicles, systems, components or separate technical units not in conformity with the approved type

- 1. If a Member State which has granted an EC type-approval finds that new vehicles, systems, components or separate technical units accompanied by a certificate of conformity or bearing an approval mark do not conform to the type it has approved, it shall take the necessary measures, including, where necessary, the withdrawal of type-approval, to ensure that production vehicles, systems, components or separate technical units, as the case may be, are brought into conformity with the approved type. The approval authority of that Member State shall advise the approval authorities of the other Member States of the measures taken.
- 2. For the purposes of paragraph 1, deviations from the particulars in the EC type-approval certificate or the information package shall be deemed to constitute failure to conform to the approved type.

A vehicle shall not be deemed to deviate from the approved type where tolerances are permitted by the relevant regulatory acts and those tolerances are respected.

- 3. If a Member State demonstrates that new vehicles, components or separate technical units accompanied by a certificate of conformity or bearing an approval mark do not conform to the approved type, it may ask the Member State which granted the EC type-approval to verify that vehicles, systems, components or separate technical units in production continue to conform to the approved type. On receipt of such a request, the Member State concerned shall take the requisite action as soon as possible and in any case within six months of the date of the request.
- 4. The approval authority shall request the Member State which granted the system, component, separate technical unit or incomplete

vehicle type-approval to take the necessary action to ensure that vehicles in production are brought back into conformity with the approved type in the following cases:

- (a) in relation to an EC vehicle type-approval, where the non-conformity of a vehicle is attributable exclusively to the non-conformity of a system, component or separate technical unit;
- (b) in relation to a multi-stage type-approval, where the non-conformity of a completed vehicle is attributable exclusively to the nonconformity of a system, component or separate technical unit being part of the incomplete vehicle, or of the incomplete vehicle itself.

On receipt of such a request, the Member State concerned shall take the requisite action, if necessary in conjunction with the Member State making the request, as soon as possible and in any case within six months of the date of the request. Where a failure to conform is established, the approval authority of the Member State which granted the system, component or separate technical unit EC type-approval or the approval of the incomplete vehicle shall take the measures set out in paragraph 1.

- 5. The approval authorities shall inform each other within 20 working days of any withdrawal of EC type-approval and of the reasons therefor.
- 6. If the Member State that granted EC type-approval disputes the failure to conform notified to it, the Member States concerned shall endeavour to settle the dispute. The Commission shall be kept informed and, where necessary, shall hold appropriate consultations with a view to reaching a settlement.

Article 31

Sale and entry into service of parts or equipment which are capable of posing a significant risk to the correct functioning of essential systems

- 1. Member States shall permit the sale, the offer for sale or entry into service of parts or equipment which are capable of posing a significant risk to the correct functioning of systems that are essential for the safety of the vehicle or for its environmental performance, only if those parts or equipment have been authorised by an approval authority in accordance with paragraphs 5 to 10.
- 2. Parts or equipment subject to authorisation in accordance with paragraph 1 shall be inserted in the list to be established in Annex XIII. Such a decision shall be preceded by an evaluation resulting in a report and strive for a fair balance between the following elements:
- (a) the existence of a serious risk to the safety or environmental performance of vehicles fitted with the parts or equipment under consideration; and
- (b) the effect on consumers and manufacturers in the after-market of the imposition under this Article of a possible authorisation requirement on the parts or equipment under consideration.
- 3. Paragraph 1 shall not apply to original parts or equipment which are covered by a system type-approval with respect to a vehicle and to parts or equipment which are type-approved in accordance with the provisions of one of the regulatory acts listed in Annex IV, except where those approvals relate to aspects other than those covered in paragraph 1. Paragraph 1 shall not apply to parts or equipment exclusively produced for racing vehicles not intended for use on public roads. If parts or equipment included in Annex XIII have a dual use for racing and on the road, these parts or equipment may not be sold or offered for sale to the general public for use in on-road vehicles unless they comply with the requirements of this Article.

Where appropriate, the Commission shall adopt provisions for identifying the parts or equipment referred to in this paragraph.

- 4. The Commission shall, after consulting stakeholders, establish the procedure and the requirements of the authorisation process referred to in paragraph 1, and adopt the provisions for the subsequent updating of the list established in Annex XIII. Those requirements shall include prescriptions for safety, environmental protection and, where needed, for testing standards. They may be based on the regulatory acts listed in Annex IV, may be developed according to the relevant state of safety, environmental and testing technology, or, if this is an appropriate way of achieving the required safety or environmental objectives, may consist of a comparison of the part or equipment with the environmental or safety performance of the original vehicle, or of any of its parts, as appropriate.
- 5. For the purposes of paragraph 1, the manufacturer of parts or equipment shall submit to the approval authority a test report drafted by a designated technical service which certifies that the parts or equipment for which authorisation is sought comply with the requirements referred to in paragraph 4. The manufacturer may introduce only one application per type per part with only one approval authority.

The application shall include details concerning the manufacturer of the parts or equipment, the type, identification and part numbers of the parts or equipment for which authorisation is sought, as well as the vehicle manufacturer's name, type of vehicle and, if appropriate, years of construction or any other information permitting the identification of the vehicle for which the fitting of such parts or equipment is intended.

When the approval authority is satisfied, taking account of the test report and other evidence, that the parts or equipment in question comply with the requirements referred to in paragraph 4, it shall issue a certificate to the manufacturer without unjustified delay. This certificate shall authorise the parts or equipment to be sold, offered for sale or fitted to vehicles in the Community subject to the second subparagraph of paragraph 9.

6. Each part or piece of equipment authorised in application of this Article shall be appropriately marked.

The Commission shall establish marking and packaging requirements, as well as the model and numbering system of the certificate referred to in paragraph 5.

- 7. The measures referred to in paragraphs 2 to 6 shall be adopted in accordance with the regulatory procedure with scrutiny referred to in Article 40(2) as they are designed to amend non-essential elements of this Directive, inter alia by supplementing it.
- 8. The manufacturer shall inform without delay the approval authority that issued the certificate of any change affecting the conditions under which it was delivered. That approval authority shall decide whether the certificate has to be reviewed or reissued and whether fresh tests are necessary.

The manufacturer shall be responsible for ensuring that the parts and equipment are produced and continue to be produced under the conditions under which the certificate was issued.

9. Before delivering any authorisation, the approval authority shall verify the existence of satisfactory arrangements and procedures for ensuring effective control of the conformity of production.

Where the approval authority finds that the conditions for issuing the authorisation are no longer fulfilled, it shall request the manufacturer to take the necessary measures to ensure that the parts or equipment are brought back into conformity. If necessary, it shall withdraw the authorisation.

- 10. Any disagreement between Member States in relation to the certificates referred to in paragraph 5 shall be brought to the attention of the Commission. It shall take appropriate measures, including, where necessary, requiring the withdrawal of the authorisation, after having consulted the Member States.
- 11. This Article shall not be applicable to a part or piece of equipment before it is listed in Annex XIII. For any entry or group of entries in Annex XIII a reasonable transitional period shall be fixed to allow the manufacturer of the part or equipment to apply for and obtain an authorisation. At the same time a date may be fixed, where appropriate, to exclude parts and equipment designed for vehicles type-approved before that date from the application of this Article.
- 12. As long as a decision as to whether or not a part or piece of equipment is to be included in the list referred to in paragraph 1 has not been taken, Member States may maintain national provisions dealing with parts or equipment which are capable of posing a significant risk to the correct functioning of systems that are essential for the safety of the vehicle or its environmental performance.

Once such a decision in this regard has been taken, the national provisions dealing with the parts or equipment in question shall cease to be valid.

13. As from 29 October 2007, Member States shall not adopt new provisions dealing with parts and equipment which can affect the correct functioning of systems that are essential for the safety of the vehicle or its environmental performance.

Article 32

Recall of vehicles

- 1. Where a manufacturer who has been granted an EC vehicle type-approval is obliged, in application of the provisions of a regulatory act or of Directive 2001/95/EC, to recall vehicles already sold, registered or put into service because one or more systems, components or separate technical units fitted to the vehicle, whether or not duly approved in accordance with this Directive, presents a serious risk to road safety, public health or environmental protection, he shall immediately inform the approval authority that granted the vehicle approval thereof.
- 2. The manufacturer shall propose to the approval authority a set of appropriate remedies to neutralise the risk referred to in paragraph 1. The approval authority shall communicate the proposed measures to the authorities of the other Member States without delay.

The competent authorities shall ensure that the measures are effectively implemented in their respective territories.

3. If the measures are considered to be insufficient by the authorities concerned or have not been implemented quickly enough, they shall inform the approval authority that granted the EC vehicle type-approval without delay.

The approval authority shall then inform the manufacturer. If the approval authority which granted the EC type-approval is itself not satisfied with the measures of the manufacturer, it shall take all protective measures required, including the withdrawal of the EC vehicle type-approval where the manufacturer does not propose and implement effective corrective measures. In case of withdrawal of the EC vehicle type-approval, the concerned approval authority shall notify the manufacturer, the approval authorities of the other Member States and the Commission by registered letter or equivalent electronic means within 20 working days.

4. This Article shall also apply to parts that are not subject to any requirement under a regulatory act.

Article 33

Notification of decisions and remedies available

All decisions taken pursuant to the provisions adopted in implementation of this Directive and all decisions refusing or withdrawing EC type-approval, or refusing registration or prohibiting sales, shall state in detail the reasons on which they are based.

Any such decision shall be notified to the party concerned who shall, at the same time, be informed of the remedies available to him under the laws in force in the Member State concerned and of the time limits allowed for the exercise of such remedies.

CHAPTER XIII

INTERNATIONAL REGULATIONS

Article 34

UNECE Regulations required for EC type-approval

- 1. UNECE Regulations to which the Community has acceded and which are listed in Part I of Annex IV and in Annex XI are part of the EC type-approval of a vehicle in the same way as the separate directives or regulations. They shall apply to the categories of vehicles listed in the relevant columns in the table of Part I of Annex IV and Annex XI.
- 2. When the Community has decided to apply on a compulsory basis a UNECE Regulation for the purpose of EC vehicle type-approval in accordance with Article 4(4) of Decision 97/836/EC, the annexes to this Directive shall be amended as appropriate in accordance with the regulatory procedure with scrutiny referred to in Article 40(2) of this Directive. The act amending the Annexes to this Directive shall also specify the dates of compulsory application of the UNECE Regulation or of its amendments. Member States shall repeal or adapt any national legislation that is incompatible with the UNECE Regulation in question.

Where such a UNECE Regulation replaces an existing separate directive or regulation, the relevant entry in Part I of Annex IV and in Annex XI shall be replaced by the number of the UNECE Regulation and the corresponding entry in Part II of Annex IV shall be deleted in accordance with the same procedure.

3. In the cases referred to in the second subparagraph of paragraph 2, the separate directive or regulation replaced by the UNECE Regulation shall be repealed in accordance with the regulatory procedure with scrutiny referred to in Article 40(2).

Where a separate directive is repealed, Member States shall repeal any national legislation that was adopted for the transposition of that directive.

4. Direct references may be made in this Directive or in the separate directives or regulations to international standards and regulations without reproducing them in the Community legal framework.

Article 35

Equivalence of UNECE Regulations with directives or regulations

1. The UNECE Regulations listed in Part II of Annex IV are recognised as being equivalent to the corresponding separate directives or regulations in as much as they share the same scope and subject matter.

The approval authorities of the Member States shall accept approvals granted in accordance with those UNECE Regulations and, where applicable, the pertaining approval marks, in lieu of the corresponding

approvals and approval marks granted in accordance with the equivalent separate directive or regulation.

2. Where the Community has decided to apply, for the purposes of paragraph 1, a new UNECE Regulation or a UNECE Regulation as amended, Part II of Annex IV shall be amended as appropriate. These measures, designed to amend non-essential elements of this Directive shall be adopted in accordance with the regulatory procedure with scrutiny referred to in Article 40(2).

Article 36

Equivalence with other regulations

The Council may, acting by qualified majority on a proposal from the Commission, recognise the equivalence between the conditions or provisions for EC type-approval of systems, components and separate technical units established by this Directive and the procedures established by international regulations or regulations of third countries, in the framework of multilateral or bilateral agreements between the Community and third countries.

CHAPTER XIV

PROVISION OF TECHNICAL INFORMATION

Article 37

Information intended for users

- 1. The manufacturer may not supply any technical information related to the particulars provided for in this Directive or in the regulatory acts listed in Annex IV which diverges from the particulars approved by the approval authority.
- 2. Where a regulatory act makes specific provisions for so doing, the manufacturer shall make available to users all relevant information and necessary instructions describing any special conditions or restrictions attaching to the use of a vehicle, a component or a separate technical unit.

That information shall be supplied in the official languages of the Community. It shall be provided, in agreement with the approval authority, in an appropriate supporting document, such as the owner's manual or the maintenance book.

Article 38

Information intended for manufacturers of components or separate technical units

1. The vehicle manufacturer shall make available to the manufacturers of components or separate technical units all those particulars including, as the case may be, drawings specifically listed in the annex or appendix to a regulatory act that are necessary for EC type-approval of components or separate technical units, or necessary to obtain an authorisation under Article 31.

The vehicle manufacturer may impose a binding agreement on the manufacturers of components or separate technical units to protect the confidentiality of any information that is not in the public domain, including what is related to intellectual property rights.

2. The manufacturer of components or separate technical units, in his capacity as the holder of an EC type-approval certificate which, in accordance with Article 10(4), includes restrictions on use or special mounting conditions or both, shall provide all the detailed information thereon to the vehicle manufacturer.

Where a regulatory act makes provision for so doing, the manufacturer of components or separate technical units shall provide, together with the components or separate technical units produced, instructions regarding restrictions on use or special mounting conditions or both.

CHAPTER XV

IMPLEMENTATION MEASURES AND AMENDMENTS

Article 39

Implementation measures and amendments to this Directive and the separate directives and regulations

- 1. The Commission shall adopt the measures necessary for the implementation of each separate directive or regulation in compliance with the rules laid down in each directive or regulation concerned.
- 2. The Commission shall adopt amendments to the annexes to this Directive or to the provisions of the separate directives or regulations listed in Part I of Annex IV, which are necessary to adapt them to the development of scientific and technical knowledge or to the specific needs of persons with disabilities.
- 3. The Commission shall adopt amendments to this Directive which are necessary to lay down technical requirements for small series vehicles, vehicles approved under the individual approval procedure and special purpose vehicles.
- 4. When the Commission becomes aware of serious risks to road users or to the environment, which require urgent measures, it may amend the provisions of the separate directives or regulations listed in Part I of Annex IV.
- 5. The Commission shall adopt amendments which are necessary in the interest of good administration and in particular those needed to ensure the coherence of the separate directives or regulations listed in Part I of Annex IV either amongst themselves or with other pieces of Community law.
- 6. When, in application of Decision 97/836/EC, new UNECE Regulations or amendments to existing UNECE Regulations to which the Community has acceded are adopted, the Commission shall amend the annexes to this Directive accordingly.
- 7. Each new separate directive or regulation shall introduce the appropriate amendments to the annexes to this Directive.
- 8. The annexes to this Directive may be amended by means of regulations.
- 9. Measures referred to in this Article shall be adopted in accordance with the regulatory procedure with scrutiny referred to in Article 40(2) as they are designed to amend non-essential elements of this Directive or of the separate directives and regulations, inter alia by supplementing them.

Article 40

Committee

- 1. The Commission shall be assisted by a committee referred to as the 'Technical Committee Motor Vehicles' (TCMV).
- 2. Where reference is made to this paragraph, Article 5a(1) to (4), and Article 7 of Decision 1999/468/EC shall apply, having regard to the provisions of Article 8 thereof.
- 3. Where reference is made to this paragraph, Articles 5 and 7 of Decision 1999/468/EC shall apply, having regard to the provisions of Article 8 thereof.

The period referred to in Article 5(6) of Decision 1999/468/EC shall be set at three months.

CHAPTER XVI

DESIGNATION AND NOTIFICATION OF TECHNICAL SERVICES

Article 41

Designation of technical services

- 1. When a Member State designates a technical service, the latter shall comply with the provisions of this Directive.
- 2. The technical services shall carry out themselves or supervise the tests required for approval or inspections specified in this Directive or in a regulatory act listed in Annex IV, except where alternative procedures are specifically permitted. They may not conduct tests or inspections for which they have not been duly designated.
- 3. The technical services shall fall into one or more of the four following categories of activities, depending on their field of competence:
- (a) category A, technical services which carry out in their own facilities the tests referred to in this Directive and in the regulatory acts listed in Annex IV;
- (b) category B, technical services which supervise the tests referred to in this Directive and in the regulatory acts listed in Annex IV, performed in the manufacturer's facilities or in the facilities of a third party;
- (c) category C, technical services which assess and monitor on a regular basis the manufacturer's procedures for controlling conformity of production;
- (d) category D, technical services which supervise or perform tests or inspections in the framework of the surveillance of conformity of production.
- 4. Technical services shall demonstrate appropriate skills, specific technical knowledge and proven experience in the specific fields covered by this Directive and the regulatory acts listed in Annex IV.

In addition, technical services shall comply with the standards listed in Appendix 1 to Annex V which are relevant for the activities they carry out. However, this requirement does not apply for the purposes of the last stage of a multi-stage type-approval procedure as referred to in Article 25(1).

- 5. An approval authority may act as a technical service for one or more of the activities referred to in paragraph 3.
- 6. A manufacturer or a subcontracting party acting on his behalf may be designated as a technical service for category A activities with regard to the regulatory acts listed in Annex XV.

The Commission shall amend the list of these regulatory acts where necessary in accordance with the regulatory procedure with scrutiny referred to in Article 40(2).

- 7. The entities referred to in paragraphs 5 and 6 shall comply with the provisions of this Article.
- 8. Technical services, other than those designated in accordance with paragraph 6, of a third country may be notified for the purposes of Article 43 only in the framework of a bilateral agreement between the Community and the third country in question.

Article 42

Assessment of the skills of the technical services

- 1. The skills referred to in Article 41 shall be demonstrated by an assessment report established by a competent authority. This may include a certificate of accreditation issued by an accreditation body.
- 2. The assessment on which the report referred to in paragraph 1 is based shall be conducted in accordance with the provisions of Appendix 2 to Annex V.

The assessment report shall be reviewed after a maximum period of three years.

- 3. The assessment report shall be communicated to the Commission upon request.
- 4. The approval authority which acts as a technical service shall demonstrate compliance through documentary evidence.

This includes an assessment conducted by auditors independent of the activity being assessed. Such auditors may be from within the same organisation provided that they are managed autonomously from personnel undertaking the assessed activity.

5. A manufacturer or a subcontracting party acting on his behalf, designated as a technical service, shall comply with the relevant provisions of this Article.

Article 43

Procedures for notification

1. Member States shall notify to the Commission the name, the address including electronic address, the responsible persons and the category of activities with respect to each designated technical service. They shall notify it of any subsequent modifications thereto.

The notification act shall state in respect of which regulatory acts the technical services have been designated.

- 2. A technical service may conduct the activities described in Article 41 for the purposes of type-approval only if it has been notified beforehand to the Commission.
- 3. The same technical service may be designated and notified by several Member States irrespective of the category of activities which it conducts.
- 4. Where a specific organisation or competent body, the activity of which is not included in those referred to in Article 41, needs to be designated in application of a regulatory act, the notification shall be made in accordance with the provisions of this Article.
- 5. The Commission shall publish a list and details regarding the approval authorities and technical services on its web-site.

CHAPTER XVII

FINAL PROVISIONS

Article 44

Transitional provisions

1. Pending the necessary amendments to this Directive in order to include vehicles not yet covered or to complete the administrative and technical provisions regarding type-approval of vehicles other than M_1 produced in small series, and to lay down harmonised administrative and technical provisions regarding the individual approval procedure,

and pending expiry of the transitional periods provided for in Article 45, Member States shall continue to grant national approvals for those vehicles, provided that such approvals are based on the harmonised technical requirements laid down in this Directive.

2. On application by the manufacturer or, in the case of individual approval, by the owner of the vehicle and on submission of the information required, the Member State concerned shall complete and issue the type-approval certificate or the individual approval certificate as appropriate. The certificate shall be issued to the applicant.

With respect to vehicles of the same type, other Member States shall accept a certified true copy as proof that the requisite tests have been carried out.

- 3. Where a particular vehicle covered by an individual approval has to be registered in another Member State, that Member State may require, from the approval authority that has issued the individual approval, any additional information stating in detail the nature of the technical requirements satisfied by that particular vehicle.
- 4. Pending the harmonisation of registration and taxation systems of the Member States in relation to vehicles covered by this Directive, Member States may use national codes in order to facilitate registration and taxation in their territory. For this purpose, Member States may subdivide the versions shown in Part II of Annex III, provided that the particulars used for the subdivision are expressly stated in the information package or can be derived from it by a simple calculation.

Article 45

Application dates for EC type-approval

- 1. As regards EC type-approval, Member States shall grant EC approval to new types of vehicle from the dates specified in Annex XIX.
- 2. On application by the manufacturer, Member States may grant EC approval to new types of vehicle from 29 April 2009.
- 3. Until the dates specified in the fourth column of the table set out in Annex XIX, Article 26(1) shall not apply to new vehicles for which a national approval has been granted before the dates specified in the third column thereof or for which there has been no approval.
- 4. At the request of the manufacturer, and until the dates specified in column 3 of rows 6 and 9 of the table set out in Annex XIX, Member States shall continue to grant national type-approvals as an alternative to EC vehicle type-approval for vehicles of category M_2 or M_3 on the condition that those vehicles and their systems, components and separate technical units have been type-approved in accordance with the regulatory acts listed in Part I of Annex IV to this Directive.
- 5. This Directive shall not invalidate any EC type-approval granted to vehicles of category M_1 before 29 April 2009 nor prevent the extension of such approvals.
- 6. As regards the EC approval of new types of systems, components or separate technical units, Member States shall apply this Directive from 29 April 2009.

This Directive shall not invalidate any EC type-approval granted for systems, components or separate technical units before 29 April 2009 nor prevent the extension of such approvals.

Article 46

Penalties

Member States shall determine the penalties applicable for infringement of the provisions of this Directive, and in particular of the prohibitions contained in or resulting from Article 31, and of the regulatory acts listed in Part I of Annex IV and shall take all necessary measures for their implementation. The penalties determined shall be effective, proportionate and dissuasive. Member States shall notify these provisions to the Commission no later than 29 April 2009 and shall notify any subsequent modifications thereof as soon as possible.

Article 47

Assessment

- 1. No later than 29 April 2011, Member States shall inform the Commission of the application of the type-approval procedures laid down in this Directive and, in particular, of the application of the multi-stage process. Where appropriate, the Commission shall propose the amendments deemed necessary to improve the type-approval process.
- 2. On the basis of the information supplied under paragraph 1, the Commission shall report to the European Parliament and the Council on the application of this Directive no later than 29 October 2011. If appropriate, the Commission may propose the postponement of the application dates referred to in Article 45.

Article 48

Transposition

1. Member States shall adopt and publish, before 29 April 2009, the laws, regulations and administrative provisions necessary to comply with the substantive amendments of this Directive. They shall forthwith communicate to the Commission the text of those provisions.

They shall apply those provisions from 29 April 2009.

When Member States adopt those provisions, they shall contain a reference to this Directive or be accompanied by such a reference on the occasion of their official publication. They shall also include a statement that references in existing laws, regulations and administrative provisions to the Directive repealed by this Directive shall be construed as references to this Directive. Member States shall determine how such reference is to be made and how that statement is to be formulated.

2. Member States shall communicate to the Commission the text of the main provisions of national law which they adopt in the field covered by this Directive.

Article 49

Repeal

Directive 70/156/EEC is repealed with effect from 29 April 2009, without prejudice to the obligations of the Member States relating to the time-limits for transposition into national law and application of the directives set out in Part B of Annex XX.

References to the repealed Directive shall be construed as references to this Directive and shall be read in accordance with the correlation table set out in Annex XXI.

Article 50

Entry into force

This Directive shall enter into force on the 20th day following its publication in the Official Journal of the European Union.

Article 51

Addressees

This Directive is addressed to the Member States.

LIST OF ANNEXES

Annex I Complete list of information for the purpose of EC typeapproval of vehicles Annex II Definition of vehicle categories and vehicle types Annex III Information document for the purpose of EC type-approval of vehicles Annex IV List of regulatory acts setting the requirements for the purpose of EC type-approval of vehicles Appendix: List of regulatory acts for type-approval of vehicles belonging to the category M1, produced in small series pursuant to Article 22 Annex V Procedures to be followed with respect to EC type-approval Appendix 1: Standards with which the entities referred to in Article 41 have to comply Appendix 2: Procedure for the assessment of the technical services Appendix 3: General requirements concerning the format of the test reports Annex VI Models of the type-approval certificate Appendix: List of regulatory acts to which the type of vehicle complies Annex VII EC type-approval certificate numbering system Appendix: EC component and separate technical unit typeapproval mark Annex VIII Test results Annex IX EC certificate of conformity Annex X Conformity of production procedures Annex XI List of regulatory acts setting the requirements for the purpose of EC type-approval of special purpose vehicles Appendix 1: Motor-caravans, ambulances and hearses Appendix 2: Armoured vehicles Appendix 3: Wheelchair accessible vehicles Appendix 4: Other special purpose vehicles (including trailer caravans) Appendix 5: Mobile cranes Annex XII Small series and end-of-series limits Annex XIII List of parts or equipment which are capable of posing a significant risk to the correct functioning of systems that are essential for the safety of the vehicle or its environmental performance, their performance requirements, appropriate test procedures, marking and packaging provisions

Annex XIV

Annex XV Regulatory acts for which a manufacturer may be designated as technical service

Appendix: Designation of a manufacturer as technical service

List of EC type-approvals issued pursuant to regulatory acts

Annex XXI

Annex XVI Specific conditions required from virtual testing methods and regulatory acts for which virtual testing methods may be used by a manufacturer or a technical service Appendix 1: General conditions required from virtual testing methods Specific conditions concerning virtual testing Appendix 2: methods Appendix 3: Validation process Annex XVII Procedures to be followed during multi-stage EC type-approval Appendix: Model of the manufacturer's additional plate Certificate of origin of the vehicle — Manufacturer's declaration Annex XVIII of base/incomplete vehicle which is not provided with a Certificate of Conformity Annex XIX Timetable for the enforcement of this Directive in respect of type-approval Annex XX Time-limits for the transposition of repealed directives into national law

Correlation table

ANNEX I

COMPLETE LIST OF INFORMATION FOR THE PURPOSE OF EC TYPE-APPROVAL OF VEHICLES $(^{a})$

All information documents in this directive and in separate directives or regulations shall consist only of extracts from, and adhere to the item numbering system of, this total list.

The following information shall be supplied in triplicate and include a list of contents. Any drawings shall be supplied in appropriate scale and in sufficient detail on size A4 or on a folder of A4 format. Photographs, if any, shall show sufficient detail.

If the systems, components or separate technical units referred to in this annex have electronic controls, information concerning their performance shall be supplied.

0.	GENERAL
0.1.	Make (trade name of manufacturer):
0.2.	Type:
0.2.0.1.	Chassis:
0.2.0.2.	Bodywork/complete vehicle:
0.2.1.	Commercial name(s) (if available):
0.3.	Means of identification of type, if marked on the vehicle (b):
0.3.0.1.	Chassis:
0.3.0.2.	Bodywork/complete vehicle:
0.3.1.	Location of that marking:
0.3.1.1.	Chassis:
0.3.1.2.	Bodywork/complete vehicle:
0.4.	Category of vehicle (c):
0.4.1.	Classification(s) according to the dangerous goods which the vehicle is intended to transport:
0.5.	Name and address of manufacturer:
0.6.	Location and method of attachment of statutory plates and location of vehicle identification number:
0.6.1.	On the chassis:
0.6.2.	On the bodywork:
0.7.	(Not attributed)
0.8.	Name(s) and address(es) of assembly plant(s):
0.9.	Name and address of the manufacturer's representative (if any):
1.	GENERAL CONSTRUCTION CHARACTERISTICS OF THE VEHICLE
1.1.	Photographs and/or drawings of a representative vehicle:
1.2.	Dimensional drawing of the whole vehicle:
1.3.	Number of axles and wheels:
1.3.1.	Number and position of axles with twin wheels:
1.3.2.	Number and position of steered axles:
1.3.3.	Powered axles (number, position, interconnection):
1.4.	Chassis (if any) (overall drawing):
1.5.	Material used for the side-members (d):

▼M1 1.6. Position and arrangement of the engine: 1.7. Driving cab (forward control or bonneted) (e): 1.8. Hand of drive: left/right (1). 1.8.1. Vehicle is equipped to be driven in right/left (1) hand traffic. 1.9. Specify if the motor vehicle is intended to tow semi-trailers or other trailers and, if the trailer is a semi-, drawbar or centreaxle trailer, specify vehicles specially designed for the controlled-temperature carriage of goods: 2. MASSES AND DIMENSIONS (f) (g) (in kg and mm) (Refer to drawing where applicable) 2.1. Wheelbase(s) (fully loaded) (g1): 2.1.1. Two-axle vehicles: 2.1.1.1. Vehicles with three or more axles 2.1.1.1.1. Axle spacing between consecutive axles going from the foremost to the rearmost axle: 2.1.1.1.2. Total axle spacing: 2.2. Fifth wheel 2.2.1. In the case of semi-trailers Distance between the axis of the fifth wheel kingpin and the 2.2.1.1. rearmost end of the semi-trailer: 2.2.1.2. Maximum distance between the axis of the fifth wheel kingpin and any point on the front of the semi-trailer: 2.2.1.3. Semi-trailer special wheelbase (as defined in Section 7.6.1.2 of Annex I to Directive 97/27/EC): 2.2.2. In the case of semi-trailer towing vehicles 2.2.2.1. Fifth wheel lead (maximum and minimum; indicate the permissible values in the case of an incomplete vehicle) (g2): 2.2.2.2. Maximum height of the fifth wheel (standardised) (g3): 2.3. Axle track(s) and width(s) Track of each steered axle (g4): 2.3.1. Track of all other axles (g4): 2.3.2. 2.3.3. Width of the widest rear axle: 2.3.4. Width of the foremost axle (measured at the outermost part of the tyres excluding the bulging of the tyres close to the ground): 2.4. Range of vehicle dimensions (overall) 2.4.1. For chassis without bodywork 2.4.1.1. Length (g5): 2.4.1.1.1. Maximum permissible length: 2.4.1.1.2. Minimum permissible length: 2.4.1.1.3. In the case of trailers, maximum permissible drawbar length (^{g6}):

Width (g⁷):

Maximum permissible width:

Minimum permissible width:

2.4.1.2.

2.4.1.2.1.

2.4.1.2.2.

2.4.1.3.	Height (in running order) (g8) (for suspensions adjustable for height, indicate normal running position):
2.4.1.4.	Front overhang (g9):
2.4.1.4.1.	Approach angle (g10): degrees.
2.4.1.5.	Rear overhang (g11):
2.4.1.5.1.	Departure angle (g12): degrees.
2.4.1.5.2.	Minimum and maximum permissible overhang of the coupling point (g13):
2.4.1.6.	Ground clearance (as defined in point 4.5 of Section A of Annex II)
2.4.1.6.1.	Between the axles:
2.4.1.6.2.	Under the front axle(s):
2.4.1.6.3.	Under the rear axle(s):
2.4.1.7.	Ramp angle (g14): degrees.
2.4.1.8.	Extreme permissible positions of the centre of gravity of the body and/or interior fittings and/or equipment and/or payload:
2.4.2.	For chassis with bodywork
2.4.2.1.	Length (g5):
2.4.2.1.1.	Length of the loading area:
2.4.2.1.2.	In the case of trailers, maximum permissible drawbar length ($^{\mathrm{g6}}$):
2.4.2.2.	Width (^{g7}):
2.4.2.2.1.	Thickness of the walls (in the case of vehicles designed for controlled-temperature carriage of goods):
2.4.2.3.	Height (in running order) (g8) (for suspensions adjustable for height, indicate normal running position):
2.4.2.4.	Front overhang (g9):
2.4.2.4.1.	Approach angle (g10): degrees.
2.4.2.5.	Rear overhang (g11):
2.4.2.5.1.	Departure angle (g12): degrees.
2.4.2.5.2.	Minimum and maximum permissible overhang of the coupling point (g13):
2.4.2.6.	Ground clearance (as defined in point 4.5 of Section A of Annex II)
2.4.2.6.1.	Between the axles:
2.4.2.6.2.	Under the front axle(s):
2.4.2.6.3.	Under the rear axle(s):
2.4.2.7.	Ramp angle (g14): degrees.
2.4.2.8.	Extreme permissible positions of the centre of gravity of the payload (in the case of non-uniform load):
2.4.2.9.	Position of centre of gravity of the vehicle $(M_2 \text{ and } M_3)$ at its technically permissible maximum laden mass in the longitudinal, transverse and vertical directions:
2.4.3.	For bodywork approved without chassis (vehicles M_2 and M_3)
2.4.3.1.	Length (g5):
2.4.3.2.	Width (g ⁷):
2.4.3.3.	Nominal height (in running order) (g8) on intended chassis type(s) (for suspensions adjustable for height, indicate normal running position):

2.5.	Mass of the bare chassis (without cab, coolant, oils, fuel, spare wheel, tools and driver):
2.5.1.	Distribution of this mass among the axles:
2.6.	Mass in running order
	Mass of the vehicle with bodywork and, in the case of a towing vehicle of category other than M_1 , with coupling device, if fitted by the manufacturer, in running order, or mass of the chassis or chassis with cab, without bodywork and/or coupling device if the manufacturer does not fit the bodywork and/or coupling device (including liquids, tools, spare wheel, if fitted, and driver and, for buses and coaches, a crew member if there is a crew seat in the vehicle) (h) (maximum and minimum for each variant):
2.6.1.	Distribution of this mass among the axles and, in the case of a semi-trailer or centre-axle trailer, load on the coupling point (maximum and minimum for each variant):
2.7.	Minimum mass of the completed vehicle as stated by the manufacturer, in the case of an incomplete vehicle:
2.7.1.	Distribution of this mass among the axles and, in the case of a semi-trailer or centre-axle trailer, load on the coupling point:
2.8.	Technically permissible maximum laden mass stated by the manufacturer (i) (3):
2.8.1.	Distribution of this mass among the axles and, in the case of a semi-trailer or centre-axle trailer, load on the coupling point (3):
2.9.	Technically permissible maximum mass on each axle:
2.10.	Technically permissible maximum mass on each axle group:
2.11.	Technically permissible maximum towable mass of the motor vehicle in case of
2.11.1.	Drawbar trailer:
2.11.2.	Semi-trailer:
2.11.3.	Centre-axle trailer:
2.11.3.1.	Maximum ratio of the coupling overhang (i) to the wheel base:
2.11.3.2.	Maximum V-value: kN.
2.11.4.	Technically permissible maximum mass of the combination (3):
2.11.5.	Vehicle is/is not (¹) suitable for towing loads (item 1.2 of Annex II to Directive 77/389/EEC).
2.11.6.	Maximum mass of unbraked trailer:
2.12.	Technically permissible maximum static vertical load/mass on the vehicle's coupling point
2.12.1.	Of the motor vehicle:
2.12.2.	Of the semi-trailer or centre-axle trailer:
2.12.3.	Maximum permissible mass of the coupling device (if not fitted by the manufacturer):
2.13.	Rear swing-out (Section 7.6.2. and 7.6.3. of Annex I to Directive 97/27/EC):
2.14.	Engine power/maximum mass ratio: kW/kg.
2.14.1.	Engine power/technically permissible maximum laden mass of the combination ratio (Section 7.10 of Annex I to Directive 97/27/EC):kW/kg.
2.15	Hill-starting ability (solo vehicle) (4): %

2.16.	Intended registration/in service maximum permissible masses (optional: where these values are given, they shall be verified in accordance with the requirements of Annex IV to Directive 97/27/EC)
2.16.1.	Intended registration/in service maximum permissible laden mass (several entries possible for each technical configuration (5):
2.16.2.	Intended registration/in service maximum permissible mass on each axle and, in the case of a semi-trailer or centre-axle trailer, intended load on the coupling point stated by the manufacturer if lower than the technically permissible maximum mass on the coupling point (several entries possible for each technical configuration (5):
2.16.3.	Intended registration/in service maximum permissible mass on each axle group (several entries possible for each technical configuration (5):
2.16.4.	Intended registration/in service maximum permissible towable mass (several entries possible for each technical configuration (5):
2.16.5.	Intended registration/in service maximum permissible mass of the combination (several entries possible for each technical configuration (5):
3.	POWER PLANT (k)
3.1.	Manufacturer of the engine:
3.1.1.	Manufacturer's engine code (as marked on the engine or other means of identification):
3.1.2.	Approval number (if appropriate) including fuel identification marking:
	(heavy-duty vehicles only)
3.2.	Internal combustion engine
3.2.1.	Specific engine information
3.2.1.1.	Working principle: positive ignition/compression ignition (1)
3.2.1.1.	Working principle: positive ignition/compression ignition (¹) Cycle: four stroke/two stroke/rotary (¹)
3.2.1.1. 3.2.1.2.	
	Cycle: four stroke/two stroke/rotary (¹)
3.2.1.2.	Cycle: four stroke/two stroke/rotary (¹) Number and arrangement of cylinders:
3.2.1.2. 3.2.1.2.1.	Cycle: four stroke/two stroke/rotary (¹) Number and arrangement of cylinders: Bore (¹): mm
3.2.1.2. 3.2.1.2.1. 3.2.1.2.2.	Cycle: four stroke/two stroke/rotary (¹) Number and arrangement of cylinders: Bore (¹): mm Stroke (¹): mm
3.2.1.2. 3.2.1.2.1. 3.2.1.2.2. 3.2.1.2.3.	Cycle: four stroke/two stroke/rotary (¹) Number and arrangement of cylinders: Bore (¹): mm Stroke (¹): mm Firing order:
3.2.1.2.1. 3.2.1.2.2. 3.2.1.2.3. 3.2.1.3.	Cycle: four stroke/two stroke/rotary (¹) Number and arrangement of cylinders: Bore (¹): mm Stroke (¹): mm Firing order: Engine capacity (m): cm³
3.2.1.2.1. 3.2.1.2.2. 3.2.1.2.3. 3.2.1.3. 3.2.1.4.	Cycle: four stroke/two stroke/rotary (¹) Number and arrangement of cylinders: Bore (¹): mm Stroke (¹): mm Firing order:
3.2.1.2. 3.2.1.2.1. 3.2.1.2.2. 3.2.1.2.3. 3.2.1.3. 3.2.1.4. 3.2.1.5.	Cycle: four stroke/two stroke/rotary (¹) Number and arrangement of cylinders: Bore (¹): mm Stroke (¹): mm Firing order: Engine capacity (™): cm³ Volumetric compression ratio (²): Drawings of combustion chamber, piston crown and, in the case of positive ignition engines, piston rings:
3.2.1.2. 3.2.1.2.1. 3.2.1.2.2. 3.2.1.2.3. 3.2.1.3. 3.2.1.4. 3.2.1.5.	Cycle: four stroke/two stroke/rotary (¹) Number and arrangement of cylinders: Bore (¹): mm Stroke (¹): mm Firing order:
3.2.1.2. 3.2.1.2.1. 3.2.1.2.2. 3.2.1.2.3. 3.2.1.3. 3.2.1.4. 3.2.1.5.	Cycle: four stroke/two stroke/rotary (¹) Number and arrangement of cylinders:
3.2.1.2. 3.2.1.2.1. 3.2.1.2.2. 3.2.1.2.3. 3.2.1.3. 3.2.1.4. 3.2.1.5. 3.2.1.6. 3.2.1.6.1.	Cycle: four stroke/two stroke/rotary (¹) Number and arrangement of cylinders: Bore (¹): mm Stroke (¹): mm Firing order:

3.2.2.	Fuel
3.2.2.1.	Light-duty vehicles: Diesel/Petrol/LPG/NG or Biomethane/-Ethanol (E 85)/Biodiesel/Hydrogen (¹) (6)
3.2.2.2.	Heavy-duty vehicles: Diesel/Petrol/LPG/NG-H/NG-L/NG-HL/Ethanol ($^{\rm l}$) ($^{\rm 6}$)
3.2.2.3.	Fuel tank inlet: restricted orifice/label (1)
3.2.2.4.	Vehicle fuel type: Mono fuel, Bi fuel, Flex fuel (1)
3.2.2.5.	Maximum amount of biofuel acceptable in fuel (manufacturer's declared value):
3.2.3.	Fuel tank(s)
3.2.3.1.	Service fuel tank(s)
3.2.3.1.1.	Number and capacity of each tank:
3.2.3.1.1.1.	Material:
3.2.3.1.2.	Drawing and technical description of the tank(s) with all connections and all lines of the breathing and venting system, locks, valves, fastening devices:
3.2.3.1.3.	Drawing clearly showing the position of the tank(s) in the vehicle:
3.2.3.2.	Reserve fuel tank(s)
3.2.3.2.1.	Number and capacity of each tank:
3.2.3.2.1.1.	Material:
3.2.3.2.2.	Drawing and technical description of the tank(s) with all connections and all lines of the breathing and venting system, locks, valves, fastening devices:
3.2.3.2.3.	Drawing clearly showing the position of the tank(s) in the vehicle:
3.2.4.	Fuel feed
3.2.4.1.	By carburettor(s): yes/no (1)
3.2.4.2.	By fuel injection (compression ignition only): yes/no (1)
3.2.4.2.1.	System description:
3.2.4.2.2.	Working principle: direct injection/pre-chamber/swirl chamber $(^1)$
3.2.4.2.3.	Injection pump
3.2.4.2.3.1.	Make(s):
3.2.4.2.3.2.	Type(s):
3.2.4.2.3.3.	
	Maximum fuel delivery (¹) (²): mm³ /stroke or cycle at an engine speed of: min⁻¹ or, alternatively, a characteristic diagram:
	an engine speed of: min-1 or, alternatively, a characteristic
3.2.4.2.3.4.	an engine speed of: min ⁻¹ or, alternatively, a characteristic diagram:
3.2.4.2.3.4. 3.2.4.2.3.5.	an engine speed of: min ⁻¹ or, alternatively, a characteristic diagram:
	an engine speed of: min ⁻¹ or, alternatively, a characteristic diagram:
3.2.4.2.3.5.	an engine speed of: min ⁻¹ or, alternatively, a characteristic diagram:
3.2.4.2.3.5. 3.2.4.2.3.6.	an engine speed of: min ⁻¹ or, alternatively, a characteristic diagram: (When boost control is supplied, state the characteristic fuel delivery and boost pressure versus engine speed) Static injection timing (²):
3.2.4.2.3.5. 3.2.4.2.3.6. 3.2.4.2.4.	an engine speed of: min ⁻¹ or, alternatively, a characteristic diagram: (When boost control is supplied, state the characteristic fuel delivery and boost pressure versus engine speed) Static injection timing (²):
3.2.4.2.3.5. 3.2.4.2.3.6. 3.2.4.2.4. 3.2.4.2.4.1.	an engine speed of: min ⁻¹ or, alternatively, a characteristic diagram: (When boost control is supplied, state the characteristic fuel delivery and boost pressure versus engine speed) Static injection timing (²):
3.2.4.2.3.5. 3.2.4.2.3.6. 3.2.4.2.4. 3.2.4.2.4.1. 3.2.4.2.4.2.	an engine speed of: min ⁻¹ or, alternatively, a characteristic diagram:

3.2.4.2.5.	Injection piping (heavy-duty vehicles only)
3.2.4.2.5.1.	Length: mm
3.2.4.2.5.2.	Internal diameter: mm
3.2.4.2.5.3.	Common rail, make and type:
3.2.4.2.6.	Injector(s)
3.2.4.2.6.1.	Make(s):
3.2.4.2.6.2.	Type(s):
3.2.4.2.6.3.	Opening pressure (2): kPa or characteristic diagram (2):
3.2.4.2.7.	Cold start system
3.2.4.2.7.1.	Make(s):
3.2.4.2.7.2.	Type(s):
3.2.4.2.7.3.	Description:
3.2.4.2.8.	Auxiliary starting aid
3.2.4.2.8.1.	Make(s):
3.2.4.2.8.2.	Type(s):
3.2.4.2.8.3.	System description:
3.2.4.2.9.	Electronic controlled injection: yes/no (1)
3.2.4.2.9.1.	Make(s):
3.2.4.2.9.2.	Type(s):
3.2.4.2.9.3	Description of the system (in the case of systems other than continuous injection give equivalent details):
3.2.4.2.9.3.1.	Make and type of the control unit (ECU):
3.2.4.2.9.3.2.	Make and type of the fuel regulator:
3.2.4.2.9.3.3.	Make and type of the air-flow sensor:
3.2.4.2.9.3.4.	Make and type of fuel distributor:
3.2.4.2.9.3.5.	Make and type of the throttle housing:
3.2.4.2.9.3.6.	Make and type of water temperature sensor:
3.2.4.2.9.3.7.	Make and type of air temperature sensor:
3.2.4.2.9.3.8.	Make and type of air pressure sensor:
3.2.4.2.9.3.9.	Software calibration number(s):
3.2.4.3.	By fuel injection (positive ignition only): yes/no (1)
3.2.4.3.1.	Working principle: intake manifold (single-/multi-point/direct injection (¹) /other (specify):
3.2.4.3.2.	Make(s):
3.2.4.3.3.	Type(s):
3.2.4.3.4.	System description (In the case of systems other than continuous injection give equivalent details):
3.2.4.3.4.1.	Make and type of the control unit (ECU):
3.2.4.3.4.2.	Make and type of fuel regulator:
3.2.4.3.4.3.	Make and type of air-flow sensor:
3.2.4.3.4.4.	Make and type of fuel distributor:
3.2.4.3.4.5.	Make and type of pressure regulator:
3.2.4.3.4.6.	Make and type of micro switch:
3.2.4.3.4.7.	Make and type of idling adjustment screw:
3.2.4.3.4.8	Make and type of throttle housing:

3.2.4.3.4.9.	Make and type of water temperature sensor:
3.2.4.3.4.10.	Make and type of air temperature sensor:
3.2.4.3.4.11.	Make and type of air pressure sensor:
3.2.4.3.4.12.	Software calibration number(s):
3.2.4.3.5.	Injectors: opening pressure (2): kPa or characteristic diagram:
3.2.4.3.5.1.	Make:
3.2.4.3.5.2.	Type:
3.2.4.3.6.	Injection timing:
3.2.4.3.7.	Cold start system
3.2.4.3.7.1.	Operating principle(s):
3.2.4.3.7.2.	Operating limits/settings (1) (2):
3.2.4.4.	Feed pump
3.2.4.4.1.	Pressure (2): kPa or characteristic diagram (2):
3.2.5.	Electrical system
3.2.5.1.	Rated voltage: V, positive/negative ground (1)
3.2.5.2.	Generator
3.2.5.2.1.	Туре:
3.2.5.2.2.	Nominal output: VA
3.2.6.	Ignition system (spark ignition engines only)
3.2.6.1.	Make(s):
3.2.6.2.	Type(s):
3.2.6.3.	Working principle:
3.2.6.4.	Ignition advance curve or map (2):
3.2.6.5.	Static ignition timing (2): degrees before TDC
3.2.6.6.	Spark plugs
3.2.6.6.1.	Make:
3.2.6.6.2.	Type:
3.2.6.6.3.	Gap setting:mm
3.2.6.7.	Ignition coil(s)
3.2.6.7.1.	Make:
3.2.6.7.2.	Type:
3.2.7.	Cooling system: liquid/air (1)
3.2.7.1.	Nominal setting of the engine temperature control mechanism:
3.2.7.2.	Liquid
3.2.7.2.1.	Nature of liquid:
3.2.7.2.2.	Circulating pump(s): yes/no (¹)
3.2.7.2.3.	Characteristics:or
3.2.7.2.3.1.	Make(s):
3.2.7.2.3.2.	Type(s):
3.2.7.2.4.	Drive ratio(s):
3.2.7.2.5.	Description of the fan and its drive mechanism:
3.2.7.3.	Air
3.2.7.3.1.	Fan: yes/no (¹)

3.2.7.3.2.	Characteristics: or
3.2.7.3.2.1.	Make(s):
3.2.7.3.2.2.	Type(s):
3.2.7.3.3.	Drive ratio(s):
3.2.8.	Intake system
3.2.8.1.	Pressure charger: yes/no (1)
3.2.8.1.1.	Make(s):
3.2.8.1.2.	Type(s):
3.2.8.1.3.	Description of the system (e.g. maximum charge pressure: kPa; wastegate if applicable):
3.2.8.2.	Intercooler: yes/no (¹)
3.2.8.2.1.	Type: air-air/air-water (¹)
3.2.8.3.	Intake depression at rated engine speed and at 100% load (compression ignition engines only)
3.2.8.3.1.	Minimum allowable: kPa
3.2.8.3.2.	Maximum allowable: kPa
3.2.8.4.	Description and drawings of inlet pipes and their accessories (plenum chamber, heating device, additional air intakes, etc.):
3.2.8.4.1.	Intake manifold description (include drawings and/or photos):
3.2.8.4.2.	Air filter, drawings:or
3.2.8.4.2.1.	Make(s):
3.2.8.4.2.2.	Type(s):
3.2.8.4.3.	Intake silencer, drawings: or
3.2.8.4.3.1.	Make(s):
3.2.8.4.3.2.	Type(s):
3.2.9.	Exhaust system
3.2.9.1.	Description and/or drawing of the exhaust manifold:
3.2.9.2.	Description and/or drawing of the exhaust system:
3.2.9.3.	Maximum allowable exhaust back pressure at rated engine speed and at 100 % load (compression ignition engines only): kPa
3.2.9.4.	Type, marking of exhaust silencer(s):
	Where relevant for exterior noise, reducing measures in the engine compartment and on the engine:
3.2.9.5.	Location of the exhaust outlet:
3.2.9.6.	Exhaust silencer containing fibrous materials:
3.2.9.7.	Exhaust system volume: dm ³
3.2.10.	Minimum cross-sectional areas of inlet and outlet ports:
3.2.11.	Valve timing or equivalent data
3.2.11.1.	Maximum lift of valves, angles of opening and closing, or timing details of alternative distribution systems, in relation to dead centres. For variable timing system, minimum and maximum timing:
3.2.11.2.	Reference and/or setting ranges (1):
3.2.12.	Measures taken against air pollution
3.2.12.1.	Device for recycling crankcase gases (description and drawings):

3.2.12.2.	Additional pollution control devices (if any, and if not covered by another heading)
3.2.12.2.1.	Catalytic converter: yes/no (1)
3.2.12.2.1.1.	Number of catalytic converters and elements (provide the information below for each separate unit):
3.2.12.2.1.2.	Dimensions, shape and volume of the catalytic converter(s):
3.2.12.2.1.3.	Type of catalytic action:
3.2.12.2.1.4.	Total charge of precious metals:
3.2.12.2.1.5.	Relative concentration:
3.2.12.2.1.6.	Substrate (structure and material):
3.2.12.2.1.7.	Cell density:
3.2.12.2.1.8.	Type of casing for the catalytic converter(s):
3.2.12.2.1.9.	Location of the catalytic converter(s) (place and reference distance in the exhaust line):
3.2.12.2.1.10.	Heat shield: yes/no (1)
3.2.12.2.1.11.	Regeneration systems/method of exhaust after-treatment systems, description:
3.2.12.2.1.11.1.	Number of Type I operating cycles (or equivalent engine bench cycles) between two cycles where regenerative phases occur under the conditions equivalent to Type I test (Distance 'D' in Figure 1 in Annex 13 to UNECE Regulation No 83):
3.2.12.2.1.11.2.	Description of method employed to determine the number of cycles between two cycles where regenerative phases occur:
3.2.12.2.1.11.3.	Parameters to determine the level of loading required before regeneration occurs (i.e. temperature, pressure etc.):
3.2.12.2.1.11.4.	Description of method used to load system in the test procedure described in paragraph 3.1 of Annex 13 to UNECE Regulation No 83):
3.2.12.2.1.11.5.	Normal operating temperature range: K
3.2.12.2.1.11.6.	Consumable reagents: yes/no (1)
3.2.12.2.1.11.7.	Type and concentration of reagent needed for catalytic action:
3.2.12.2.1.11.8.	Normal operational temperature range of reagent: K
3.2.12.2.1.11.9.	International standard:
3.2.12.2.1.11.10.	Frequency of reagent refill: continuous/maintenance (1)
3.2.12.2.1.12.	Make of catalytic converter:
3.2.12.2.1.13.	Identifying part number:
3.2.12.2.2.	Oxygen sensor: yes/no (1)
3.2.12.2.2.1.	Make:
3.2.12.2.2.2.	Location:
3.2.12.2.2.3.	Control range:
3.2.12.2.2.4.	Type:
3.2.12.2.2.5.	Identifying part number:
3.2.12.2.3.	Air injection: yes/no (¹)
3.2.12.2.3.1.	Type (pulse air, air pump, etc.):
3.2.12.2.4.	Exhaust gas recirculation (EGR): yes/no (1)
3.2.12.2.4.1.	Characteristics (make, type, flow, etc.):
3.2.12.2.4.2.	Water-cooled system: yes/no (1)
3.2.12.2.5.	Evaporative emissions control system: yes/no (1)
3.2.12.2.5.1	Detailed description of the devices and their state of tune:

3.2.12.2.5.2.	Drawing of the evaporative control system:
3.2.12.2.5.3.	Drawing of the carbon canister:
3.2.12.2.5.4.	Mass of dry charcoal: g
3.2.12.2.5.5.	Schematic drawing of the fuel tank with indication of capacity and material:
3.2.12.2.5.6.	Drawing of the heat shield between tank and exhaust system:
3.2.12.2.6.	Particulate trap (PT): yes/no (1)
3.2.12.2.6.1.	Dimensions, shape and capacity of the particulate trap:
3.2.12.2.6.2.	Design of the particulate trap:
3.2.12.2.6.3.	Location (reference distance in the exhaust line):
3.2.12.2.6.4.	$Method\ or\ system\ of\ regeneration,\ description\ and/or\ drawing:$
3.2.12.2.6.4.1.	Number of Type I operating cycles (or equivalent engine bench cycles) between two cycles where regenerative phases occur under the conditions equivalent to Type I test (Distance 'D' in Figure 1 in Annex 13 to UNECE Regulation No 83):
3.2.12.2.6.4.2.	Description of method employed to determine the number of cycles between two cycles where regenerative phases occur:
3.2.12.2.6.4.3.	Parameters to determine the level of loading required before regeneration occurs (i.e. temperature, pressure etc.):
3.2.12.2.6.4.4	Description of method used to load system in the test procedure described in paragraph 3.1 of Annex 13 to UNECE Regulation No 83):
3.2.12.2.6.5.	Make of particulate trap:
3.2.12.2.6.6.	Identifying part number:
3.2.12.2.6.7.	Normal operating temperature: (K) and pressure range
	(KPa)
3.2.12.2.6.8.	(KPa)
	(KPa) (heavy-duty vehicles only)
3.2.12.2.6.8.	(KPa) (heavy-duty vehicles only) In the case of periodic regeneration (heavy-duty vehicles only)
3.2.12.2.6.8. 3.2.12.2.6.8.1.	(KPa) (heavy-duty vehicles only) In the case of periodic regeneration (heavy-duty vehicles only) Number of ETC test cycles between 2 regenerations (n1):
3.2.12.2.6.8. 3.2.12.2.6.8.1. 3.2.12.2.6.8.2.	(KPa) (heavy-duty vehicles only) In the case of periodic regeneration (heavy-duty vehicles only) Number of ETC test cycles between 2 regenerations (n1): Number of ETC cycles during regeneration (n2):
3.2.12.2.6.8. 3.2.12.2.6.8.1. 3.2.12.2.6.8.2. 3.2.12.2.7.	(KPa) (heavy-duty vehicles only) In the case of periodic regeneration (heavy-duty vehicles only) Number of ETC test cycles between 2 regenerations (n1): Number of ETC cycles during regeneration (n2):
3.2.12.2.6.8. 3.2.12.2.6.8.1. 3.2.12.2.6.8.2. 3.2.12.2.7.	(KPa) (heavy-duty vehicles only) In the case of periodic regeneration (heavy-duty vehicles only) Number of ETC test cycles between 2 regenerations (n1): Number of ETC cycles during regeneration (n2): On-board-diagnostic (OBD) system: yes/no (¹): Written description and/or drawing of the MI: List and purpose of all components monitored by the OBD
3.2.12.2.6.8. 3.2.12.2.6.8.1. 3.2.12.2.6.8.2. 3.2.12.2.7. 3.2.12.2.7.1. 3.2.12.2.7.2.	(KPa) (heavy-duty vehicles only) In the case of periodic regeneration (heavy-duty vehicles only) Number of ETC test cycles between 2 regenerations (n1): Number of ETC cycles during regeneration (n2): On-board-diagnostic (OBD) system: yes/no (¹): Written description and/or drawing of the MI: List and purpose of all components monitored by the OBD system:
3.2.12.2.6.8. 3.2.12.2.6.8.1. 3.2.12.2.6.8.2. 3.2.12.2.7. 3.2.12.2.7.1. 3.2.12.2.7.2.	(KPa) (heavy-duty vehicles only) In the case of periodic regeneration (heavy-duty vehicles only) Number of ETC test cycles between 2 regenerations (n1): Number of ETC cycles during regeneration (n2): On-board-diagnostic (OBD) system: yes/no (¹): Written description and/or drawing of the MI: List and purpose of all components monitored by the OBD system: Written description (general working principles) for
3.2.12.2.6.8. 3.2.12.2.6.8.1. 3.2.12.2.6.8.2. 3.2.12.2.7. 3.2.12.2.7.1. 3.2.12.2.7.2. 3.2.12.2.7.3.	(KPa) (heavy-duty vehicles only) In the case of periodic regeneration (heavy-duty vehicles only) Number of ETC test cycles between 2 regenerations (n1): Number of ETC cycles during regeneration (n2): On-board-diagnostic (OBD) system: yes/no (¹): Written description and/or drawing of the MI: List and purpose of all components monitored by the OBD system: Written description (general working principles) for Positive-ignition engines
3.2.12.2.6.8. 3.2.12.2.6.8.1. 3.2.12.2.6.8.2. 3.2.12.2.7. 3.2.12.2.7.1. 3.2.12.2.7.2. 3.2.12.2.7.3. 3.2.12.2.7.3.1 3.2.12.2.7.3.1	(KPa) (heavy-duty vehicles only) In the case of periodic regeneration (heavy-duty vehicles only) Number of ETC test cycles between 2 regenerations (n1): Number of ETC cycles during regeneration (n2): On-board-diagnostic (OBD) system: yes/no (¹): Written description and/or drawing of the MI: List and purpose of all components monitored by the OBD system: Written description (general working principles) for Positive-ignition engines Catalyst monitoring:
3.2.12.2.6.8. 3.2.12.2.6.8.1. 3.2.12.2.6.8.2. 3.2.12.2.7. 3.2.12.2.7.1. 3.2.12.2.7.3. 3.2.12.2.7.3.1 3.2.12.2.7.3.1.1. 3.2.12.2.7.3.1.1.	(KPa) (heavy-duty vehicles only) In the case of periodic regeneration (heavy-duty vehicles only) Number of ETC test cycles between 2 regenerations (n1): Number of ETC cycles during regeneration (n2): On-board-diagnostic (OBD) system: yes/no (¹): Written description and/or drawing of the MI: List and purpose of all components monitored by the OBD system: Written description (general working principles) for Positive-ignition engines Catalyst monitoring: Misfire detection:
3.2.12.2.6.8. 3.2.12.2.6.8.1. 3.2.12.2.6.8.2. 3.2.12.2.7. 3.2.12.2.7.1. 3.2.12.2.7.3. 3.2.12.2.7.3.1 3.2.12.2.7.3.1.1. 3.2.12.2.7.3.1.1.	(KPa) (heavy-duty vehicles only) In the case of periodic regeneration (heavy-duty vehicles only) Number of ETC test cycles between 2 regenerations (n1): Number of ETC cycles during regeneration (n2): On-board-diagnostic (OBD) system: yes/no (¹): Written description and/or drawing of the MI: List and purpose of all components monitored by the OBD system: Written description (general working principles) for Positive-ignition engines Catalyst monitoring: Misfire detection:
3.2.12.2.6.8. 3.2.12.2.6.8.1. 3.2.12.2.6.8.2. 3.2.12.2.7. 3.2.12.2.7.1. 3.2.12.2.7.3. 3.2.12.2.7.3.1 3.2.12.2.7.3.1.1. 3.2.12.2.7.3.1.2. 3.2.12.2.7.3.1.3.	(KPa) (heavy-duty vehicles only) In the case of periodic regeneration (heavy-duty vehicles only) Number of ETC test cycles between 2 regenerations (n1): Number of ETC cycles during regeneration (n2): On-board-diagnostic (OBD) system: yes/no (¹): Written description and/or drawing of the MI: List and purpose of all components monitored by the OBD system: Written description (general working principles) for Positive-ignition engines Catalyst monitoring: Misfire detection: Oxygen sensor monitoring:
3.2.12.2.6.8. 3.2.12.2.6.8.1. 3.2.12.2.6.8.2. 3.2.12.2.7. 3.2.12.2.7.1. 3.2.12.2.7.2. 3.2.12.2.7.3.1 3.2.12.2.7.3.1.1. 3.2.12.2.7.3.1.2. 3.2.12.2.7.3.1.3. 3.2.12.2.7.3.1.4. 3.2.12.2.7.3.2.	(KPa) (heavy-duty vehicles only) In the case of periodic regeneration (heavy-duty vehicles only) Number of ETC test cycles between 2 regenerations (n1): Number of ETC cycles during regeneration (n2): On-board-diagnostic (OBD) system: yes/no (¹): Written description and/or drawing of the MI: List and purpose of all components monitored by the OBD system: Written description (general working principles) for Positive-ignition engines Catalyst monitoring: Misfire detection: Oxygen sensor monitoring:
3.2.12.2.6.8. 3.2.12.2.6.8.1. 3.2.12.2.6.8.2. 3.2.12.2.7. 3.2.12.2.7.1. 3.2.12.2.7.3. 3.2.12.2.7.3.1 3.2.12.2.7.3.1.1. 3.2.12.2.7.3.1.3. 3.2.12.2.7.3.1.4. 3.2.12.2.7.3.2. 3.2.12.2.7.3.2.	(KPa) (heavy-duty vehicles only) In the case of periodic regeneration (heavy-duty vehicles only) Number of ETC test cycles between 2 regenerations (n1): Number of ETC cycles during regeneration (n2): On-board-diagnostic (OBD) system: yes/no (¹): Written description and/or drawing of the MI: List and purpose of all components monitored by the OBD system: Written description (general working principles) for Positive-ignition engines Catalyst monitoring: Oxygen sensor monitoring:
3.2.12.2.6.8. 3.2.12.2.6.8.1. 3.2.12.2.6.8.2. 3.2.12.2.7. 3.2.12.2.7.1. 3.2.12.2.7.2. 3.2.12.2.7.3.1 3.2.12.2.7.3.1.1. 3.2.12.2.7.3.1.2. 3.2.12.2.7.3.1.4. 3.2.12.2.7.3.2. 3.2.12.2.7.3.2. 3.2.12.2.7.3.2.	(KPa) (heavy-duty vehicles only) In the case of periodic regeneration (heavy-duty vehicles only) Number of ETC test cycles between 2 regenerations (n1): Number of ETC cycles during regeneration (n2):
3.2.12.2.6.8. 3.2.12.2.6.8.1. 3.2.12.2.6.8.2. 3.2.12.2.7. 3.2.12.2.7.1. 3.2.12.2.7.3. 3.2.12.2.7.3.1. 3.2.12.2.7.3.1.1. 3.2.12.2.7.3.1.2. 3.2.12.2.7.3.1.4. 3.2.12.2.7.3.2. 3.2.12.2.7.3.2. 3.2.12.2.7.3.2. 3.2.12.2.7.3.2.	(KPa) (heavy-duty vehicles only) In the case of periodic regeneration (heavy-duty vehicles only) Number of ETC test cycles between 2 regenerations (n1): Number of ETC cycles during regeneration (n2): On-board-diagnostic (OBD) system: yes/no (¹): Written description and/or drawing of the MI: List and purpose of all components monitored by the OBD system: Written description (general working principles) for Positive-ignition engines Catalyst monitoring: Oxygen sensor monitoring: Compression-ignition engines: Catalyst monitoring: Particulate trap monitoring: Electronic fuelling system monitoring:

▼M1

3.2.12.2.7.5. List of all OBD output codes and formats used (with explanation of each):

3.2.12.2.7.6. The following additional information shall be provided by the vehicle manufacturer for the purposes of enabling the manufacture of OBD-compatible replacement or service parts and diagnostic tools and test equipment.

3.2.12.2.7.6.1. A description of the type and number of the preconditioning cycles used for the original type approval of the vehicle.

3.2.12.2.7.6.2. A description of the type of the OBD demonstration cycle used for the original type-approval of the vehicle for the component monitored by the OBD system.

3.2.12.7.6.3. A comprehensive document describing all sensed components with the strategy for fault detection and MI activation (fixed number of driving cycles or statistical method), including a list of relevant secondary sensed parameters for each component monitored by the OBD system. A list of all OBD output codes and format used (with an explanation of each) associated with individual emission related power-train components and individual non-emission related components, where monitoring of the component is used to determine MI activation, including in particular a comprehensive explanation for the data given in service \$05 Test ID \$21 to FF and the data given in service \$06.

In the case of vehicle types that use a communication link in accordance with ISO 15765-4 'Road vehicles, diagnostics on controller area network (CAN) — Part 4: requirements for emissions-related systems', a comprehensive explanation for the data given in service \$06 Test ID \$00 to FF, for each OBD monitor ID supported, shall be provided.

3.2.12.2.7.6.4. The information required above may be defined by completing a table as described below.

3.2.12.2.7.6.4.1. Low-duty vehicles

Component	Fault code	Monitoring strategy	Fault detection criteria	MI acti- vation criteria	Secondary parameters	Precondi- tioning	Demon- stration test
Catalyst	P0420	Oxygen sensor 1 and sensor 2 signals	Difference between sensor 1 and sensor 2 signals-	3rd cycle	Engine speed load, A/F mode, catalyst temperat- ure	Two type I cycles	Type I

$3.2.12.2.7.6.4.2. \quad \text{Heavy-duty vehicles} \\$

Component	Fault code	Monitoring strategy	Fault detection criteria	MI acti- vation criteria	Secondary parameters	precondi- tioning	Demon- stration test
SCR Catalyst	Pxxx	NO _x sensor 1 and sensor 2 signals	Difference between sensor 1 and sensor 2 signals-	3rd cycle	Engine speed load, catalyst temperat- ure, reagent activity	Three OBD test cycles (3 short ESC cycles)	OBD test cycle (short ESC cycle)

3.2.12.2.8.	Other system (description and operation):
3.2.12.2.9.	Torque limiter: yes/no (¹)
3.2.12.2.9.1.	Description of the torque limiter activation (heavy-duty vehicles only):
3.2.12.2.9.2.	Description of the full load curve limitation (heavy-duty vehicles only):

3.2.13.	Smoke opacity
3.2.13.1.	Location of the absorption coefficient symbol (compression ignition engines only):
3.2.13.2.	Power at six points of measurement (see point 2.1 of Annex III to Directive 72/306/EEC as amended)
3.2.13.3.	Engine power measured on test bench/on the vehicle (1)
3.2.13.3.1.	Declared speeds and powers

Measurement points	Engine speed (min ⁻¹)	Power (kW)
1		
2		
3		
4		
5		
6		

	2	
	3	
	4	
	5	
	6	
3.2.14.	Details of any devices designed not covered by other items):	
3.2.15.	LPG fuelling system: yes/no (1)	
3.2.15.1.	Type-approval number accordin (when the Directive will be a gaseous fuels) or approval num Regulation No 67 (OJ L 76, 6.4	mended to cover tanks for mber according to UNECE
3.2.15.2.	Electronic engine management c	ontrol unit for LPG fuelling
3.2.15.2.1.	Make(s):	
3.2.15.2.2.	Type(s):	
3.2.15.2.3.	Emission-related adjustment poss	ibilities:
3.2.15.3.	Further documentation	
3.2.15.3.1.	Description of the safeguarding of from petrol to LPG or back:	
3.2.15.3.2.	System lay-out (electrical connecompensation hoses, etc.):	
3.2.15.3.3.	Drawing of the symbol:	
3.2.16.	NG fuelling system: yes/no (1)	
3.2.16.1.	Type-approval number accordin (when the Directive will be a gaseous fuels) or approval nur Regulation No 110 (OJ L 72, 14	mended to cover tanks for mber according to UNECE
3.2.16.2.	Electronic engine management of	control unit for NG fuelling
3.2.16.2.1.	Make(s):	
3.2.16.2.2.	Type(s):	
3.2.16.2.3.	Emission-related adjustment poss	ibilities:
3.2.16.3.	Further documentation	
3.2.16.3.1.	Description of the safeguarding of from petrol to NG or back:	
3.2.16.3.2.	System lay-out (electrical connecompensation hoses, etc.):	ections, vacuum connections

Drawing of the symbol:

3.2.16.3.3.

3.2.17.	Specific information related to gas fuelled engines for heavy-duty vehicles (in the case of systems laid out in a different manner, supply equivalent information)
3.2.17.1.	Fuel: LPG/NG-H/NG-L/NG-HL (1)
3.2.17.2.	Pressure regulator(s) or vaporiser/pressure regulator(s) (1)
3.2.17.2.1.	Make(s):
3.2.17.2.2.	Type(s):
3.2.17.2.3.	Number of pressure reduction stages:
3.2.17.2.4.	Pressure in final stage
	minimum: kPa — maximum: kPa
3.2.17.2.5.	Number of main adjustment points:
3.2.17.2.6.	Number of idle adjustment points:
3.2.17.2.7.	Type-approval number:
3.2.17.3.	Fuelling system: mixing unit/gas injection/liquid injection/direct injection (1)
3.2.17.3.1.	Mixture strength regulation:
3.2.17.3.2.	System description and/or diagram and drawings:
3.2.17.3.3.	Type-approval number:
3.2.17.4.	Mixing unit
3.2.17.4.1.	Number:
3.2.17.4.2.	Make(s):
3.2.17.4.3.	Type(s):
3.2.17.4.4.	Location:
3.2.17.4.5.	Adjustment possibilities:
3.2.17.4.6.	Type-approval number:
3.2.17.5.	Inlet manifold injection
3.2.17.5.1.	Injection: single point/multipoint (1)
3.2.17.5.2.	Injection: continuous/simultaneously timed/sequentially timed $({}^{1})$
3.2.17.5.3.	Injection equipment
3.2.17.5.3.1.	Make(s):
3.2.17.5.3.2.	Type(s):
3.2.17.5.3.3.	Adjustment possibilities:
3.2.17.5.3.4.	Type-approval number:
3.2.17.5.4.	Supply pump (if applicable)
3.2.17.5.4.1.	Make(s):
3.2.17.5.4.2.	Type(s):
3.2.17.5.4.3.	Type-approval number:
3.2.17.5.5.	Injector(s)
3.2.17.5.5.1.	Make(s):
3.2.17.5.5.2.	Type(s):
3.2.17.5.5.3.	Type-approval number:
3.2.17.6.	Direct injection
3.2.17.6.1.	Injection pump/pressure regulator (1)
3.2.17.6.1.1.	Make(s):
3.2.17.6.1.2.	Type(s):

3.2.17.6.1.3.	Injection timing:
3.2.17.6.1.4.	Type-approval number:
3.2.17.6.2.	Injector(s)
3.2.17.6.2.1.	Make(s):
3.2.17.6.2.2.	Type(s):
3.2.17.6.2.3.	Opening pressure or characteristic diagram (2):
3.2.17.6.2.4.	Type-approval number:
3.2.17.7.	Electronic control unit (ECU)
3.2.17.7.1.	Make(s):
3.2.17.7.2.	Type(s):
3.2.17.7.3.	Adjustment possibilities:
3.2.17.7.4.	Software calibration number(s):
3.2.17.8.	NG fuel-specific equipment
3.2.17.8.1.	Variant 1 (only in the case of approvals of engines for several specific fuel compositions)
3.2.17.8.1.1.	Fuel composition:
	methane (CH ₄): basis: % mole min % mole max % mole
	ethane (C_2H_6): basis: % mole min % mole max % mole
	propane (C_3H_8) : basis: % mole min % mole max % mole
	butane (C_4H_{10}): basis: % mole min % mole max % mole
	C ₅ /C ₅ +: basis: % mole min % mole max % mole
	oxygen (O_2) : basis: % mole min % mole max % mole inert $(N_2, He, etc.)$: basis: % mole min % mole max % mole
	mer (1/2, 11e, etc.). Substituting the master of the maste
3.2.17.8.1.2.	Injector(s)
3.2.17.8.1.2. 3.2.17.8.1.2.1.	Injector(s) Make(s):
3.2.17.8.1.2.1.	Make(s):
3.2.17.8.1.2.1. 3.2.17.8.1.2.2	Make(s):
3.2.17.8.1.2.1. 3.2.17.8.1.2.2 3.2.17.8.1.3.	Make(s): Type(s): Others (if applicable):
3.2.17.8.1.2.1. 3.2.17.8.1.2.2 3.2.17.8.1.3.	Make(s):
3.2.17.8.1.2.1. 3.2.17.8.1.2.2 3.2.17.8.1.3. 3.2.17.8.2.	Make(s):
3.2.17.8.1.2.1. 3.2.17.8.1.2.2 3.2.17.8.1.3. 3.2.17.8.2.	Make(s): Type(s): Others (if applicable): Variant 2 (only in the case of approvals for several specific fuel compositions) Electric motor
3.2.17.8.1.2.1. 3.2.17.8.1.2.2 3.2.17.8.1.3. 3.2.17.8.2.	Make(s):
3.2.17.8.1.2.1. 3.2.17.8.1.2.2 3.2.17.8.1.3. 3.2.17.8.2. 3.3. 3.3.1. 3.3.1.1.	Make(s): Type(s): Others (if applicable): Variant 2 (only in the case of approvals for several specific fuel compositions) Electric motor Type (winding, excitation): Maximum hourly output: kW
3.2.17.8.1.2.1. 3.2.17.8.1.2.2 3.2.17.8.1.3. 3.2.17.8.2. 3.3. 3.3.1. 3.3.1.1. 3.3.1.2.	Make(s):
3.2.17.8.1.2.1. 3.2.17.8.1.2.2 3.2.17.8.1.3. 3.2.17.8.2. 3.3. 3.3.1. 3.3.1.1. 3.3.1.2. 3.3.2.	Make(s):
3.2.17.8.1.2.1. 3.2.17.8.1.2.2 3.2.17.8.1.3. 3.2.17.8.2. 3.3. 3.3.1. 3.3.1.1. 3.3.1.2. 3.3.2. 3.3.2.	Make(s):
3.2.17.8.1.2.1. 3.2.17.8.1.2.2 3.2.17.8.1.3. 3.2.17.8.2. 3.3. 3.3.1. 3.3.1.1. 3.3.1.2. 3.3.2. 3.3.2.1.	Make(s):
3.2.17.8.1.2.1. 3.2.17.8.1.2.2 3.2.17.8.1.3. 3.2.17.8.2. 3.3. 3.3.1. 3.3.1.1. 3.3.1.2. 3.3.2. 3.3.2.1. 3.3.2.1.	Make(s):
3.2.17.8.1.2.1. 3.2.17.8.1.2.2 3.2.17.8.1.3. 3.2.17.8.2. 3.3. 3.3.1. 3.3.1.1. 3.3.1.2. 3.3.2.1. 3.3.2.1. 3.3.2.1. 3.3.2.2. 3.3.2.3.	Make(s):
3.2.17.8.1.2.1. 3.2.17.8.1.2.2 3.2.17.8.1.3. 3.2.17.8.2. 3.3. 3.3.1. 3.3.1.1. 3.3.1.2. 3.3.2. 3.3.2.1. 3.3.2.2. 3.3.2.4.	Make(s):
3.2.17.8.1.2.1. 3.2.17.8.1.2.2 3.2.17.8.1.3. 3.2.17.8.2. 3.3. 3.3.1. 3.3.1.1. 3.3.1.2. 3.3.2.1. 3.3.2.1. 3.3.2.4. 3.4.1.	Make(s):

3.4.3.1.1.	Pure electric: yes/no (¹)
3.4.3.1.2.	Pure fuel consuming: yes/no (1)
3.4.3.1.3.	Hybrid modes: yes/no (¹)
	(if yes, short description):
3.4.4.	Description of the energy storage device: (battery, capacitor, flywheel/generator)
3.4.4.1.	Make(s):
3.4.4.2.	Type(s):
3.4.4.3.	Identification number:
3.4.4.4.	Kind of electrochemical couple:
3.4.4.5.	Energy: (for battery: voltage and capacity Ah in 2 h, for capacitor: J,\ldots)
3.4.4.6.	Charger: on board/external/without (1)
3.4.5.	Electric motor (describe each type of electric motor separately)
3.4.5.1.	Make:
3.4.5.2.	Type:
3.4.5.3.	Primary use: traction motor/generator (1)
3.4.5.3.1.	When used as traction motor: single-/multimotors (number) (1):
3.4.5.4.	Maximum power: kW
3.4.5.5.	Working principle
	D
3.4.5.5.5.1	Direct current/alternating current/number of phases:
3.4.5.5.5.1 3.4.5.5.2.	Separate excitation/series/compound (¹)
3.4.5.5.2.	Separate excitation/series/compound (¹)
3.4.5.5.2. 3.4.5.5.3.	Separate excitation/series/compound (¹) Synchronous/asynchronous (¹)
3.4.5.5.2. 3.4.5.5.3. 3.4.6.	Separate excitation/series/compound (¹) Synchronous/asynchronous (¹) Control unit
3.4.5.5.2. 3.4.5.5.3. 3.4.6. 3.4.6.1.	Separate excitation/series/compound (¹) Synchronous/asynchronous (¹) Control unit Make(s):
3.4.5.5.2. 3.4.5.5.3. 3.4.6. 3.4.6.1. 3.4.6.2.	Separate excitation/series/compound (¹) Synchronous/asynchronous (¹) Control unit Make(s): Type(s):
3.4.5.5.2. 3.4.5.5.3. 3.4.6. 3.4.6.1. 3.4.6.2. 3.4.6.3.	Separate excitation/series/compound (¹) Synchronous/asynchronous (¹) Control unit Make(s): Type(s): Identification number:
3.4.5.5.2. 3.4.5.5.3. 3.4.6. 3.4.6.1. 3.4.6.2. 3.4.6.3.	Separate excitation/series/compound (¹) Synchronous/asynchronous (¹) Control unit Make(s): Type(s): Identification number: Power controller
3.4.5.5.2. 3.4.5.5.3. 3.4.6. 3.4.6.1. 3.4.6.2. 3.4.6.3. 3.4.7. 3.4.7.1.	Separate excitation/series/compound (¹) Synchronous/asynchronous (¹) Control unit Make(s): Type(s): Identification number: Power controller Make:
3.4.5.5.2. 3.4.5.5.3. 3.4.6. 3.4.6.1. 3.4.6.2. 3.4.6.3. 3.4.7. 3.4.7.1.	Separate excitation/series/compound (¹) Synchronous/asynchronous (¹) Control unit Make(s): Type(s): Identification number: Power controller Make: Type:
3.4.5.5.2. 3.4.5.5.3. 3.4.6. 3.4.6.1. 3.4.6.2. 3.4.6.3. 3.4.7. 3.4.7.1. 3.4.7.2.	Separate excitation/series/compound (¹) Synchronous/asynchronous (¹) Control unit Make(s): Type(s): Identification number: Power controller Make: Type: Identification number: Vehicle electric range km according to Annex 7 of Regu-
3.4.5.5.2. 3.4.5.5.3. 3.4.6. 3.4.6.1. 3.4.6.2. 3.4.6.3. 3.4.7. 3.4.7.1. 3.4.7.2. 3.4.7.3.	Separate excitation/series/compound (¹) Synchronous/asynchronous (¹) Control unit Make(s): Type(s): Identification number: Power controller Make: Type: Identification number: Vehicle electric range km according to Annex 7 of Regulation No 101):
3.4.5.5.2. 3.4.5.5.3. 3.4.6. 3.4.6.1. 3.4.6.2. 3.4.6.3. 3.4.7. 3.4.7.1. 3.4.7.2. 3.4.7.3. 3.4.8.	Separate excitation/series/compound (¹) Synchronous/asynchronous (¹) Control unit Make(s): Type(s): Identification number: Power controller Make: Type: Identification number: Vehicle electric range km according to Annex 7 of Regulation No 101): Manufacturer's recommendation for preconditioning: CO2 emissions/fuel consumption (°) (manufacturer's
3.4.5.5.2. 3.4.5.5.3. 3.4.6. 3.4.6.1. 3.4.6.2. 3.4.6.3. 3.4.7. 3.4.7.1. 3.4.7.2. 3.4.7.3. 3.4.9.	Separate excitation/series/compound (¹) Synchronous/asynchronous (¹) Control unit Make(s): Type(s): Identification number: Power controller Make: Type: Identification number: Vehicle electric range km according to Annex 7 of Regulation No 101): Manufacturer's recommendation for preconditioning: CO ₂ emissions/fuel consumption (°) (manufacturer's declared value)
3.4.5.5.2. 3.4.5.5.3. 3.4.6. 3.4.6.1. 3.4.6.2. 3.4.6.3. 3.4.7. 3.4.7.1. 3.4.7.2. 3.4.7.3. 3.4.8. 3.4.9. 3.5.	Separate excitation/series/compound (¹) Synchronous/asynchronous (¹) Control unit Make(s): Type(s): Identification number: Power controller Make: Type: Identification number: Vehicle electric range km according to Annex 7 of Regulation No 101): Manufacturer's recommendation for preconditioning: CO ₂ emissions/fuel consumption (°) (manufacturer's declared value) CO ₂ mass emissions

3.5.2.	Fuel consumption (provide details for each reference fuel tested)
3.5.2.1.	Fuel consumption (urban conditions): $1/100 \text{ km/m}^3/100 \text{ km}$ (1)
3.5.2.2.	Fuel consumption (extra-urban conditions): $1/100 \text{ km/m}^3/100 \text{ km (}^1\text{)}$
3.5.2.3.	Fuel consumption (combined): $1/100 \text{ km/m}^3/100 \text{ km (}^1\text{)}$
3.6.	Temperatures permitted by the manufacturer
3.6.1.	Cooling system
3.6.1.1.	Liquid cooling
	Maximum temperature at outlet: K
3.6.1.2.	Air cooling
3.6.1.2.1.	Reference point:
3.6.1.2.2.	Maximum temperature at reference point: K
3.6.2.	Maximum outlet temperature of the inlet intercooler: K
3.6.3.	Maximum exhaust temperature at the point in the exhaust pipe(s) adjacent to the outer flange(s) of the exhaust manifold or turbocharger: K
3.6.4.	Fuel temperature
	$Minimum: \dots \dots K - maximum: \dots \dots K$
	For diesel engines at injection pump inlet, for gas fuelled engines at pressure regulator final stage
3.6.5.	Lubricant temperature
	Minimum: K — maximum: K
3.6.6.	Fuel pressure
	Minimum: kPa — maximum: kPa
	At pressure regulator final stage, NG fuelled gas engines only.

3.7. Engine-driven equipment

Power absorbed by the auxiliaries needed for operating the engine as specified in and under the operation conditions of Directive 80/1269/EEC, Annex I, Section 5.1.1.

	Power absorbed (kW) at various engine speeds						
Equipment	Idle	Low speed	High speed	Speed A (*)	Speed B (*)	Speed C (*)	Ref. speed (**)
P(a) Auxiliaries needed for operating the engine (to be subtracted from measured engine power) see Appendix 1, Section 6.1.							

^(*) ESC test. (**) ETC test only.

3.8.	Lubrication system				
3.8.1.	Description of the system				
3.8.1.1.	Position of lubricant reservoir:				
3.8.1.2.	Feed system (by pump/injection into intake/mixing with fuel, etc.) (1)				
3.8.2.	Lubricating pump				
3.8.2.1.	Make(s):				
3.8.2.2.	Type(s):				
3.8.3.	Mixture with fuel				
3.8.3.1.	Percentage:				
3.8.4.	Oil cooler: yes/no (¹)				
3.8.4.1.	Drawing(s): or				
3.8.4.1.1.	Make(s):				
3.8.4.1.2.	Type(s):				
4.	TRANSMISSION (P)				
4.1.	Drawing of the transmission:				
4.2.	Type (mechanical, hydraulic, electric, etc.):				
4.2.1.	A brief description of the electrical/electronic components (if any):				
4.3.	Moment of inertia of engine flywheel:				
4.3.1.	Additional moment of inertia with no gear engaged:				
4.4.	Clutch				
4.4.1.	Type:				
4.4.2.	Maximum torque conversion:				
4.5.	Gearbox				
4.5.1.	Type (manual/automatic/CVT (continuously variable transmission)) (¹)				
4.5.2.	Location relative to the engine:				
4.5.3.	Method of control:				
4.6.	Gear ratios				
	Gear Internal gearbox ratios (ratios of engine to gearbox output shaft revolutions) Final drive ratio(s) (ratio of gearbox output shaft to driven wheel revolutions) Total gear ratios				
	Maximum for CVT (*)				
	1				
	2				
	3				

Minimum for CVT (*)

Reverse

^(*) Continuously variable transmission.

4.7.	Maximum vehicle design speed (in km/h) (4):
4.8.	Speedometer
4.8.1.	Method of operation and description of drive mechanism:
4.8.2.	Instrument constant:
4.8.3.	Tolerance of the measuring mechanism (pursuant to item 2.1.3 of Annex II to Directive 75/443/EEC):
4.8.4.	Overall transmission ratio (pursuant to item 2.1.2 of Annex II to Directive 75/443/EEC) or equivalent data:
4.8.5.	Diagram of the speedometer scale or other forms of display:
4.9.	Tachograph: yes/no (1)
4.9.1	Approval mark:
4.10.	Differential lock: yes/no/optional (1)
5.	AXLES
5.1.	Description of each axle:
5.2.	Make:
5.3.	Туре:
5.4.	Position of retractable axle(s):
5.5.	Position of loadable axle(s):
6.	SUSPENSION
6.1.	Drawing of the suspension arrangements:
6.2.	Type and design of the suspension of each axle or group of axles or wheel:
6.2.1.	Level adjustment: yes/no/optional (1)
6.2.2.	A brief description of the electrical/electronic components (if any):
6.2.3.	Air-suspension for driving axle(s): yes/no (1)
6.2.3.1.	Suspension of driving axle(s) equivalent to air-suspension: yes/no $({}^{1})$
6.2.3.2.	Frequency and damping of the oscillation of the sprung mass:
6.2.4.	Air-suspension for non-driving axle(s): yes/no (1)
6.2.4.1.	Suspension of non-driving axle(s) equivalent to airsuspension: yes/no $(^1)$
6.2.4.2.	Frequency and damping of the oscillation of the sprung mass:
6.3.	Characteristics of the springing parts of the suspension (design, characteristics of the materials and dimensions):
6.4.	Stabilisers: yes/no/optional (1)
6.5.	Shock absorbers: yes/no/optional (1)
6.6.	Tyres and wheels
6.6.1.	Tyre/wheel combination(s)
	(a) for tyres indicate size designation, load-capacity index, speed category symbol, rolling resistance in accordance with ISO 28580 (where applicable) (r);
	(b) for wheels indicate rim size(s) and off-set(s)
6.6.1.1.	Axles
66111	Axle 1:

6.6.1.1.2.	Axle 2:
	etc.
6.6.1.2.	Spare wheel, if any:
6.6.2.	Upper and lower limits of rolling radii
6.6.2.1.	Axle 1:
6.6.2.2.	Axle 2:
6.6.2.3.	Axle 3:
6.6.2.4.	Axle 4:
	etc.
6.6.3.	Tyre pressure(s) as recommended by the vehicle manufacturer: kPa
6.6.4.	Chain/tyre/wheel combination on the front and/or rear axle that is suitable for the type of vehicle, as recommended by the manufacturer:
6.6.5.	Brief description of temporary use spare unit (if any):
7.	STEERING
7.1.	Schematic diagram of steered axle(s) showing steering geometry:
7.2.	Transmission and control
7.2.1.	Type of steering transmission (specify for front and rear, if applicable):
7.2.2.	Linkage to wheels (including other than mechanical means; specify for front and rear, if applicable):
7.2.2.1.	A brief description of the electrical/electronic components (if any):
7.2.3.	Method of assistance (if any):
7.2.3.1.	Method and diagram of operation, make(s) and type(s):
7.2.4.	Diagram of the steering equipment as a whole, showing the position on the vehicle of the various devices influencing its steering behaviour:
7.2.5.	Schematic diagram(s) of the steering control(s):
7.2.6.	Range and method of adjustment (if any), of the steering control:
7.3.	Maximum steering angle of the wheels
7.3.1.	To the right: degrees; number of turns of the steering wheel (or equivalent data):
7.3.2.	To the left: degrees; number of turns of the steering wheel (or equivalent data):
8.	BRAKES
	(The following particulars, including means of identification, where applicable, are to be given)
8.1.	Type and characteristics of the brakes as defined in point 1.6 of Annex I to Council Directive 71/320/EEC (OJ L 205, 6.9.1971, p. 37) including details and drawings of the drums, discs, hoses make and type of shoe/pad assemblies and/or linings, effective braking areas, radius of drums, shoes or discs, mass of drums, adjustment devices, relevant parts of the axle(s) and suspension:
8.2.	Operating diagram, description and/or drawing of the braking system described in point 1.2 of Annex I to Directive

	71/320/EEC including details and drawings of the transmission and controls:
8.2.1.	Service braking system:
8.2.2.	Secondary braking system:
8.2.3.	Parking braking system:
8.2.4.	Any additional braking system:
8.2.5.	Break-away braking system:
8.3.	Control and transmission of trailer braking systems in vehicles designed to tow a trailer:
8.4.	Vehicle is equipped to tow a trailer with electric/pneumatic/hydraulic (1) service brakes: yes/no (1)
8.5.	Anti-lock braking system: yes/no/optional (1)
8.5.1.	For vehicles with anti-lock systems, description of system operation (including any electronic parts), electric block diagram, hydraulic or pneumatic circuit plan:
8.6.	Calculation and curves according to the Appendix to point 1.1.4.2 of the Appendix to Annex II to Directive 71/320/EEC or to the Appendix to Annex XI thereto, if applicable:
8.7.	Description and/or drawing of the energy supply, also to be specified for power-assisted braking systems:
8.7.1.	In the case of compressed-air braking systems, working pressure p2 in the pressure reservoir(s):
8.7.2.	In the case of vacuum braking systems, the initial energy level in the reservoir(s):
8.8.	Calculation of the braking system: Determination of the ratio between the total braking forces at the circumference of the wheels and the force applied to the braking control:
8.9.	Brief description of the braking system according to point 1.6 of the Addendum to Appendix 1 of Annex IX to Directive 71/320/EEC:
8.10.	If claiming exemptions from the Type I and/or Type II or Type III tests, state the number of the report in accordance with Appendix 2 of Annex VII to Directive 71/320/EEC:
8.11.	Particulars of the type(s) of endurance braking system(s):
9.	BODYWORK
9.1.	Type of bodywork using the codes defined in Part C of Annex II:
9.2.	Materials used and methods of construction:
9.3.	Occupant doors, latches and hinges
9.3.1.	Door configuration and number of doors:
9.3.1.1.	Dimensions, direction and maximum angle of opening:
9.3.2.	Drawing of latches and hinges and of their position in the doors:
9.3.3.	Technical description of latches and hinges:
9.3.4.	Details, including dimensions, of entrances, steps and necessary handles where applicable:
9.4.	Field of vision
9.4.1.	Particulars of the primary reference marks in sufficient detail to enable them to be readily identified and the position of each in relation to the others and to the R-point to be verified:

9.4.2.	Drawing(s) or photograph(s) showing the location of component parts within the 180° forward field of vision:
9.5.	Windscreen and other windows
9.5.1.	Windscreen
9.5.1.1.	Materials used:
9.5.1.2.	Method of mounting:
9.5.1.3.	Angle of inclination:
9.5.1.4.	Type-approval number(s):
9.5.1.5.	Windscreen accessories and the position in which they are fitted together with a brief description of any electrical/electronic components involved:
9.5.2.	Other windows
9.5.2.1.	Materials used:
9.5.2.2.	Type-approval number(s):
9.5.2.3.	A brief description of the electrical/electronic components (if any) of the window lifting mechanism:
9.5.3.	Opening roof glazing
9.5.3.1.	Materials used:
9.5.3.2.	Type-approval number(s):
9.5.4.	Other glass panes
9.5.4.1.	Materials used:
9.5.4.2.	Type-approval number(s):
9.6.	Windscreen wiper(s)
9.6.1.	Detailed technical description (including photographs or drawings):
9.7.	Windscreen washer
9.7.1.	Detailed technical description (including photographs or drawings) or, if approved as separate technical unit, type-approval number:
9.8.	Defrosting and demisting
9.8.1.	Detailed technical description (including photographs or drawings):
9.8.2.	Maximum electrical consumption: kW
9.9.	Devices for indirect vision
9.9.1.	Rear-view mirrors, stating for each mirror:
9.9.1.1.	Make:
9.9.1.2.	Type-approval mark:
9.9.1.3.	Variant:
9.9.1.4.	Drawing(s) for the identification of the mirror showing the position of the mirror relative to the vehicle structure:
9.9.1.5.	Details of the method of attachment including that part of the vehicle structure to which it is attached:
9.9.1.6.	Optional equipment which may affect the rearward field of vision:

9.9.1.7.	A brief description of the electronic components (if any) of the adjustment system:
9.9.2.	Devices for indirect vision other than mirrors:
9.9.2.1.	Type and characteristics (such as a complete description of the device):
9.9.2.1.1.	In the case of a camera-monitor device, the detection distance (mm), contrast, luminance range, glare correction, display performance (black and white/colour), image repetition frequency, luminance reach of the monitor:
9.9.2.1.2.	Sufficiently detailed drawings to identify the complete device, including installation instructions; the position for the EC type-approval mark has to be indicated on the drawings.
9.10.	Interior arrangement
9.10.1.	Interior protection for occupants
9.10.1.1.	Layout drawing or photographs showing the position of the attached sections or views:
9.10.1.2.	Photograph or drawing showing the reference zone including the exempted area referred to in point 2.3.1 of Annex I to Council Directive 74/60/EEC (OJ L 38, 11.2.1974, p. 2):
9.10.1.3.	Photographs, drawings and/or an exploded view of the interior fittings, showing the parts in the passenger compartment and the materials used (with the exception of interior rear view mirrors), arrangement of controls, roof and opening roof, backrest, seats and the rear part of seats:
9.10.2.	Arrangement and identification of controls, tell-tales and indicators
9.10.2.1.	Photographs and/or drawings of the arrangement of symbols and controls, tell-tales and indicators:
9.10.2.2.	Photographs and/or drawings of the identification of controls, tell-tales and indicators and of the vehicle parts referred to in Annex II and III of Directive 78/316/EEC where relevant:
9.10.2.3.	Summary table
	The vehicle is equipped with the following controls, indicators and tell-tales pursuant to Annexes II and III to Directive 78/316/EEC

Controls, tell-tales and indicators for which, when fitted, identification is mandatory, and symbols to be used for that purpose

Symbol No	Device	Control/in- dicator available (*)	Identified by symbol (*)	Where (**)	Tell-tale available (*)	Identified by symbol (*)	Where (**)
1	Master light						
2	Dipped-beam headlamps						
3	Main-beam headlamps						
4	Position (side) lamps						
5	Front fog lamps						
6	Rear fog lamp						
7	Headlamp levelling device						
8	Parking lamps						

Symbol No	Device	Control/in- dicator available (*)	Identified by symbol (*)	Where (**)	Tell-tale available (*)	Identified by symbol (*)	Where (**)
9	Direction indi- cators						
10	Hazard warning						
11	Windscreen wiper						
12	Windscreen washer						
13	Windscreen wiper and washer						
14	Headlamp cleaning device						
15	Windscreen demisting and defrosting						
16	Rear window demisting and defrosting						
17	Ventilating fan						
18	Diesel pre-heat						
19	Choke						
20	Brake failure						
21	Fuel level						
22	Battery charging condition						
23	Engine coolant temperature						

(*) x = yes — = no or not separately available

o = optional.

(**) d = directly on control, indicator or tell-tale c = in close vicinity.

Controls, tell-tales and indicators for which, when fitted, identification is optional, and symbols which shall be used if they are to be identified

Symbol No	Device	Control/in- dicator available (*)	Identified by symbol (*)	Where (**)	Tell-tale available (*)	Identified by symbol (*)	Where (**)
1	Parking brake						
2	Rear window wiper						
3	Rear window washer						
4	Rear window wiper and washer						
5	Intermittent windscreen wiper						
6	Audible warning device (horn)						

Symbol No	Device	Control/in- dicator available (*)	Identified by symbol (*)	Where (**)	Tell-tale available (*)	Identified by symbol (*)	Where (**)
7	Front hood (bonnet)						
8	Rear hood (boot)						
9	Seat-belt						
10	Engine oil pressure						
11	Unleaded petrol						

(*) x = yes — = no or not separately available o = optional.

 $\begin{array}{rcl} (**) \ d & = \ directly \ on \ control, \ indicator \ or \ tell-tale \\ c & = \ in \ close \ vicinity. \end{array}$

9.10.3.	Seats
9.10.3.1.	Number of seating positions (s):
9.10.3.1.1.	Location and arrangement:
9.10.3.2.	Seat(s) designated for use only when the vehicle is stationary:
9.10.3.3.	Mass:
9.10.3.4.	Characteristics: for seats not type-approved as components, description and drawings of
9.10.3.4.1.	The seats and their anchorages:
9.10.3.4.2.	The adjustment system:
9.10.3.4.3.	The displacement and locking systems:
9.10.3.4.4.	The seat-belt anchorages (if incorporated in the seat structure):
9.10.3.4.5.	The parts of the vehicle used as anchorages:
9.10.3.5.	Coordinates or drawing of the R-point (t)
9.10.3.5.1.	Driver's seat:
9.10.3.5.2.	All other seating positions:
9.10.3.6.	Design torso angle
9.10.3.6.1.	Driver's seat:
9.10.3.6.2.	All other seating positions:
9.10.3.7.	Range of seat adjustment
9.10.3.7.1.	Driver's seat:
9.10.3.7.2.	All other seating positions:
9.10.4.	Head restraints
9.10.4.1.	$Type(s) \ of \ head \ restraints: \ integrated/detachable/separate \ (^1)$
9.10.4.2.	Type-approval number(s), if available:
9.10.4.3.	For head restraints not yet approved
9.10.4.3.1.	A detailed description of the head restraint, specifying in particular the nature of the padding material or materials and, where applicable, the position and specifications of the braces and anchorage pieces for the type of seat for which approval is sought:

9.10.4.3.2.	In the case of a 'separate' head restraint					
9.10.4.3.2.1.	A detailed description of the structural zone to which the head restraint is intended to be fixed:					
9.10.4.3.2.2.	Dimensional drawings of the characteristic parts of the structure and the head restraint:					
9.10.5.	Heating systems for the passenger compartment					
9.10.5.1.	A brief description of the vehicle type with regard to the heating system if the heating system uses the heat of the engine cooling fluid:					
9.10.5.2.	A detailed description of the vehicle type with regard to the heating if the cooling air or the exhaust gases of the engine are used as heat source, including:					
9.10.5.2.1.	Layout drawing of the heating system showing its position in the vehicle:					
9.10.5.2.2.	Layout drawing of the heat exchanger for heating systems using the exhaust gases for heating, or of the parts where the heat exchange takes place (for heating systems using the engine cooling air for heating):					
9.10.5.2.3.	Sectional drawing of the heat exchanger or the parts respectively where the heat exchange takes place indicating the thickness of the wall, used materials and characteristics of the surface:					
9.10.5.2.4.	Specifications shall be given for further important components of the heating system such as, for example, the heater fan, with regard to their method of construction and technical data:					
9.10.5.3.	A brief description of the vehicle type with regard to the combustion heating system and the automatic control:					
9.10.5.3.1.	Layout drawing of the combustion heater, the air inlet system, the exhaust system, the fuel tank, the fuel supply system (including the valves) and the electrical connections showing their positions in the vehicle.					
9.10.5.4.	Maximum electrical consumption: kW					
9.10.6.	Components influencing the behaviour of the steering mechanism in the event of an impact					
9.10.6.1.	A detailed description, including photograph(s) and/or drawing(s), of the vehicle type with respect to the structure, the dimensions, the lines and the constituent materials of that part of the vehicle forward of the steering control, including those components designed to contribute to the absorption of energy in the event of an impact against the steering control:					
9.10.6.2.	Photograph(s) and/or drawing(s) of vehicle components other than those described in 9.10.6.1 as identified by the manufacturer in agreement with the technical service, as contributing to the behaviour of the steering mechanism in case of impact:					
9.10.7.	Burning behaviour of materials used in the interior construction of certain categories of motor vehicles					
9.10.7.1.	$\label{eq:material} Material(s) \ used \ for \ the \ interior \ lining \ of \\ the \ roof$					
9.10.7.1.1.	Component type-approval number(s), if available:					
9.10.7.1.2.	For materials not approved					
9.10.7.1.2.1.	Base material(s)/designation:/					
9.10.7.1.2.2.	Composite/single (1) material, number of layers (1):					
9.10.7.1.2.3.	Type of coating (1):					

9.10.7.1.2.4.	Maximum/minimum thickness:/ mm
9.10.7.2.	Material(s) used for the rear and side walls
9.10.7.2.1.	Component type-approval number(s), if available:
9.10.7.2.2.	For materials not approved
9.10.7.2.2.1.	Base material(s)/designation:/
9.10.7.2.2.2.	Composite/single (¹) material, number of layers (¹):
9.10.7.2.2.3.	Type of coating (1):
9.10.7.2.2.4.	Maximum/minimum thickness:/ mm
9.10.7.3.	Material(s) used for the floor
9.10.7.3.1.	Component type-approval number(s), if available:
9.10.7.3.2.	For materials not approved
9.10.7.3.2.1.	Base material(s)/designation:/
9.10.7.3.2.2.	Composite/single (¹) material, number of layers (¹):
9.10.7.3.2.3.	Type of coating (1):
9.10.7.3.2.4.	Maximum/minimum thickness:/ mm
9.10.7.4.	$\label{eq:material} Material(s) \ used \ for \ the \ upholstery \ of \ the \\ seats$
9.10.7.4.1.	Component type-approval number(s), if available:
9.10.7.4.2.	For materials not approved
9.10.7.4.2.1.	Base material(s)/designation:/
9.10.7.4.2.2.	Composite/single (¹) material, number of layers (¹):
9.10.7.4.2.3.	Type of coating (1):
9.10.7.4.2.4.	Maximum/minimum thickness:/ mm
9.10.7.5.	$\label{eq:material} \begin{tabular}{ll} Material(s) & used for the heating and ventilation pipes \end{tabular}$
9.10.7.5.1.	Component type-approval number(s), if available:
9.10.7.5.2.	For materials not approved
9.10.7.5.2.1.	Base material(s)/designation:/
9.10.7.5.2.2.	Composite/single (¹) material, number of layers (¹):
9.10.7.5.2.3.	Type of coating (1):
9.10.7.5.2.4.	Maximum/minimum thickness:/mm
9.10.7.6.	Material(s) used for luggage racks
9.10.7.6.1.	Component type-approval number(s), if available:
9.10.7.6.2.	For materials not approved
9.10.7.6.2.1.	Base material(s)/designation:/
9.10.7.6.2.2.	Composite/single (¹) material, number of layers (¹):
9.10.7.6.2.3.	Type of coating (1):
9.10.7.6.2.4.	Maximum/minimum thickness:/ mm
9.10.7.7.	Material(s) used for other purposes
9.10.7.7.1.	Intended purposes:
9.10.7.7.2.	Component type-approval number(s), if available:
9.10.7.7.3.	For materials not approved
9.10.7.7.3.1.	Base material(s)/designation:/

9.10.7.7.3.2.	Composite/single (¹) material, number of layers (¹):				
9.10.7.7.3.3.	Type of coating (1):				
9.10.7.7.3.4.	Maximum/minimum thickness:/ mm				
9.10.7.8.	Components approved as complete devices (seats, separation walls, luggage racks, etc.)				
9.10.7.8.1.	Component type-approval number(s):				
9.10.7.8.2.	For the complete device: seat, separation wall, luggage racks, etc. $(^1)$				
9.10.8	Gas used as refrigerant in the air-conditioning system:				
9.10.8.1	The air-conditioning system is designed to contain fluorinated greenhouse gases with global warming potential higher than 150: yes/no $(^1)$				
9.10.8.2.	If yes, fill in the following sections				
9.10.8.2.1.	Drawing and brief description of the air-conditioning system, including the reference or part number and material of the leak components;				
9.10.8.2.2.	Leakage of the air-conditioning system				
9.10.8.2.4.	Reference or part number and material of the components of the system and information about the test (e.g. test report number, approval number, etc.):				
9.10.8.3.	Overall leakage in g/year of the entire system:				
9.11.	External projections				
9.11.1.	General arrangement (drawing or photographs) indicating the position of the attached sections and views:				
9.11.2.	Drawings and/or photographs, for example, and where relevant, of the door and window pillars, air-intake grilles, radiator grille, windscreen wipers, rain gutter channels, handles, slide rails, flaps, door hinges and locks, hooks, eyes, decorative trim, badges, emblems and recesses and any other external projections and parts of the exterior surface which can be regarded as critical (e.g. lighting equipment). If the parts listed in the previous sentence are not critical, for documentation purposes they may be replaced by photographs, accompanied if necessary by dimensional details and/or text:				
9.11.3.	Drawings of parts of the external surface in accordance with Annex I, item 6.9.1 to Directive 74/483/EEC:				
9.11.4.	Drawing of bumpers:				
9.11.5.	Drawing of the floor line:				
9.12.	Safety belts and/or other restraint systems				
9.12.1.	Number and position of safety belts and restraint systems and seats on which they can be used				

(L = left-hand side,	R = right-hand	side, $C = centre$
----------------------	----------------	--------------------

		Complete EC type- approval mark	Variant, if applicable	Belt adjustment device for height (indicate yes/no/optional)
	L			
First row of seats	C			
	R			

(L = left-hand side, R = right-hand side, C = centre)

	Complete EC type- approval mark	Variant, if applicable	Belt adjustment device for height (indicate yes/no/optional)
(L			
Second row of seats (*)			
R			

^(*) The table may be extended as necessary for vehicles with more than two rows of seats or if there are more than three seats across the width of the vehicle.

9.12.2. Nature and position of supplementary restraint systems (indicate yes/no/optional)

(L = left-hand side, R = right-hand side, C = centre)

		Front airbag	Side airbag	Belt pre-loading device
	L			
First row of seats	С			
	R			
	L			
Second row of seats (*)	С			
	R			

^(*) The table may be extended as necessary for vehicles with more than two rows of seats or if there are more than three seats across the width of the vehicle

- 9.12.3. Number and position of safety belt anchorages and proof of compliance with Directive 76/115/EEC, (i.e. type-approval number or test report):
- 9.12.4. A brief description of the electrical/electronic components (if any):

9.13. Safety belt anchorages

- 9.13.2. Drawings of the belt anchorages and parts of the vehicle structure where they are attached (with the material indication):
- 9.13.3. Designation of the types (") of safety belt authorised for fitting to the anchorages with which the vehicle is equipped

			Anchorage	e location
			Vehicle structure	Seat structure
First row of seats				
Right-hand seat	Lower anchorages Upper anchorages	{ outboard inboard		
Centre seat	Lower anchorages Upper anchorages	{ right left		

9.13.4.

9.14.

9.14.1.9.14.2.9.14.3.

9.14.4.9.14.5.9.14.6.9.14.7.

9.15.9.15.0.9.15.1.

9.15.2.

9.16.

9.16.1.

Wheel guards

Brief description of the vehicle with regard to its wheel guards:

			Anchorage location	
			Vehicle structure	Seat structure
Left-hand seat	Lower anchorages Upper anchorages	{ outboard inboard		
Second row of sear	ts (*)			
Right-hand seat	Lower anchorages Upper anchorages	{ outboard inboard		
Centre seat	Lower anchorages Upper anchorages	{ right left		
Left-hand seat	Lower anchorages Upper anchorages	{ outboard inboard		
anchorage is locate energy dissipating				
Space for mounti where appropria				
where appropria applicable)	nte, drawings n	nay be used	where	
where appropria applicable) Height above road	ate, drawings n	nay be used	where 	
where appropria applicable)	surface, upper edg surface, lower edg stre line from the lo	ge:ge: ongitudinal median	where plane	
where appropria applicable) Height above road Height above road Distance of the cen of the vehicle:	surface, upper edg surface, lower edg stre line from the lo	ge:pngitudinal median	where	
where appropria applicable) Height above road Height above road Distance of the cen	surface, upper edgesurface, lower edgestre line from the left vehicle edge:	ge:ge: ongitudinal median	where	
where appropria applicable) Height above road Height above road Distance of the cen of the vehicle: Distance from the	surface, upper edgesurface, lower edgetre line from the lower edge: a x width):	ge:ge: ongitudinal median	where	
where appropria applicable) Height above road Height above road Distance of the cen of the vehicle: Distance from the Dimensions (length	surface, upper edgesurface, lower edgetre line from the local left vehicle edge: a x width):	nay be used ge: pongitudinal median al:	where	
where appropria applicable) Height above road Height above road Distance of the cen of the vehicle: Distance from the Dimensions (length Inclination of the page 1)	surface, upper edgesurface, lower edgestre line from the lower edges at which with the left vehicle edges at x width):	nay be used ge: pongitudinal median al:	where	
where appropria applicable) Height above road Height above road Distance of the cen of the vehicle: Distance from the Dimensions (length Inclination of the p	surface, upper edgesurface, lower edgestre line from the local left vehicle edge: a x width):	nay be used ge: pongitudinal median al:	where	
where appropria applicable) Height above road Height above road Distance of the cen of the vehicle: Distance from the Dimensions (length Inclination of the part Angle of visibility Rear under-run p Presence: yes/no/in Drawing of the veprotection, i.e. draposition and mount	surface, upper edgesurface, lower edgestre line from the local left vehicle edges in x width):	nay be used ge: ge: ongitudinal median al: plane: to the rear und icle and/or chassis st rear axle, draws the rear und ction is not a s show that the re	where plane plane with ing of ier-run special quired	

9.16.2.	Detailed drawings of the wheel guards and their position on the vehicle showing the dimensions specified in Figure 1 of Annex I to Directive 78/549/EEC and taking account of the extremes of tyre/wheel combinations:	
9.17.	Statutory plates	
9.17.1.	Photographs and/or drawings of the locations of the statutory plates and inscriptions and of the vehicle identification number:	
9.17.2.	Photographs and/or drawings of the statutory plate and inscriptions (completed example with dimensions):	
9.17.3.	Photographs and/or drawings of the vehicle identification number (completed example with dimensions):	
9.17.4.	Manufacturer's declaration of compliance with the requirements set out in point 3.1.1.1 of Annex to Council Directive 76/114/EEC (OJ L 24, 30.1.1976, p. 1)	
9.17.4.1.	The meaning of characters in the second section and, if applicable, in the third section used to comply with the requirements of section 5.3 of ISO Standard 3779-1983 shall be explained:	
9.17.4.2.	If characters in the second section are used to comply with the requirements of section 5.4 of ISO Standard 3779-1983 these characters shall be indicated:	
9.18.	Radio interference/electromagnetic compatibility	
9.18.1.	Description and drawings/photographs of the shapes and constituent materials of the part of the body forming the engine compartment and the part of the passenger compartment nearest to it:	
9.18.2.	Drawings or photographs of the position of metal components housed in the engine compartment (e.g. heating appliances, spare wheel, air filter, steering mechanism, etc.):	
9.18.3.	Table and drawing of radio-interference control equipment: .	
9.18.4.	Particulars of the nominal value of the direct current resistance, and, in the case of resistive ignition cables, of their nominal resistance per metre:	
9.19.	Lateral protection	
9.19.0.	Presence: yes/no/incomplete (1)	
9.19.1.	Drawing of the vehicle parts relevant to the lateral protection, i.e. drawing of the vehicle and/or chassis with position and mounting of the axle(s), drawing of the mountings and/or the fittings of lateral protection device(s). If the lateral protection is achieved without lateral protection device(s) the drawing shall clearly show that the required dimensions are met:	
9.19.2.	In the case of lateral protection device(s), full description and/or drawing of such device(s) (including mountings and fittings) or its/their component type-approval number(s):	
9.20.	Spray-suppression system	
9.20.0.	Presence: yes/no/incomplete (1)	
9.20.1.	Brief description of the vehicle with regard to its spray- suppression system and the constituent components:	
9.20.2.	Detailed drawings of the spray-suppression system and its position on the vehicle showing the dimensions specified in the figures in Annex III to Directive 91/226/EEC and taking account of the extremes of tyre/wheel combinations:	
9.20.3.	Type-approval number(s) of spray-suppression device(s), if available:	

▼M1

9.21. Side-impact resistance

9.22. Front under-run protection

- 9.22.0. Presence: yes/no/incomplete (1)
- 9.22.1. Drawing of the vehicle parts relevant to the front under-run protection, i.e. drawing of the vehicle and/or chassis with position and mounting and/or fitting of the front under-run protection. If the under-run protection is no special device, the drawing shall clearly show that the required dimensions are met:
- 9.22.2. In the case of special device, full description and/or drawing of the front under-run protection (including mountings and fittings), or, if approved as a separate technical unit, type-approval number:

9.23. Pedestrian protection

9.23.1. A detailed description, including photographs and/or drawings, of the vehicle with respect to the structure, the dimensions, the relevant reference lines and the constituent materials of the frontal part of the vehicle (interior and exterior), including detail of any active protection system installed.

▼M2

9.24. Frontal protection systems

- 9.24.1. General arrangement (drawings or photographs) indicating the position and attachment of the frontal protection systems:
- 9.24.2. Drawings and/or photographs, where relevant, of air intake grilles, radiator grille, decorative trim, badges, emblems and recesses and any other external projections and parts of the exterior surface which can be regarded as critical (e.g. lighting equipment). If the parts listed in the first sentence are not critical, for documentation purposes they may be replaced by photographs, accompanied if necessary by dimensional details and/or text:
- 9.24.3. Complete details of fittings required and full instructions, including torque requirements, for fitting:
- 9.24.4. Drawing of bumpers:
- 9.24.5. Drawing of the floor line at the vehicle front end:

▼<u>M1</u>

10. LIGHTING AND LIGHT SIGNALLING DEVICES

- 10.2. Drawing of the position of lighting and light signalling devices:
- 10.3. For every lamp and reflector specified in Council Directive 76/756/EEC (OJ L 262, 27.9.1976, p. 1) supply the following information (in writing and/or by diagram)
- 10.3.1. Drawing showing the extent of the illuminating surface:
- 10.3.2. Method used for the definition of the apparent surface in accordance with paragraph 2.10 of UNECE Regulation No 48 (OJ L 137, 30.5.2007, p. 1):
- 10.3.3. Axis of reference and centre of reference:

10.3.4.	Method of operation of concealable lamps:		
10.3.5.	Any specific mounting and wiring provisions:		
10.4.	Dipped beam lamps: normal o paragraph 6.2.6.1 of UNECE Res		
10.4.1.	Value of initial adjustment:		
10.4.2.	Location of indication:		
10.4.3.	Description/drawing (1) and type of headlamp levelling device (e.g. automatic, stepwise manually adjustable, continuously manually adjustable):	Applicable only for vehicles with headlamp	
10.4.4.	Control device:	levelling device	
10.4.5.	Reference marks:		
10.4.6.	Marks assigned for loading conditions:		
10.5.	A brief description of electrical/electronic components other than lamps (if any):		
11.	CONNECTIONS BETWEEN TOWING VEHICLES AND TRAILERS AND SEMI-TRAILERS		
11.1.	Class and type of the coupling device(s) fitted or to be fitted:		
11.2.	Characteristics D, U, S and V of the coupling device(s) fitted or minimal characteristics D, U, S and V of the coupling device(s) to be fitted:		
11.3.	Instructions for attachment of the coupling type to the vehicle and photographs or drawings of the fixing points at the vehicle as stated by the manufacturer; additional information, if the use of the coupling type is restricted to certain variants or versions of the vehicle type:		
11.4.	Information of the fitting of special towing brackets or mounting plates:		
11.5.	Type-approval number(s):		
12.	MISCELLANEOUS		
12.1.	Audible warning device(s)		
12.1.1.	Location, method of affixing, placement and orientation of the device(s), with dimensions:		
12.1.2.	Number of device(s):		
12.1.3.	Type-approval number(s):		
12.1.4.	Electrical/pneumatic (1) circuit diagram:		
12.1.5.	Rated voltage or pressure:		
12.1.6.	Drawing of the mounting device:		
12.2.	Devices to prevent unauthorised use of the vehicle		
12.2.1.	Protective device		
12.2.1.1.	A detailed description of the vehicle type with regard to the arrangement and design of the control or of the unit on which the protective device acts:		
12.2.1.2.	Drawings of the protective device vehicle:		
12.2.1.3.	A technical description of the de	vice:	
12.2.1.4.	Details of the lock combinations	used:	
12.2.1.5.	Vehicle immobiliser		

12.2.1.5.1.	Type-approval number, if available:				
12.2.1.5.2.	For immobilisers not yet ap	proved			
12.2.1.5.2.1.	A detailed technical description of the vehicle immobiliser and of the measures taken against inadvertent activation:				
12.2.1.5.2.2.	The system(s) on which the vehicle immobiliser acts:				
12.2.1.5.2.3.	Number of effective intercha	Number of effective interchangeable codes, if applicable:			
12.2.2.	Alarm system (if any)				
12.2.2.1.	Type-approval number, if av	vailable:			
12.2.2.2.	For alarm systems not yet a	approved			
12.2.2.2.1.	A detailed description of the alarm system and of the vehicle parts related to the alarm system installed:				
12.2.2.2.	A list of the main compone	ents comprising the alarm s	ystem:		
12.2.3.	A brief description of the elany):	-	*		
12.3.	Towing device(s)				
12.3.1.	Front: Hook/eye/other (1)				
12.3.2.	Rear: Hook/eye/other/none (¹)				
12.3.3.	Drawing or photograph of the chassis/area of the vehicle body showing the position, construction and mounting of the towing device(s):				
12.4.	Details of any non-engine related devices designed to influence fuel consumption (if not covered by other items):				
12.5.	Details of any non-engine related devices designed to reduce noise (if not covered by other items):				
12.6.	Speed limitation devices				
12.6.1.	Manufacturer(s):				
12.6.2.	Type(s):				
12.6.3.	Type-approval number(s), if	available:			
12.6.4.	Speed or range of speeds at which the speed limitation may be set: km/h				
12.7.	Table of installation and use (s), if applicable:				
	Frequency bands (Hz)	Maximum output power (W)	Antenna position at vehicle, specific cond for installation and/or use		
	·				

Frequency bands (Hz)	Maximum output power (W)	Antenna position at vehicle, specific conditions for installation and/or use

The applicant for type-approval shall also supply, where appropriate:

Appendix 1

A list containing make and type of all electrical and/or electronic components concerned by Commission Directive 72/245/EEC (OJ L 152, 6.7.1972, p. 15).

Appendix 2

Schematics or drawing of the general arrangement of electrical and/or electronic components concerned by Directive 72/245/EEC and the general wiring harness arrangement.

Appendix 3

Description of vehicle chosen to represent the type

Body style:

Left- or right-hand drive (1)

	Wheelbase:
	Appendix 4
	Relevant test report(s) supplied by the manufacturer or approved/recognised laboratories for the purpose of drawing up the type-approval certificate
12.7.1.	Vehicle equipped with a 24 GHz short-range radar equipment: yes/no $(\sp{1})$
13.	SPECIAL PROVISIONS FOR BUSES AND COACHES
13.1.	Class of vehicle: Class I/Class III/Class A/Class B (¹)
13.1.1.	Type-approval number of bodywork approved as a separate technical unit:
13.1.2.	Chassis types where the type-approved bodywork can be installed (manufacturer(s), and types of incomplete vehicle):
13.2.	Area for passengers (m ²)
13.2.1.	Total (S ₀):
13.2.2.	Upper deck (S _{0a}) (1):
13.2.3.	Lower deck (S _{0b}) (1):
13.2.4.	For standing passengers (S_1) :
13.3.	Number of passengers (seated and standing)
13.3.1.	Total (N):
13.3.2.	Upper deck (N _a) (¹):
13.3.3.	Lower deck (N _b) (1):
13.4.	Number of passengers seated
13.4.1.	Total (A):
13.4.2.	Upper deck (A _a) (1):
13.4.3.	Lower deck (A _b) (1):
13.4.4.	Number of wheelchair positions for category \mathbf{M}_2 and \mathbf{M}_3 vehicles:
13.5.	Number of service doors:
13.6.	Number of emergency exits (doors, windows, escape hatches, intercommunication staircase and half staircase):
13.6.1.	Total:
13.6.2.	Upper deck (1):
13.6.3.	Lower deck (1):
13.7.	Volume of luggage compartments (m³):
13.8.	Area of luggage transportation on the roof (m ²):
13.9.	Technical devices facilitating the access to vehicles (e.g. ramp, lifting platform, kneeling system), if fitted:
13.10.	Strength of superstructure
13.10.1.	Type-approval number, if available:
13.10.2.	For superstructures not yet approved
13.10.2.1.	Detailed description of the superstructure of the vehicle type including its dimensions, configuration and constituent materials and its attachment to any chassis frame:

13.10.2.2.	Drawings of the vehicle and those parts of its interior arrangement which have an influence on the strength of the superstructure or on the residual space:
13.10.2.3.	Position of centre of gravity of the vehicle in running order in the longitudinal, transverse and vertical directions:
13.10.2.4.	Maximum distance between the centre lines of the outboard passenger seats:
13.11.	Points of Directive 2001/85/EC of the European parliament and of the Council (OJ L 42, 13.2.2002, p. 1) to be accomplished and demonstrated for this technical unit:
14.	SPECIAL PROVISIONS FOR VEHICLES INTENDED FOR THE TRANSPORT OF DANGEROUS GOODS
14.1.	Electrical equipment according to Council Directive 94/55/EC (OJ L 319, 12.12.1994, p. 1)
14.1.1.	Protection against overheating of conductors:
14.1.2.	Type of circuit breaker:
14.1.3.	Type and operation of battery master switch:
14.1.4.	Description and location of safety barrier for tachograph:
14.1.5.	Description of permanently energised installations. Indicate the EN standard applied:
14.1.6.	Construction and protection of electrical installation situated to the rear of the driver's compartment:
14.2.	Prevention of fire risks
14.2.1.	Type of not readily flammable material in the driver's compartment:
14.2.2.	Type of heat shield behind the driver's compartment (if applicable):
14.2.3.	Position and heat protection of engine:
14.2.4.	Position and heat protection of the exhaust system:
14.2.5.	Type and design of the endurance braking systems heat protection:
14.2.6.	Type, design and position of combustion heaters:
14.3.	Special requirements for bodywork, if any, according to Directive $94/55/EC$
14.3.1.	Description of measures to comply with the requirements for Type EX/II and Type EX/III vehicles:
14.3.2.	In the case of Type EX/III vehicles, resistance against heat from the outside:
15.	REUSABILITY, RECYCLABILITY AND RECOVERABILITY
15.1.	Version to which the reference vehicle belongs:
15.2.	Mass of the reference vehicle with bodywork or mass of the chassis with cab, without bodywork and/or coupling device if the manufacturer does not fit the bodywork and/or coupling device (including liquids, tools, spare wheel, if fitted) without driver:
15.3.	Mass of materials of the reference vehicle:
15.3.1.	Mass of material taken into account at the pre-treatment step (°):
15.3.2.	Mass of the material taken into account at the dismantling step (°):

15.3.3.	Mass of material taken into account at the non-metallic resiductreatment step, considered as recyclable (v):
15.3.4.	Mass of material taken into account at the non-metallic resiductreatment step, considered as energy recoverable (°):
15.3.5.	Materials breakdown (v):
15.3.6.	Total mass of materials, which are reusable and/or recyclable
15.3.7.	Total mass of materials, which are reusable and/or recoverable:
15.4.	Rates
15.4.1.	Recyclability rate 'R _{cyc} ' (%):
15.4.2.	Recoverability rate 'R _{cov} ' (%):
16.	ACCESS TO VEHICLE REPAIR AND MAINTENANCE INFORMATION
16.1.	Address of principal website for access to vehicle repair and maintenance information:
16.1.1.	Date from which it is available (no later than 6 months from the date of type-approval):
16.2.	Terms and conditions of access to website:
16.3.	Format of the vehicle repair and maintenance information accessible through website:

Explanatory notes

- Delete where not applicable (there are cases where nothing needs to be deleted when more than one entry is applicable).
- (2) Specify the tolerance.
- (3) Please fill in here the upper and lower values for each variant.
- (4) Only for the purpose of definition of off-road vehicles.
- (5) Set out in such a way as to make the actual value clear for each technical configuration of the vehicle type.
- (6) Vehicles can be fuelled with both petrol and a gaseous fuel but, where the petrol system is fitted for emergency purposes or starting only and of which the petrol tank cannot contain more than 15 litres of petrol, will be regarded for the test as vehicles which can only run a gaseous fuel.
- (a) If a part has been type-approved, that part need not be described if reference is made to such approval. Similarly, a part need not be described if its construction is clearly apparent from the attached diagrams or drawings. For each item for which drawings or photographs shall be attached, give numbers of the corresponding attached documents.
- (b) If the means of identification of type contains characters not relevant to describe the vehicle, component or separate technical unit types covered by this information document, such characters shall be represented in the documentation by the symbol '?' (e.g. ABC??123??).
- (c) Classified according to the definitions set out in Part A of Annex II.
- (d) Designation according to EN 10027-1: 2005. If that is not possible, the following information shall be provided:
 - description of the material,
 - yield point,
 - ultimate tensile stress,
 - elongation (in %),
 - Brinell hardness.
- (e) 'Forward control' as defined in point 2.7 of Annex I to Council Directive 74/297/EEC (OJ L 165, 20.6.1974, p. 16).
- (f) Standard ISO 612: 1978 Road vehicles Dimensions of motor vehicles and towed vehicles — terms and definitions.
- (g) Standard ISO 612: 1978 Road vehicles Dimensions of motor vehicles and towed vehicles — terms and definitions.
- (g1) Motor vehicle and drawbar trailer: term No 6.4.1.

Semi-trailer and centre-axle trailer: term No 6.4.2.

Note:

In the case of a centre-axle trailer, the axis of the coupling shall be considered as the foremost axle.

- (g2) Term No 6.19.2.
- (g3) Term No 6.20.
- (g4) Term No 6.5.

▼M1

- (g5) Term No 6.1 and for vehicles other than those of category M1: point 2.4.1 of Annex I to Directive 97/27/EC of the European Parliament and of the Council (OJ L 233, 25.8.1997, p. 1).
 - In the case of trailers, the lengths shall be specified as mentioned in term No 6.1.2 of Standard ISO 612: 1978.
- (g6) Term No 6.17.
- (g^7) Term No 6.2 and for vehicles other than those of category M_1 : point 2.4.2 of Annex I to Directive 97/27/EC.
- (g8) Term No 6.3 and for vehicles other than those of category M₁: point 2.4.3 of Annex I to Directive 97/27/EC.
- (g9) Term No 6.6.
- (g10) Term No 6.10.
- (g11) Term No 6.7.
- (g12) Term No 6.11.
- (g13) Term No 6.18.1.
- (g14) Term No 6.9.
- (h) The mass of the driver and, if applicable, of the crew member is assessed at 75 kg (subdivided into 68 kg occupant mass and 7 kg luggage mass according to ISO Standard 2416 1992), the fuel tank is filled to 90 % and the other liquid containing systems (except those for used water) to 100 % of the capacity specified by the manufacturer.
- (i) For trailers or semi-trailers, and for vehicles coupled with a trailer or a semi-trailer, which exert a significant vertical load on the coupling device or the fifth wheel, this load, divided by standard acceleration of gravity, is included in the maximum technically permissible mass.
- (j) 'Coupling overhang' is the horizontal distance between the coupling for centre-axle trailers and the centreline of the rear axle(s).
- (k) In the case of a vehicle that can run either on petrol, diesel, etc., or also in combination with another fuel, items shall be repeated.
 In the case of non-conventional engines and systems, particulars equivalent to those referred to here shall be supplied by the manufacturer.
- (1) This figure shall be rounded off to the nearest tenth of a millimetre.
- (m) This value shall be calculated ($\pi = 3,1416$) and rounded off to the nearest cm³.
- (n) Determined in accordance with the requirements of Council Directive 80/1269/EEC (OJ L 375, 31.12.1980, p. 46).
- (°) Determined in accordance with the requirements of Council Directive 80/1268/EEC (OJ L 375, 31.12.1980, p. 36).
- (P) The specified particulars are to be given for any proposed variants.
- (q) With respect to trailers, maximum speed permitted by the manufacturer.
- (r) For tyres of category Z intended to be fitted on vehicles whose maximum speed exceeds 300 km/h equivalent information shall be provided.
- (8) The number of seating positions to be mentioned shall be the one when the vehicle is in motion. A range can be specified in case of modular arrangement.
- (f) 'R-point' or 'seating reference point' means a design point defined by the vehicle manufacturer for each seating position and established with respect to the three-dimensional reference system as specified in Annex III to Council Directive 77/649/EEC (OJ L 267, 19.10.1977, p. 1).
- (u) For symbols and marks to be used, see Annex III, items 1.1.3 and 1.1.4 to Council Directive 77/541/EEC (OJ L 220, 29.8.1977, p. 95). In the case of 'S' type belts, specify the nature of the type(s).
- (v) These terms are defined in the standard ISO 22628: 2002 Road vehicles recyclability and recoverability calculation method.

ANNEX II

Definition of vehicle categories and vehicle types

DEFINITION OF VEHICLE CATEGORY

Vehicle categories are defined according to the following classification: (Where reference is made to 'maximum mass' in the following definitions, this means 'technically permissible maximum laden mass' as specified in item 2.8 of Annex I.)

Category M: Motor vehicles with at least four wheels designed and constructed for the carriage of passengers.

Category M₁: Vehicles designed and constructed for the carriage of

passengers and comprising no more than eight seats in

addition to the driver's seat.

Vehicles designed and constructed for the carriage of Category M₂:

passengers, comprising more than eight seats in addition to the driver's seat, and having a maximum

mass not exceeding 5 tonnes.

Category M₃: Vehicles designed and constructed for the carriage of

> passengers, comprising more than eight seats in addition to the driver's seat, and having a maximum

mass exceeding 5 tonnes.

The types of bodywork and codifications pertinent to the vehicles of category M are defined in Part C of this Annex paragraph 1 (vehicles of category M₁) and paragraph 2 (vehicles of categories M₂ and M₃) to be used for the purpose specified in that Part.

2. Motor vehicles with at least four wheels designed and Category N:

constructed for the carriage of goods.

Vehicles designed and constructed for the carriage of Category N₁:

goods and having a maximum mass not exceeding 3,5

tonnes.

Category N₂: Vehicles designed and constructed for the carriage of

goods and having a maximum mass exceeding 3,5

tonnes but not exceeding 12 tonnes.

Category N₃: Vehicles designed and constructed for the carriage of

goods and having a maximum mass exceeding 12

tonnes.

In the case of a towing vehicle designed to be coupled to a semi-trailer or centre-axle trailer, the mass to be considered for classifying the vehicle is the mass of the tractor vehicle in running order, increased by the mass corresponding to the maximum static vertical load transferred to the tractor vehicle by the semi-trailer or centre-axle trailer and, where applicable, by the maximum mass of the tractor vehicles own load.

The types of bodywork and codifications pertinent to the vehicles of category N are defined in Part C of this Annex paragraph 3 to be used for the purpose specified in that Part.

3. Category O: Trailers (including semi-trailers).

> Category O₁: Trailers with a maximum mass not exceeding 0,75

tonnes

Category O2: Trailers with a maximum mass exceeding 0,75 tonnes

but not exceeding 3,5 tonnes.

Category O3: Trailers with a maximum mass exceeding 3,5 tonnes

but not exceeding 10 tonnes.

Category O₄: Trailers with a maximum mass exceeding 10 tonnes.

In the case of a semi-trailer or centre-axle trailer, the maximum mass to be considered for classifying the trailer corresponds to the static vertical load transmitted to the ground by the axle or axles of the semi-trailer or centre-axle trailer when coupled to the towing vehicle and carrying its maximum load.

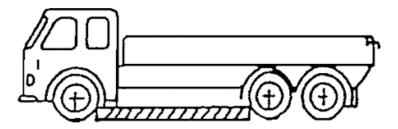
The types of bodywork and codifications pertinent to the vehicles of category O are defined in Part C of this Annex paragraph 4 to be used for the purpose specified in that Part.

- Off-road vehicles (symbol G)
- 4.1. Vehicles in category N₁ with a maximum mass not exceeding two tonnes and vehicles in category M₁ are considered to be off-road vehicles if they have:
 - at least one front axle and at least one rear axle designed to be driven simultaneously including vehicles where the drive to one axle can be disengaged,
 - at least one differential locking mechanism or at least one mechanism having a similar effect and if they can climb a 30 % gradient calculated for a solo vehicle.

In addition, they must satisfy at least five of the following six requirements:

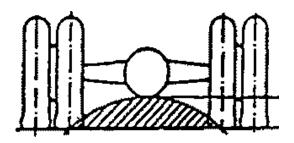
- the approach angle must be at least 25 degrees,
- the departure angle must be at least 20 degrees,
- the ramp angle must be at least 20 degrees,
- the ground clearance under the front axle must be at least 180 mm,
- the ground clearance under the rear axle must be at least 180 mm,
- the ground clearance between the axles must be at least 200 mm.
- 4.2. Vehicles in category N₁ with a maximum mass exceeding two tonnes or in category N₂, M₂ or M₃ with a maximum mass not exceeding 12 tonnes are considered to be off-road vehicles either if all their wheels are designed to be driven simultaneously, including vehicles where the drive to one axle can be disengaged, or if the following three requirements are satisfied:
 - at least one front and at least one rear axle are designed to be driven simultaneously, including vehicles where the drive to one axle can be disengaged,
 - there is at least one differential locking mechanism or at least one mechanism having a similar effect,
 - they can climb a 25 % gradient calculated for a solo vehicle.
- 4.3. Vehicles in category M_3 with a maximum mass exceeding 12 tonnes or in category N_3 are to be considered to be off-road vehicles either if the wheels are designed to be driven simultaneously, including vehicles where the drive to one axle can be disengaged, or if the following requirements are satisfied:
 - at least half the wheels are driven,
 - there is at least one differential locking mechanism or at least one mechanism having a similar effect,
 - they can climb a 25 % gradient calculated for a solo vehicle,
 - at least four of the following six requirements are satisfied:
 - the approach angle must be at least 25 degrees,
 - the departure angle must be at least 25 degrees,
 - the ramp angle must be at least 25 degrees,
 - the ground clearance under the front axle must be at least 250 mm,
 - the ground clearance between the axles must be at least 300 mm,
 - the ground clearance under the rear axle must be at least 250 mm.
- 4.4. Load and checking conditions.
- 4.4.1. Vehicles in category N₁ with a maximum mass not exceeding two tonnes and vehicles in category M₁ must be in running order, namely with coolant fluid, lubricants, fuel, tools, spare-wheel and driver (see footnote (°) in Annex I).

- 4.4.2. Motor vehicles other than those referred to in 4.4.1 must be loaded to the technically permissible maximum mass stated by the manufacturer.
- 4.4.3. The ability to climb the required gradients (25 % and 30 %) is verified by simple calculation. In exceptional cases, however, the technical services may ask for a vehicle of the type concerned to be submitted to it for an actual test.
- 4.4.4. When measuring approach and departure angles and ramp angles, no account is taken of underrun protective devices.
- 4.5. Definitions and sketches of ground clearance. (For definitions of approach angle, departure angle, ramp angle, see Annex I, footnotes (na), (nb) and (nc)).
- 4.5.1. 'Ground clearance between the axles' means the shortest distance between the ground plane and the lowest fixed point of the vehicle. Multi-axled bogies are considered to be a single axle.



4.5.2. 'Ground clearance beneath one axle' means the distance beneath the highest point of the arc of a circle passing through the centre of the tyre footprint of the wheels on one axle (the inner wheels in the case of twin tyres) and touching the lowest fixed point of the vehicle between the wheels.

No rigid part of the vehicle may project to the shaded area of the diagram. Where appropriate, the ground clearance of several axles is indicated in accordance with their arrangement, for example 280/250/250.



4.6. Combined designation

Symbol 'G' shall be combined with either symbol 'M' or 'N'. For example, a vehicle of category N_1 which is suited for off-road use shall be designated as $N_1 G$.

- 'Special purpose vehicle' means a vehicle intended to perform a function which requires special body arrangements and/or equipment. This category shall include wheel-chair accessible vehicles.
- 5.1. 'Motor Caravan' means a special purpose M category vehicle constructed to include living accommodation which contains at least the following equipment:
 - seats and table,
 - sleeping accommodation which may be converted from the seats,
 - cooking facilities, and
 - storage facilities.

This equipment shall be rigidly fixed to the living compartment; however, the table may be designed to be easily removable.

▼B

- 5.2. 'Armoured vehicles' means vehicles intended for the protection of conveyed passengers and/or goods and complying with armour plating anti-bullet requirements.
- 5.3. 'Ambulances' means motor vehicles of category M intended for the transport of sick or injured people and having special equipment for such purpose.
- 5.4. 'Hearses' means motor vehicles of category M intended for the transport of deceased people and having special equipment for such purpose.
- 5.5. 'Wheelchair accessible vehicle' means vehicles of category M₁ constructed or converted specifically so that they accommodate one or more person(s) seated in their wheelchair(s) when travelling on the road.
- 5.6. 'Trailer caravans' see ISO Standard 3833-77, term No 3.2.1.3.
- 5.7. 'Mobile cranes' means a special purpose vehicle of category N_3 , not fitted for the carriage of goods, provided with a crane whose lifting moment is equal to or higher than 400 kNm.
- 5.8. 'Other special purpose vehicles' means vehicles as defined in item 5 above, with the exception of those mentioned in items 5.1 to 5.6.

The codifications pertinent to 'special purpose vehicles' are defined in Part C of this Annex, paragraph 5 to be used for the purpose specified in that Part

B. DEFINITION OF VEHICLE TYPE

1. For the purposes of category M_1 :

A 'type' shall consist of vehicles which do not differ in at least the following essential respects:

- the manufacturer,
- the manufacturer's type designation,
- essential aspects of construction and design:
 - chassis/floor pan (obvious and fundamental differences),
 - power plant (internal combustion/electric/hybrid).

'Variant' of a type means vehicles within a type which do not differ in at least the following essential respects:

- body style (e.g. saloon, hatchback, coupé, convertible, station-wagon, multi-purpose vehicle),
- power plant:
 - working principle (as in item 3.2.1.1 of Annex III),
 - number and arrangement of cylinders,
 - power differences of more than 30 % (the highest is more than 1,3 times the lowest),
 - capacity differences of more than 20 % (the highest is more than 1,2 times the lowest),
- powered axles (number, position, interconnection),
- steered axles (number and position).

'Version' of a variant means vehicles, which consist of a combination of items shown in the information package subject to the requirements in Annex VIII.

Multiple entries of the following parameters may not be combined within one version:

- technically permissible maximum laden mass,
- engine capacity,
- maximum net power,
- type of gearbox and number of gears,
- maximum number of seating positions as defined in Annex II C.

2. For the purpose of categories M_2 and M_3 :

A 'type' shall consist of vehicles which do not differ in at least the following essential respects:

- the manufacturer,
- the manufacturer's type designation,
- category,
- essential aspects of construction and design:
 - chassis/self-supporting body, single-/double deck, rigid/articulated (obvious and fundamental differences),
 - number of axles,
 - power plant (internal combustion/electric/hybrid),

'Variant' of a type means vehicles within a type which do not differ in at least the following essential respects:

- class as defined in Directive 2001/85/EC of the European Parliament and of the Council of 20 November 2001 relating to special provisions for vehicles used for the carriage of passengers comprising more than eight seats in addition to the driver's seat (¹) (only for complete vehicles),
- extent of build (e.g. complete/incomplete),
- power plant:
 - working principle (as in item 3.2.1.1 of Annex III),
 - number and arrangement of cylinders,
 - power differences of more than 50 % (the highest is more than 1,5 times the lowest),
 - capacity differences of more than 50 % (the highest is more than 1,5 times the lowest),
 - location (front, mid, rear),
- technically permissible maximum laden mass differences of more than 20 % (the highest is more than 1,2 times the lowest),
- powered axles (number, position, interconnection),
- steered axles (number and position).

'Version' of a variant means vehicles, which consist of a combination of items shown in the information package subject to the requirements in Annex VIII.

3. For the purpose of categories N_1 , N_2 and N_3 :

A 'type' shall consist of vehicles, which do not differ in at least the following essential respects:

- the manufacturer,
- the manufacturer's type designation,
- category.
- essential aspects of construction and design:
 - chassis/floor pan (obvious and fundamental differences),
 - number of axles,
 - power plant (internal combustion/electric/hybrid).

'Variant' of a type means vehicles within a type which do not differ in at least the following essential respects:

- body structural concept (e.g. platform truck/tipper/tanker/semi-trailer towing vehicle) (only for complete vehicles),
- extent of build (e.g. complete/incomplete),

- power plant:
 - working principle (as in item 3.2.1.1 of Annex III),
 - number and arrangement of cylinders,
 - power differences of more than 50 % (the highest is more than 1,5 times the lowest),
 - capacity differences of more than 50 % (the highest is more than 1,5 times the lowest),
- technically permissible maximum laden mass differences of more than 20 % (the highest is more than 1,2 times the lowest),
- powered axles (number, position, interconnection),
- steered axles (number and position),

'Version' of a variant means vehicles, which consist of a combination of items shown in the information package subject to the requirements in Annex VIII.

4. For the purpose of categories O₁, O₂, O₃ and O₄:

A 'type' shall consist of vehicles which do not differ in at least the following essential respects:

- the manufacturer,
- the manufacturer's type designation,
- category,
- essential aspects of construction and design:
 - chassis/self supporting body (obvious and fundamental differences),
 - number of axles,
 - drawbar trailer/semi-trailer/centre axle trailer,
 - type of braking system (e.g. unbraked/inertia/power).

'Variant' of a type means vehicles within a type which do not differ in at least the following essential respects:

- extent of build (e.g. complete/incomplete),
- body style (e.g. caravans/platform/tanker) (only for complete/completed vehicles),
- technically permissible maximum laden mass differences of more than 20 % (the highest is more than 1,2 times the lowest),
- steered axles (number and position).

'Version' of a variant means vehicles, which consist of a combination of items shown in the information package.

5. For all categories:

Full identification of the vehicle just from the designations of type, variant and version must be consistent with a single accurate definition of all the technical characteristics required for the vehicle to be put into service.

C. DEFINITION OF TYPE OF BODYWORK (only for complete/completed vehicles)

The type of bodywork in Annex I, Annex III, Part 1, item 9,1 and in Annex IX, item 37 shall be indicated by the following codification:

1. Passenger cars (M_1)

AA Saloon ISO Standard 3833-1977, term No 3.1.1.1,

but including also vehicles with more than

four side windows.

AB Hatchback Saloon (AA) with a hatch at the rear end of

the vehicle.

AC Station wagon ISO Standard 3833-1977, term No 3.1.1.4

(estate car)

AD Coupé

ISO Standard 3833-1977, term No 3.1.1.5

AE Convertible

ISO Standard 3833-1977, term No 3.1.1.6

AF Multi-purpose vehicle Motor vehicle other than those mentioned in AA to AE intended for carrying passengers and their luggage or goods, in a single compartment. However, if such a vehicle meets both of the following conditions:

> (i) the number of seating positions, excluding the driver, is not more than six;

a 'seating position' shall be regarded as existing if the vehicle is provided with 'accessible' seat anchorages;

'accessible' shall mean those anchorages, which can be used. In order to prevent anchorages being 'accessible', the manufacturer shall physically obstruct their use, for example by welding over cover plates or by fitting similar permanent fixtures which cannot be removed by use of normally available tools; and

(ii)
$$P - (M + N \times 68) > N \times 68$$

where:

= technically permissible maximum laden mass in kg

M = mass in running order in kg

= number of seating positions excluding the driver.

This vehicle is not considered to be a vehicle of category M₁.

2. Motor vehicles of category M2 or M3

Vehicles of Class I (see Directive 2001/85/EC)

CA Single deck

CB Double deck

CC Articulated single deck

Articulated double deck CD

CE Low-floor single deck

CF Low-floor double deck

CG Articulated low-floor single deck

CH Articulated low-floor double deck

Vehicles of Class II (see Directive 2001/85/EC)

CI Single deck

CJ Double deck

CK Articulated single deck

CLArticulated double deck

CMLow-floor single deck

CN Low-floor double deck

CO Articulated low-floor single deck

CP Articulated low-floor double deck

Vehicles of Class III (see Directive 2001/85/EC)

CQ Single deck

CR Double deck

CS Articulated single deck

CTArticulated double deck Vehicles of Class A (see Directive 2001/85/EC)

CU Single deck

CV Low-floor single deck

Vehicles of Class B (see Directive 2001/85/EC)

CW Single deck

3. Motor vehicles of category N

BA Lorry

See Directive 97/27/EC of the European
Parliament and of the Council of 22 July
1997 relating to the masses and
dimensions of certain categories of
motor vehicles and their trailers (¹)
Annex I item 2.1.1

BB Van Lorry with the cab integrated into the body
BC Semi-trailer towing See Directive 97/27/EC Annex I item
vehicle 2.1.1

BD Trailer towing vehicle See Directive 97/27/EC Annex I item (road tractor) 2.1.1

- However, if a vehicle defined as BB with a technically permissible maximum mass not exceeding 3 500 kg:
 - has more than 6 seating positions excluding the driver

or

- meets both of the following conditions:
 - (i) the number of seating positions, excluding the driver, is not more than 6 and

(ii)
$$P - (M + N \times 68) \le N \times 68$$

this vehicle is not considered to be a vehicle of category N.

- However, if a vehicle defined as BA, BB with a technically permissible maximum mass exceeding 3 500 kg, BC or BD meets at least one of the following conditions:
 - (i) the number of seating positions, excluding the driver, is more than 8 or

(ii)
$$P - (M + N \times 68) \le N \times 68$$

this vehicle is not considered to be a vehicle of category N.

See Part C, item of this Annex for the definitions of 'seating positions', P, M and N.

4. Vehicles of category O

DA Semi-trailer See Directive 97/27/EC Annex I item 2.2.2

DB Drawbar trailer See Directive 97/27/EC Annex I item 2.2.3

DC Centre-axle trailer See Directive 97/27/EC Annex I item 2.2.4

5. Special purpose vehicles

SA Motor caravans (See Annex II A item 5.1)

SB Armoured vehicles (See Annex II A item 5.2)

SC Ambulances (See Annex II A item 5.3)

SD Hearses (See Annex II A item 5.4)

SE Trailer caravans (See Annex II A item 5.6)

SF Mobile cranes (See Annex II A item 5.7)

SG Other special purpose vehicles (See Annex II A item 5.8)

SH Wheel-chair accessible vehicle (See Annex II A item 5.5)

⁽¹) OJ L 233, 25.8.1997, p. 1. Directive as last amended by Commission Directive 2003/19/EC (OJ L 79, 26.3.2003, p. 6).

0.

$ANNEX\ III$

INFORMATION DOCUMENT FOR THE PURPOSE OF EC TYPE-APPROVAL OF VEHICLES

(For explanatory notes, please refer to last page of Annex I)

PART I

The following information shall be supplied in triplicate and include a list of contents. Any drawings shall be supplied in appropriate scale and in sufficient detail on size A4, or on a folder of A4 format. Photographs, if any, shall show sufficient detail.

A. Categories M and N

GENERAL

0.1.	Make (trade name of manufacturer):
0.2.	Type:
0.2.1.	Commercial name(s) (if available):
0.3.	Means of identification of type, if marked on the vehicle (b):
0.3.1.	Location of that marking:
0.4.	Category of vehicle (c):
0.4.1.	Classification(s) according to the dangerous goods which the vehicle is intended to transport:
0.5.	Name and address of manufacturer:
0.8.	Name(s) and address(es) of assembly plant(s):
0.9.	Name and address of the manufacturer's representative (if any):
1.	GENERAL CONSTRUCTION CHARACTERISTICS OF THE VEHICLE
1.1.	Photographs and/or drawings of a representative vehicle:
1.3.	Number of axles and wheels:
1.3.1.	Number and position of axles with twin wheels:
1.3.2.	Number and position of steered axles:
1.3.3.	Powered axles (number, position, interconnection):
1.4.	Chassis (if any) (overall drawing):
1.6.	Position and arrangement of the engine:
1.8.	Hand of drive: left/right (1)
1.8.1.	Vehicle is equipped to be driven in right/left (1) hand traffic
2.	MASSES AND DIMENSIONS (f)(g)
	(in kg and mm) (Refer to drawing where applicable)
2.1.	Wheelbase(s) (fully loaded) (g1):
2.1.1.	Two-axle vehicles:
2.1.2.	Vehicles with three or more axles
2.1.2.1.	Axle spacing between consecutive axles going from the foremost to the rearmost axle:
2.1.2.2.	Total axle spacing:
2.3.1.	Track of each steered axle (g4):
2.3.2.	Track of all other axles (g4):

2.4.	Range of vehicle dimensions (overall)
2.4.1.	For chassis without bodywork
2.4.1.1.	Length (g5):
2.4.1.1.1.	Maximum permissible length:
2.4.1.1.2.	Minimum permissible length:
2.4.1.2.	Width (g ⁷):
2.4.1.2.1.	Maximum permissible width:
2.4.1.2.2.	Minimum permissible width:
2.4.1.3.	Height (in running order) (g^8) (for suspensions adjustable for height, indicate normal running position):
2.4.2.	For chassis with bodywork
2.4.2.1.	Length (g5):
2.4.2.1.1.	Length of the loading area:
2.4.2.2.	Width (g ⁷):
2.4.2.2.1.	Thickness of the walls (in the case of vehicles designed for controlled-temperature transport of goods):
2.4.2.3.	Height (in running order) (g8) (for suspensions adjustable for height, indicate normal running position):
2.6.	Mass in running order
	Mass of the vehicle with bodywork and, in the case of a towing vehicle of a category other than M_1 , with coupling device, if fitted by the manufacturer, in running order, or mass of the chassis or chassis with cab, without bodywork and/or coupling device, if the manufacturer does not fit the bodywork and/or coupling device (including liquids, tools, spare wheel, if fitted, and driver and, for buses and coaches, a crew member if there is a crew seat in the vehicle) (h) (maximum and minimum for each variant):
2.6.1.	Distribution of this mass among the axles and, in the case of a semi-trailer or centre-axle trailer, load on the coupling point (maximum and minimum for each variant):
2.7.	Minimum mass of the completed vehicle as stated by the manufacturer, in the case of an incomplete vehicle:
2.8.	Technically permissible maximum laden mass stated by the manufacturer $(^i)(^3)$:
2.8.1.	Distribution of this mass among the axles and, in the case of a semi-trailer or centre-axle trailer, load on the coupling point $(^3)$:
2.9.	Technically permissible maximum mass on each axle:
2.10.	Technically permissible maximum mass on each axle group:
2.11.	Technically permissible maximum towable mass of the motor vehicle in case of
2.11.1.	Drawbar trailer:
2.11.2.	Semi-trailer:
2.11.3.	Centre-axle trailer:
2.11.4.	Technically permissible maximum mass of the combination (3):
2.11.6.	Maximum mass of unbraked trailer:
2.12.	Technically permissible maximum static vertical load/mass on the vehicle's coupling point:
2.12.1.	Of the motor vehicle:
2.16.	Intended registration/in service maximum permissible masses (optional: where these values are given, they shall be

	verified in accordance with the requirements of Annex IV to Directive $97/27/EC)$
2.16.1.	Intended registration/in service maximum permissible laden mass (several entries possible for each technical configuration (5)):
2.16.2.	Intended registration/in service maximum permissible mass on each axle and, in the case of a semi-trailer or centre-axle trailer, intended load on the coupling point stated by the manufacturer if lower than the technically permissible maximum mass on the coupling point (several entries possible for each technical configuration (5)):
2.16.3.	Intended registration/in service maximum permissible mass on each axle group (several entries possible for each technical configuration (5)):
2.16.4.	Intended registration/in service maximum permissible towable mass (several entries possible for each technical configuration (5)):
2.16.5.	Intended registration/in service maximum permissible mass of the combination (several entries possible for each technical configuration (5)):
3.	POWER PLANT (k)
3.1.	Manufacturer of the engine:
3.1.1.	Manufacturer's engine code (as marked on the engine or other means of identification):
3.1.2.	Approval number (if appropriate) including fuel identification marking:
	(heavy-duty vehicles only)
3.2.	Internal combustion engine
3.2.1.1.	Working principle: positive ignition/compression ignition (1)
3.2.1.1.	Working principle: positive ignition/compression ignition (1) Cycle: four stroke/two stroke/rotary (1)
3.2.1.1. 3.2.1.2.	
	Cycle: four stroke/two stroke/rotary (1)
3.2.1.2.	Cycle: four stroke/two stroke/rotary (¹) Number and arrangement of cylinders:
3.2.1.2. 3.2.1.3.	Cycle: four stroke/two stroke/rotary (¹) Number and arrangement of cylinders: Engine capacity (^m): cm ³
3.2.1.2. 3.2.1.3. 3.2.1.6.	Cycle: four stroke/two stroke/rotary (1) Number and arrangement of cylinders: Engine capacity (m): cm3 Normal engine idling speed (2): min-1 Maximum net power (n): kW at min-1 (manufac-
3.2.1.2. 3.2.1.3. 3.2.1.6. 3.2.1.8.	Cycle: four stroke/two stroke/rotary (¹) Number and arrangement of cylinders: Engine capacity (m): cm³ Normal engine idling speed (²): min⁻¹ Maximum net power (n): kW at min⁻¹ (manufacturer's declared value) Light-duty vehicles: Diesel/Petrol/LPG/NG or Biomethane/
3.2.1.2. 3.2.1.3. 3.2.1.6. 3.2.1.8. 3.2.2.1.	Cycle: four stroke/two stroke/rotary (¹) Number and arrangement of cylinders: Engine capacity (m): cm³ Normal engine idling speed (²): min⁻¹ Maximum net power (n): kW at min⁻¹ (manufacturer's declared value) Light-duty vehicles: Diesel/Petrol/LPG/NG or Biomethane/ Ethanol (E 85)/Biodiesel/Hydrogen (¹) (⁶) Heavy-duty vehicles: Diesel/Petrol/LPG/NG-H/NG-L/NG-Heavy-duty vehicles: Diesel/Petrol/LPG/NG-H/NG-L/NG-L/NG-L/NG-L/NG-L/NG-L/NG-L/NG-L
3.2.1.2. 3.2.1.3. 3.2.1.6. 3.2.1.8. 3.2.2.1.	Cycle: four stroke/two stroke/rotary (¹) Number and arrangement of cylinders: Engine capacity (m): cm³ Normal engine idling speed (²): min⁻¹ Maximum net power (n): kW at min⁻¹ (manufacturer's declared value) Light-duty vehicles: Diesel/Petrol/LPG/NG or Biomethane/Ethanol (E 85)/Biodiesel/Hydrogen (¹) (⁶) Heavy-duty vehicles: Diesel/Petrol/LPG/NG-H/NG-L/NG-H/L/Ethanol (¹) (⁶)
3.2.1.2. 3.2.1.3. 3.2.1.6. 3.2.1.8. 3.2.2.1. 3.2.2.2.	Cycle: four stroke/two stroke/rotary (¹) Number and arrangement of cylinders: Engine capacity (m): cm³ Normal engine idling speed (²): min⁻¹ Maximum net power (n): kW at min⁻¹ (manufacturer's declared value) Light-duty vehicles: Diesel/Petrol/LPG/NG or Biomethane/ Ethanol (E 85)/Biodiesel/Hydrogen (¹) (⁶) Heavy-duty vehicles: Diesel/Petrol/LPG/NG-H/NG-L/NG-HL/Ethanol (¹) (⁶) Vehicle fuel type: Mono fuel, Bi fuel, Flex fuel (¹) Maximum amount of biofuel acceptable in fuel (manufacturer's
3.2.1.2. 3.2.1.3. 3.2.1.6. 3.2.1.8. 3.2.2.1. 3.2.2.2. 3.2.2.4. 3.2.2.5.	Cycle: four stroke/two stroke/rotary (¹) Number and arrangement of cylinders: Engine capacity (m): cm³ Normal engine idling speed (²): min⁻¹ Maximum net power (n): kW at min⁻¹ (manufacturer's declared value) Light-duty vehicles: Diesel/Petrol/LPG/NG or Biomethane/ Ethanol (E 85)/Biodiesel/Hydrogen (¹) (⁶) Heavy-duty vehicles: Diesel/Petrol/LPG/NG-H/NG-L/NG-HL/Ethanol (¹) (⁶) Vehicle fuel type: Mono fuel, Bi fuel, Flex fuel (¹) Maximum amount of biofuel acceptable in fuel (manufacturer's declared value): % by volume
3.2.1.2. 3.2.1.3. 3.2.1.6. 3.2.1.8. 3.2.2.1. 3.2.2.2. 3.2.2.4. 3.2.2.5.	Cycle: four stroke/two stroke/rotary (¹) Number and arrangement of cylinders:
3.2.1.2. 3.2.1.3. 3.2.1.6. 3.2.1.8. 3.2.2.1. 3.2.2.2. 3.2.2.4. 3.2.2.5. 3.2.3. 3.2.3.1.	Cycle: four stroke/two stroke/rotary (¹) Number and arrangement of cylinders:
3.2.1.2. 3.2.1.3. 3.2.1.6. 3.2.1.8. 3.2.2.1. 3.2.2.2. 3.2.2.4. 3.2.2.5. 3.2.3. 3.2.3.1. 3.2.3.1.1.	Cycle: four stroke/two stroke/rotary (¹) Number and arrangement of cylinders:
3.2.1.2. 3.2.1.3. 3.2.1.6. 3.2.1.8. 3.2.2.1. 3.2.2.2. 3.2.2.4. 3.2.2.5. 3.2.3. 3.2.3.1. 3.2.3.1.1. 3.2.3.2.3.2.	Cycle: four stroke/two stroke/rotary (¹) Number and arrangement of cylinders:
3.2.1.2. 3.2.1.3. 3.2.1.6. 3.2.1.8. 3.2.2.1. 3.2.2.2. 3.2.2.4. 3.2.2.5. 3.2.3. 3.2.3.1. 3.2.3.1.1. 3.2.3.2. 3.2.3.2.3.1.	Cycle: four stroke/two stroke/rotary (¹) Number and arrangement of cylinders:
3.2.1.2. 3.2.1.3. 3.2.1.6. 3.2.1.8. 3.2.2.1. 3.2.2.2. 3.2.2.4. 3.2.2.5. 3.2.3. 3.2.3.1. 3.2.3.1.1. 3.2.3.2. 3.2.3.2.1. 3.2.3.2.3.2.3.2.3.2.3.2.3.2.3.2.3.2.3.	Cycle: four stroke/two stroke/rotary (¹) Number and arrangement of cylinders:

3.2.4.3.	By fuel injection (positive ignition only): yes/no (1)
3.2.7.	Cooling system: liquid/air (1)
3.2.8.	Intake system
3.2.8.1.	Pressure charger: yes/no (1)
3.2.8.2.	Intercooler: yes/no (1)
3.2.9.	Exhaust system
3.2.9.4.	Type, marking of exhaust silencer(s):
	Where relevant for exterior noise, reducing measures in the engine compartment and on the engine:
3.2.9.5.	Location of the exhaust outlet:
3.2.12.	Measures taken against air pollution
3.2.12.2.	Additional pollution control devices (if any, and if not covered by another heading)
3.2.12.2.1.	Catalytic converter: yes/no (1)
3.2.12.2.1.11.	Regeneration systems/method of exhaust after-treatment systems, description:
3.2.12.2.1.11.6.	Consumable reagents: yes/no (1)
3.2.12.2.1.11.7.	Type and concentration of reagent needed for catalytic action:
3.2.12.2.2.	Oxygen sensor: yes/no (¹)
3.2.12.2.3.	Air injection: yes/no (1)
3.2.12.2.4.	Exhaust gas recirculation: yes/no (1)
3.2.12.2.5.	Evaporative emissions control system: yes/no (1)
3.2.12.2.6.	Particulate trap: yes/no (1)
3.2.12.2.7.	On-board-diagnostic (OBD) system: yes/no (1)
3.2.12.2.8.	Other systems (description and operation):
3.2.12.2.9.	Torque limiter: yes/no (¹)
3.2.13.1.	Location of the absorption coefficient symbol (compression ignition engines only):
3.2.15.	LPG fuelling system: yes/no (1)
3.2.16.	NG fuelling system: yes/no (1)
3.3.	Electric motor
3.3.1.	Type (winding, excitation):
3.3.1.1.	Maximum hourly output: kW
3.3.1.2.	Operating voltage: V
3.3.2.	Battery
3.3.2.4.	Position:
3.4.	Engine or motor combination
3.4.1.	Hybrid electric vehicle: yes/no (1)
3.4.2.	Category of hybrid electric vehicle: off-vehicle charging/not off-vehicle charging: $(^1)$
3.6.5.	Lubricant temperature
	Minimum: K
	Maximum: K
4.	TRANSMISSION (P)
4.2.	Type (mechanical, hydraulic, electric, etc.):

4.7.

- 4.5. Gearbox
- 4.5.1. Type (manual/automatic/CVT (continuously variable transmission)) $\binom{1}{2}$

 $\textbf{Maximum vehicle design speed} \ (in \ km/h) \ (^q)$

4.6. **Gear ratios**

Gear	Internal gearbox ratios (ratios of engine to gearbox output shaft revo- lutions)	Final drive ratio(s) (ratio of gearbox output shaft to driven wheel revolutions)	Total gear ratios
Maximum for CVT			
1			
2			
3			
Minimum for CVT			
Reverse			

4.9.	Tachograph: yes/no (1)
4.9.1	Approval mark:
5.	AXLES
5.1.	Description of each axle:
5.2.	Make:
5.3.	Type:
5.4.	Position of retractable axle(s):
5.5.	Position of loadable axle(s):
6.	SUSPENSION
6.2.	Type and design of the suspension of each axle or wheel:
6.2.1.	Level adjustment: yes/no/optional (1)
6.2.3.	Air-suspension for driving axle(s): yes/no (1)
6.2.3.1.	Suspension of driving axle equivalent to air-suspension: yes/no $(^1)$
6.2.4.	Air-suspension for non-driving axle(s): yes/no (1)
6.2.4.1.	Suspension of non-driving axle(s) equivalent to air-suspension: yes/no $(^1)$
6.6.1.	Tyre/wheel combination(s)
	(a) for tyres indicate size designation, load-capacity index, speed category symbol, rolling resistance in accordance with ISO 28580 (where applicable) (r);
	(b) for wheels indicate rim size(s) and off-set(s)
6.6.1.1.	Axles
6.6.1.1.1.	Axle 1:
6.6.1.1.2.	Axle 2:
	etc.
6.6.1.2.	Spare wheel, if any:
6.6.2.	Upper and lower limits of rolling radii
6.6.2.1.	Axle 1:

-	
6.6.2.2.	Axle 2:
	etc.
7.	STEERING
7.2.	Transmission and control
7.2.1.	Type of steering transmission (specify for front and rear, if applicable):
7.2.2.	Linkage to wheels (including other than mechanical means; specify for front ans rear, if applicable):
7.2.3.	Method of assistance, if any:
8.	BRAKES
8.5.	Anti-lock braking system: yes/no/optional (1)
8.9.	Brief description of the braking system according to item 1.6 of the Addendum to Appendix 1 of Annex IX to Directive 71/320/EEC:
8.11.	Particulars of the type(s) of endurance braking system(s):
9.	BODYWORK
9.1.	Type of bodywork using the codes set out in Part C of Annex II:
9.3.	Occupant doors, latches and hinges
9.3.1.	Door configuration and number of doors:
9.9.	Devices for indirect vision
9.9.1.	Rear-view mirrors, stating, for each rear-view mirror:
9.9.1.1.	Make:
9.9.1.2.	Type-approval mark:
9.9.1.3.	Variant:
9.9.1.6.	Optional equipment which may affect the rearward field of vision:
9.9.2.	Devices for indirect vision other than mirrors:
9.9.2.1.	Type and description of the device:
9.10.	Interior arrangement
9.10.3.	Seats
9.10.3.1.	Number of seating positions (s):
9.10.3.1.1.	Location and arrangement:
9.10.3.2.	Seat(s) designated for use only when the vehicle is stationary:
9.10.4.1.	Type(s) of head restraints: integrated/detachable/separate (1)
9.10.4.2.	Type-approval number(s), if available:
9.10.8	Gas used as refrigerant in the air-conditioning system:
9.10.8.1.	The air-conditioning system is designed to contain fluorinated greenhouse gases with a global warming potential higher than 150: yes/no (1)

▼M1

9.12.2. Nature and position of supplementary restraint systems (indicate yes/no/optional):

(L = left-hand side, R = right-hand side, C = centre)

		Front airbag	Side airbag	Belt pre-loading device
	L			
First row of seats	C			
Į.	R			
	L			
Second row of seats (*)	C			
	R			

^(*) The table may be extended as necessary for vehicles with more than two rows of seats or if there are more than three seats across the width of the vehicle.

9.17. Statutory plates

- 9.17.1. Photographs and/or drawings of the locations of the statutory plates and inscriptions and of the vehicle identification number:

- 9.17.4.1. The meaning of characters in the second section and, if applicable, in the third section used to comply with the requirements of section 5.3 of ISO Standard 3779-1983 shall be explained:
- 9.17.4.2. If characters in the second section are used to comply with the requirements of section 5.4 of ISO Standard 3779-1983, these characters shall be indicated:

9.22. Front under-run protection

9.22.0. Presence: yes/no/incomplete (1)

9.23. **Pedestrian protection**

9.23.1. A detailed description, including photographs and/or drawings, of the vehicle with respect to the structure, the dimensions, the relevant reference lines and the constituent materials of the frontal part of the vehicle (interior and exterior), including detail of any active protection system installed

▼<u>M2</u>

- 9.24. Frontal protection systems
- 9.24.1. General arrangement (drawings or photographs) indicating the position and attachment of the frontal protection systems:
- 9.24.3. Complete details of fittings required and full instructions, including torque requirements, for fitting:

▼M1

- 11. CONNECTIONS BETWEEN TOWING VEHICLES AND TRAILERS AND SEMI-TRAILERS
- 11.1. Class and type of the coupling device(s) fitted or to be fitted:
- 11.3. Instructions for attachment of the coupling type to the vehicle and photographs or drawings of the fixing points at the vehicle as stated by the manufacturer; additional information, if the use of the coupling type is restricted to certain variants or versions of the vehicle type:

▼M1 11.4. Information of the fitting of special towing brackets or mounting plates: 11.5. Type-approval number(s): 12. MISCELLANEOUS 12.7.1. Vehicle equipped with a 24 GHz short-range radar equipment: yes/no (1) 13. SPECIAL PROVISIONS FOR BUSES AND COACHES 13.1. Class of vehicle: Class I/Class II/Class III/Class A/Class B (1) 13.1.2. Chassis types where the type-approved bodywork can be installed (manufacturer(s), and vehicle(s) types): 13.3. Number of passengers (seated and standing) 13.3.1. Total (N): Upper deck (N_a) (1): 13.3.2. 13.3.3. Lower deck (N_b) (1): 13.4. Number of passengers (seated) 13.4.1. Total (A): Upper deck (A_a) (¹): 13.4.2. Lower deck (A_b) (1): 13.4.3. 13 4 4 Number of wheelchair positions for category M2 and M3 vehicles: ACCESS TO VEHICLE REPAIR AND MAINTENANCE 16. INFORMATION 16.1. Address of principal website for access to vehicle repair and maintenance information: B. Category O 0. **GENERAL** 0.1. Make (trade name of manufacturer): 0.2. Type: 0.2.1. Commercial name(s) (if available): 0.3. Means of identification of type, if marked on the vehicle (b): 0.3.1. Location of that marking: 0.4. Category of vehicle (c): 0.4.1. Classification(s) according to the dangerous goods which the vehicle is intended to transport: 0.5. Name and address of manufacturer: 0.8. Name(s) and address(es) of assembly plant(s): 0.9. Name and address of the manufacturer's representative (if any): 1. GENERAL CONSTRUCTION CHARACTERISTICS OF THE VEHICLE 1.1. Photographs and/or drawings of a representative vehicle:

Number of axles and wheels:

Number and position of axles with twin wheels:

Number and position of steered axles:

Chassis (if any) (overall drawing):

1.3.

1.3.1.

1.3.2.

1.4.

2.	MASSES AND DIMENSIONS (f)(g)
	(in kg and mm) (refer to drawing where applicable)
2.1.	Wheelbase(s) (fully loaded) (g1):
2.1.1.	Two-axle vehicles:
2.1.2.	Vehicles with three or more axles
2.1.2.1.	Axle spacing between consecutive axles going from the foremost to the rearmost axle:
2.1.2.2.	Total axle spacing:
2.3.1.	Track of each steered axle (g4):
2.3.2.	Track of all other axles (g4):
2.4.	Range of vehicle dimensions (overall)
2.4.1.	For chassis without bodywork
2.4.1.1.	Length (g5):
2.4.1.1.1.	Maximum permissible length:
2.4.1.1.2.	Minimum permissible length:
2.4.1.1.3.	In the case of trailers, maximum permissible drawbar length (g6):
2.4.1.2.	Width (g7):
2.4.1.2.1.	Maximum permissible width:
2.4.1.2.2.	Minimum permissible width:
2.4.2.	For chassis with bodywork
2.4.2.1.	Length (g5):
2.4.2.1.1.	Length of the loading area:
2.4.2.1.2.	In the case of trailers, maximum permissible drawbar length (g6):
2.4.2.2.	Width (g7):
2.4.2.2.1.	Thickness of the walls (in the case of vehicles designed for controlled-temperature transport of goods):
2.4.2.3.	Height (in running order) (g8) (for suspension adjustable for height, indicate normal running position):
2.6.	Mass in running order
	Mass of the vehicle with bodywork and, in the case of a towing vehicle of a category other than M_1 , with coupling device, if fitted by the manufacturer, in running order, or mass of the chassis or chassis with cab, without bodywork and/or coupling device if the manufacturer does not fit the bodywork and/or coupling device (including liquids, tools, spare wheel, if fitted, and driver and, for buses and coaches, a crew member if there is a crew seat in the vehicle) (h) (maximum and minimum for each variant):
2.6.1.	Distribution of this mass among the axles and, in the case of a semi-trailer or centre-axle trailer, load on the coupling point (maximum and minimum for each variant):
2.7.	Minimum mass of the completed vehicle as stated by the manufacturer, in the case of an incomplete vehicle:
2.8.	Technically permissible maximum laden mass stated by the manufacturer (ⁱ)(³):
2.8.1.	Distribution of this mass among the axles, and in the case of a semi-trailer or centre-axle trailer, load on the coupling point (³):
2.9.	Technically permissible maximum mass on each axle:
2.10.	Technically permissible maximum mass on each axle group:

2.12.	Technically permissible maximum static vertical load /mass on the vehicle's coupling point
2.12.2.	Of the semi-trailer or centre-axle trailer:
2.16.	Intended registration/in service maximum permissible masses (optional: where these values are given, they shall be verified in accordance with the requirements of Annex IV to Directive 97/27/EC)
2.16.1.	Intended registration/in service maximum permissible laden mass (several entries possible for each technical configuration (5)):
2.16.2.	Intended registration/in service maximum permissible mass on each axle and, in the case of a semi-trailer or centre-axle trailer, intended load on the coupling point stated by the manufacturer if lower than the technically permissible maximum mass on the coupling point (several entries possible for each technical configuration (5)):
2.16.3.	Intended registration/in service maximum permissible mass on each axle group (several entries possible for each technical configuration (5)):
2.16.4.	Intended registration/in service maximum permissible towable mass (several entries possible for each technical configuration (⁵)):
2.16.5.	Intended registration/in service maximum permissible mass of the combination (several entries possible for each technical configuration (5)):
4.	TRANSMISSION
4.7.	Maximum vehicle design speed (in km/h) (q)
5.	AXLES
5.1.	Description of each axle:
5.2.	Make:
5.3.	Type:
5.4.	Position of retractable axle(s):
5.5.	Position of loadable axle(s):
6.	SUSPENSION
6.2.	Type and design of the suspension of each axle or wheel:
6.2.1.	Level adjustment: yes/no/optional (1)
6.2.4.	Air-suspension for non-driving axle(s): yes/no (¹)
6.2.4.1.	Suspension of non-driving axle(s) equivalent to air-suspension: yes/no (¹)
6.6.1.	Tyre/wheel combination(s)
	(a) for tyres indicate size designation, load-capacity index, speed category symbol, rolling resistance in accordance with ISO 28580 (where applicable) (^r);
	(b) for wheels indicate rim size(s) and off-set(s)
6.6.1.1.	Axles
6.6.1.1.1.	Axle 1:
6.6.1.1.2.	Axle 2:
	etc.
6.6.1.2.	Spare wheel, if any:
6.6.2.	Upper and lower limit of rolling radii
6.6.2.1.	Axle 1:

6.6.2.2.	Axle 2:
	etc.
7.	STEERING
7.2.	Transmission and control
7.2.1.	Type of steering transmission (specify for front and rear, if applicable):
7.2.2.	Linkage to the wheels (including other than mechanical means; specify for front and rear, if applicable):
7.2.3.	Method of assistance, if any:
8.	BRAKES
8.5.	Antilock braking system: yes/no/optional (1)
8.9.	Brief description of the braking system, according to item 1.6 of the addendum to Appendix 1 of Annex IX to Directive 71/320/EEC:
9.	BODYWORK
9.1.	Type of bodywork using the codes defined in Part C of Annex II:
9.17.	Statutory plates
9.17.1.	Photographs and/or drawings of the locations of the statutory plates and inscriptions and of the vehicle identification number:
9.17.2.	Photographs and/or drawings of the statutory plate and inscriptions (completed example with dimensions):
9.17.3.	Photographs and/or drawings of the vehicle identification number (completed example with dimensions):
9.17.4.1.	The meaning of characters in the second section and, if applicable, in the third section used to comply with the requirements of section 5.3 of ISO Standard 3779-1983 shall be explained:
9.17.4.2.	If characters in the second section are used to comply with the requirements of section 5.4 of ISO Standard 3779-1983 these characters shall be indicated:
11.	CONNECTIONS BETWEEN TOWING VEHICLES AND TRAILERS AND SEMI-TRAILERS
11.1.	Class and type of the coupling device(s) fitted or to be fitted:
11.5.	Type-approval number(s):
	PART II
Matrix showing	ng the combinations of the entries listed in Part I within the versions and variants of the vehicle type

versions and variants of the vehicle type

Item No	All	Version 1	Version 2	Version 3	Version n

Notes:

- (a) A separate matrix shall be compiled for each variant within the type.
- (b) Entries for which there are no restrictions on their combination within a variant shall be listed in the column headed 'all'.

- (c) The above information may be presented in an alternative layout or merged with the information supplied in Part I.
- (d) Each variant and each version shall be identified by an alphanumerical code consisting of a combination of letters and numbers, which shall also be indicated in the certificate of conformity (Annex IX) of the vehicle concerned.
- (e) Variant(s) which fall(s) under Annex XI shall be identified by a specific alphanumerical code.

PART III

Type-approval numbers

Supply the information required by the following table in respect of the applicable subjects for this vehicle in Annex IV or Annex XI. (All relevant approvals for each subject shall be included. However, information in respect of components need not be given here so long as such information is included in the approval certificate relating to the installation prescriptions).

Subject	Type-approval number or test report number (***)	Member State or Contracting Party (*) issuing the type- approval (**) or test report (***)	Extension date	Variant (s)/version(s)

- (*) Contracting Parties to the Revised 1958 Agreement.
- (**) To be indicated if not obtainable from the type-approval number.
- (***) To be indicated when the manufacturer applies the provisions of Article 9(6). In such a case, the applied regulatory act shall be specified in the second column.

Signed:					
	in company:				

LIST OF REGULATORY ACTS SETTING THE REQUIREMENTS FOR THE PURPOSE OF EC TYPE-APPROVAL OF VEHICLES

PART I

List of regulatory acts for EC type-approval of vehicles produced in unlimited series

Item	Subject	Damilata ma a da mafanana	Official Journal reference					Appl	icability				
nem	Subject	Regulatory act reference	Official Journal reference	M_1	M ₂	M ₃	N ₁	N ₂	N ₃	O ₁	O ₂	O ₃	O ₄
1	Permissible sound level	Directive 70/157/EEC	L 42, 23.2.1970, p. 16	X	X	X	X	X	X				
2	Emissions	Directive 70/220/EEC	L 76, 6.4.1970, p. 1	X	X	X	X	X	X				
2a	Emissions (Euro 5 and 6) light-duty vehicles/access to information	Regulation (EC) No 715/2007	L 171, 29.6.2007, p. 1	X (9)	X (9)		X (9)	X (9)					
3	Fuel tanks/rear protective devices	Directive 70/221/EEC	L 76, 6.4.1970, p. 23	X (5)	X (5)	X (5)	X (5)	X (5)	X (5)	X	X	X	X
4	Rear registration plate space	Directive 70/222/EEC	L 76, 6.4.1970, p. 25	X	X	X	X	X	X	X	X	X	X
5	Steering effort	Directive 70/311/EEC	L 133, 18.6.1970, p. 10	X	X	X	X	X	X	X	X	X	X
6	Door latches and hinges	Directive 70/387/EEC	L 176, 10.8.1970, p. 5	X			X	X	X				
7	Audible warning	Directive 70/388/EEC	L 176, 10.8.1970, p. 12	X	X	X	X	X	X				
8	Indirect vision devices	Directive 2003/97/EC	L 25, 29.1.2004, p. 1	X	X	X	X	X	X				
9	Braking	Directive 71/320/EEC	L 202, 6.9.1971, p. 37	X	X	X	X	X	X	X	X	X	X
10	Radio interference (electromagnetic compatibility)	Directive 72/245/EEC	L 152, 6.7.1972, p. 15	X	X	X	X	X	X	X	X	X	X
11	Diesel smoke	Directive 72/306/EEC	L 190, 20.8.1972, p. 1	X	X	X	X	X	X				
12	Interior fittings	Directive 74/60/EEC	L 38, 11.2.1974, p. 2	X									
13	Anti-theft and immobiliser	Directive 74/61/EEC	L 38, 11.2.1974, p. 22	X	X	X	X	X	X				
14	Protective steering	Directive 74/297/EEC	L 165, 20.6.1974, p. 16	X			X						
15	Seat strength	Directive 74/408/EEC	L 221, 12.8.1974, p. 1	X	X	X	X	X	X				
16	Exterior projections	Directive 74/483/EEC	L 256, 2.10.1974, p. 4	X									

Tr	0.11	P. Landa de Company	000 :-1 11 6					Appl	icability				
Item	Subject	Regulatory act reference	Official Journal reference	M_1	M_2	M ₃	N_1	N ₂	N ₃	O ₁	O ₂	O ₃	O_4
17	Speedometer and reverse gear	Directive 75/443/EEC	L 196, 26.7.1975, p. 1	X	X	X	X	X	X				
18	Plates (statutory)	Directive 76/114/EEC	L 24, 30.1.1976, p. 1	X	X	X	X	X	X	X	X	X	X
19	Seat-belt anchorages	Directive 76/115/EEC	L 24, 30.1.1976, p. 6	X	X	X	X	X	X				
20	Installation of lighting and light signalling devices	Directive 76/756/EEC	L 262, 27.9.1976, p. 1	X	X	X	X	X	X	X	X	X	X
21	Retro reflectors	Directive 76/757/EEC	L 262, 27.9.1976, p. 32	X	X	X	X	X	X	X	X	X	X
22	End-outline, front-position (side), rear-position (side), stop, side marker, daytime running lamps	Directive 76/758/EEC	L 262, 27.9.1976, p. 54	X	X	X	X	X	X	X	X	X	X
23	Direction indicators	Directive 76/759/EEC	L 262, 27.9.1976, p. 71	X	X	X	X	X	X	X	X	X	X
24	Rear registration plate lamps	Directive 76/760/EEC	L 262, 27.9.1976, p. 85	X	X	X	X	X	X	X	X	X	X
25	Headlamps (including bulbs)	Directive 76/761/EEC	L 262, 27.9.1976, p. 96	X	X	X	X	X	X				
26	Front fog lamps	Directive 76/762/EEC	L 262, 27.9.1976, p. 122	X	X	X	X	X	X				
27	Towing hooks	Directive 77/389/EEC	L 145, 13.6.1977, p. 41	X	X	X	X	X	X				
28	Rear fog lamps	Directive 77/538/EEC	L 220, 29.8.1977, p. 60	X	X	X	X	X	X	X	X	X	X
29	Reversing lamps	Directive 77/539/EEC	L 220, 29.8.1977, p. 72	X	X	X	X	X	X	X	X	X	X
30	Parking lamps	Directive 77/540/EEC	L 220, 29.8.1977, p. 83	X	X	X	X	X	X				
31	Seat-belts and restraint systems	Directive 77/541/EEC	L 220, 29.8.1977, p. 95	X	X	X	X	X	X				
32	Forward vision	Directive 77/649/EEC	L 267, 19.10.1977, p. 1	X									
33	Identification of controls, tell-tales and indicators	Directive 78/316/EEC	L 81, 28.3.1978, p. 3	X	X	X	X	X	X				
34	Defrost/demist	Directive 78/317/EEC	L 81, 28.3.1978, p. 27	X	(1)	(1)	(1)	(1)	(1)				
35	Wash/wipe	Directive 78/318/EEC	L 81, 28.3.1978, p. 49	X	(2)	(2)	(2)	(2)	(2)				
36	Heating systems	Directive 2001/56/EC	L 292, 9.11.2001, p. 21	X	X	X	X	X	X	X	X	X	X
37	Wheel guards	Directive 78/549/EEC	L 168, 26.6.1978, p. 45	X									
38	Head restraints	Directive 78/932/EEC	L 325, 20.11.1978, p. 1	X									

	T4	Subject	Damilatam art reference	Official Journal reference	Applicability									
	Item	Subject	Regulatory act reference	Official Journal reference	M_1	M_2	M ₃	N ₁	N ₂	N ₃	O ₁	O ₂	O ₃	Ο ₄
-	39	CO ₂ emissions/fuel consumption	Directive 80/1268/ EEC	L 375, 31.12.1980, p. 36	X			X						
•	40	Engine power	Directive 80/1269/ EEC	L 375, 31.12.1980, p. 46	X	X	X	X	X	X				
-	41	Emissions (Euro IV and V) heavy-duty vehicles.	Directive 2005/55/EC	L 275, 20.10.2005, p. 1	X (10)	X (10)	X	X (10)	X (10)	X				
- -	42	Lateral protection	Directive 89/297/EEC	L 124, 5.5.1989, p. 1					X	X			X	X
▼ <u>M5</u>	43	Spray suppression systems	Directive 91/226/EEC	L 103, 23.4.1991, p. 5				X	X	X	X	X	X	X
▼ <u>M1</u>														
_	44	Masses and dimensions (cars)	Directive 92/21/EEC	L 129, 14.5.1992, p. 1	X									
_	45	Safety glazing	Directive 92/22/EEC	L 129, 14.5.1992, p. 11	X	X	X	X	X	X	X	X	X	X
	46	Tyres	Directive 92/23/EEC	L 129, 14.5.1992, p. 95	X	X	X	X	X	X	X	X	X	X
•	47	Speed limitation devices	Directive 92/24/EEC	L 129, 14.5.1992, p. 154		X	X		X	X				
-	48	Masses and dimensions (other than vehicles referred to in item 44)	Directive 97/27/EC	L 233, 28.8.1997, p. 1		X	X	X	X	X	X	X	X	X
•	49	External projections of cabs	Directive 92/114/EEC	L 409, 31.12.1992, p. 17				X	X	X				
•	50	Couplings	Directive 94/20/EC	L 195, 29.7.1994, p. 1	X (3)	X (3)	X (3)	X (3)	X (3)	X (3)	X	X	X	X
•	51	Flammability	Directive 95/28/EC	L 281, 23.11.1995, p. 1			X							
•	52	Buses and coaches	Directive 2001/85/EC	L 42, 13.2.2002, p. 1		X	X							
-	53	Frontal impact	Directive 96/79/EC	L 18, 21.1.1997, p. 7	X (6)									
-	54	Side impact	Directive 96/27/EC	L 169, 8.7.1996, p. 1	X (11)			X (11)						
-	55	(empty)												
-	56	Vehicles intended for the transport of dangerous goods	Directive 98/91/EC	L 11, 16.1.1999, p. 25				X (4)						
-	57	Front under-run protection	Directive 2000/40/EC	L 203, 10.8.2000, p. 9					X	X				

	Item	Subject	Regulatory act reference	Official Journal reference		Applicability								
	nem	Subject	Regulatory act reference	Official Journal Telefence	M_1	M_2	M_3	N_1	N_2	N_3	O_1	O_2	O_3	O ₄
▼ <u>M2</u>	58	Pedestrian protection	Regulation (EC) No 78/2009	L 35, 4.2.2009, p. 1	X			Х						
▼ <u>M1</u>	59	Recyclability	Directive 2005/64/EC	L 310, 25.11.2005, p. 10	X			X						
<u>₩2</u>														
▼ <u>M1</u>														
	61	Air-conditioning systems	Directive 2006/40/EC	L 161, 14.6.2006, p. 12	X			X (8)						
▼ <u>M4</u>	63	General safety	Regulation (EC) No 661/2009	OJ L 200, 31.7.2009, p. 1.	X	X	X	X	X	X	X	X	X	X

▼M1

- X Regulatory act applicable (see act for details).
- (1) Vehicles of this category shall be fitted with an adequate windscreen defrosting and demisting device.
- (2) Vehicles of this category shall be fitted with adequate windscreen washing and wiping devices.
- (3) The requirements of Directive 94/20/EC shall apply only to vehicles equipped with couplings.
- (4) The requirements of Directive 98/91/EC shall apply only when the manufacturer applies for the type-approval of a vehicle intended for the transport of dangerous goods.
- (5) In case of LPG or CNG vehicles, pending the adoption of the relevant amendments to Directive 70/221/EEC in order to include LPG and CNG tanks, a vehicle approval in accordance with UNECE Regulation No 67, as amended by the 01 series of amendments or UNECE Regulation No 110 is required.
- (6) Not exceeding 2,5 tonnes technically permissible maximum laden mass.

►M2 ————

- (8) Only for vehicles of category N₁, class I as described in the first table in point 5.3.1.4 of Annex I to Directive 70/220/EEC.
- (9) For vehicles with a reference mass not exceeding 2 610 kg. At the manufacturer's request may apply to vehicles with a reference mass not exceeding 2 840 kg.
- (10) For vehicles with a reference mass exceeding 2 610 kg and which did not benefit from the opportunity offered in footnote (9).
- (11) Only applicable to vehicles where the 'Seating reference point ("R" point)' of the lowest seat is not more than 700 mm high above the ground level. The 'R' point is defined in Directive 77/649/EEC.

 ${\it Appendix}$ List of regulatory acts for type-approval of vehicles belonging to the category M_1 , produced in small series pursuant to Article 22

	Subject	Regulatory act reference	Official Journal reference	M_1
1	Permissible sound level	Directive 70/157/EEC	L 42, 23.2.1970, p. 16	A
2	Emissions with the exception of the whole set of requirements relating to On Board Diagnostics (OBDs)	Directive 70/220/EEC	L 76, 6.4.1970, p. 1	A
2a	Emissions (Euro 5 and 6) with the exception of the whole set of requirements relating to On Board Diagnostics (OBDs) and access to information	Regulation (EC) No 715/2007	L 171, 29.6.2007, p. 1	A
3	Fuel tanks/Rear protective devices	Directive 70/221/EEC	L 76, 6.4.1970, p. 23	В
4	Rear registration plate space	Directive 70/222/EEC	L 76, 6.4.1970, p. 25	В
5	Steering effort	Directive 70/311/EEC	L 133, 18.6.1970, p. 10	С
6	Door latches and hinges	Directive 70/387/EEC	L 176, 10.8.1970, p. 5	С
7	Audible warning	Directive 70/388/EEC	L 176, 10.8.1970, p. 12	В
8	Indirect vision devices	Directive 2003/97/EC	L 25, 29.1.2004, p. 1	X (2) B (4)
9	Braking	Directive 71/320/EEC	L 202, 6.9.1971, p. 37	A
10	Radio interference (electromagnetic compatibility)	Directive 72/245/EEC	L 152, 6.7.1972, p. 15	A (1) C (3)
11	Diesel smoke	Directive 72/306/EEC	L 190, 20.8.1972, p. 1	A
12	Interior fittings	Directive 74/60/EEC	L 38, 11.2.1974, p. 2	С
13	Anti-theft and immobiliser	Directive 74/61/EEC	L 38, 11.2.1974, p. 22	A
14	Protective steering	Directive 74/297/EEC	L 165, 20.6.1974, p. 16	С
15	Seat strength	Directive 74/408/EEC	L 221, 12.8.1974, p. 1	С
16	Exterior projections	Directive 74/483/EEC	L 266, 2.10.1974, p. 4	С
17	Speedometer and reverse gear	Directive 75/443/EEC	L 196, 26.7.1975, p. 1	В
18	Plates (statutory)	Directive 76/114/EEC	L 24, 30.1.1976, p. 1	В
19	Seat-belt anchorages	Directive 76/115/EEC	L 24, 30.1.1976, p. 6	В
20	Installation of lighting and light signalling devices	Directive 76/756/EEC	L 262, 27.9.1976, p. 1	В
21	Retro reflectors	Directive 76/757/EEC	L 262, 27.9.1976, p. 32	X
22	End-outline, front position (side), rear- position (side), stop, side marker, daytime running lamps	Directive 76/758/EEC	L 262, 27.9.1976, p. 54	X
23	Direction indicators	Directive 76/759/EEC	L 262, 27.9.1976, p. 71	X
24	Rear registration plate lamps	Directive 76/760/EEC	L 262, 27.9.1976, p. 85	X
25	Headlamps (including bulbs)	Directive 76/761/EEC	L 262, 27.9.1976, p. 96	X
26	Front fog lamps	Directive 76/762/EEC	L 262, 27.9.1976, p. 122	X
27	Towing hooks	Directive 77/389/EEC	L 145, 13.6.1977, p. 41	В
28	Rear fog lamps	Directive 77/538/EEC	L 220, 29.8.1977, p. 60	X
29	Reversing lamps	Directive 77/539/EEC	L 220, 29.8.1977, p. 72	X
30	Parking lamps	Directive 77/540/EEC	L 220, 29.8.1977, p. 83	X
			İ	1

_					
		Subject	Regulatory act reference	Official Journal reference	M_1
•	32	Forward vision	Directive 77/649/EEC	L 267, 19.10.1977, p. 1	A
•	33	Identification of controls, tell-tales and indicators	Directive 78/316/EEC	L 81, 28.3.1978, p. 3	A
•	34	Defrost/demist	Directive 78/317/EEC	L 81, 28.3.1978, p. 27	С
•	35	Wash/wipe	Directive 78/318/EEC	L 81, 28.3.1978, p. 49	С
•	36	Heating system	Directive 2001/56/EC	L 292, 9.11.2001, p. 21	С
	37	Wheel guards	Directive 78/549/EEC	L 168, 26.6.1978, p. 45	В
	39	CO ₂ emissions/Fuel consumption	Directive 80/1268/EEC	L 375, 31.12.1980, p. 36	A
	40	Engine power	Directive 80/1269/EEC	L 375, 31.12.1980, p. 46	C
	41	Emissions (Euro IV and V) heavy-duty vehicles with the exception of the whole set of requirements relating to On Board Diagnostics (OBDs)	Directive 2005/55/EC	L 275, 20.10.2005, p. 1	A
	44	Masses and dimensions (cars)	Directive 92/21/EEC	L 129, 14.5.1992, p. 1	C
	45	Safety glazing	Directive 92/22/EEC	L 129, 14.5.1992, p. 11	X (²) B (⁴)
	46	Tyres	Directive 92/23/EEC	L 129, 14.5.1992, p. 95	X (2) B (4)
	50	Couplings	Directive 94/20/EC	L 195, 29.7.1994, p. 1	X (²) A (⁴)
. <u>-</u>	53	Frontal impact	Directive 96/79/EC	L 18, 21.1.1997, p. 7	N/A
	54	Side impact	Directive 96/27/EC	L 169, 8.7.1996, p. 1	N/A
<u>M2</u>	58	Pedestrian protection	Regulation (EC) No 78/2009	L 35, 4.2.2009, p. 1	N/A (6)
<u>M1</u>	59	Recyclability	Directive 2005/64/EC	L 310, 25.11.2005, p 10	N/A (5)
<u>M2</u>					
<u>M1</u>	61	Air-conditioning system	Directive 2006/40/EC	L 161, 14.6.2006, p. 12	X (²) B (³)
7 <u>M4</u>	63	General safety	Regulation (EC) No 661/2009	OJ L 200, 31.7.2009, p. 1.	P/A

▼M1

- (1) Electronic sub-assembly.
- $(^{2})$ Component.
- Vehicle.
- (4) Installation prescriptions.
- (5) However, Article 7 of Directive 2005/64/EC applies.
- ▶ M2 (6) Any frontal protection system supplied with the vehicle shall comply with the requirements of Regulation (EC) No 78/2009, shall be provided with a type-approval number and shall be marked accordingly. ◀

- X: EC type-approval certificate shall be issued; conformity of production shall be ensured.
- No exemptions permitted except those specified in the regulatory act. Type-approval certificate and type-approval mark are not required. Test reports shall be established by a notified technical service.
- The technical prescriptions of the regulatory act shall be fulfilled. The tests provided for in the regulatory act shall be performed in their entirety; subject to the agreement of the approval authority, they may be performed by the manufacturer himself; the manufacturer may be allowed to issue the technical report; a type-approval certificate does not have to be issued and typeapproval is not required.

 The manufacturer shall demonstrate to the satisfaction of the approval authority that the essential requirements of the regulatory act
- N/A This regulatory act is not applicable (no requirements).
- ▶ M4 P/A This Regulation is partially applicable. The precise scope of application is established in the implementing measures to this Regulation.

PART II

List of UNECE regulations recognised as an alternative to directives or regulations mentioned in Part I

Where reference is made to a separate Directive or Regulation in the table of Part I, an approval issued under the following UNECE Regulations to which the Community has acceded as a Contracting Party to the United Nations Economic Commission for Europe 'Revised 1958 Agreement' by virtue of Council Decision 97/836/EC (¹), or subsequent Council decisions as referred to in Article 3(3) of that Decision, shall be considered as equivalent to an EC type-approval granted under the relevant separate Directive or Regulation.

Any further amendment of the UNECE Regulations listed below (2) shall also be deemed to be equivalent, subject to the Community Decision as referred to in Article 4(2) of Decision 97/836/EC.

	Subject	Basic UNECE Regulation number	Series of amendments
1 (*)	Permissible sound level	51	02
	Replacement silencing systems	59	00
2	Emissions	83	05
	Replacement catalytic converters	103	00
3	Fuel tanks	34	02
	LPG tanks	67	01
	CNG tanks	110	00
	Rear protective device	58	01
5	Steering effort	79	01
6	Door latches and hinges	11	02
7	Audible warning	28	00
8	Indirect vision devices	46	02
9	Braking	13	10
	Braking	13H	00
	Brake linings	90	01
10	Radio interference (electromagnetic compatibility)	10	02
11	Diesel smoke	24	03
12	Interior fittings	21	01
13	Anti-theft	18	03
	Anti-theft and immobiliser	116	00
	Vehicle Alarm Systems	97	01
		116	00
14	Behaviour of steering device under impact	12	03
15	Seat strength	17	07
	Seat strength (buses and coaches)	80	01

⁽¹⁾ OJ L 346, 17.12.1997, p. 78.

⁽²⁾ For subsequent amendments, see UNECE TRANS/WP.29/343 in its latest revision.

	Subject	Basic UNECE Regulation number	Series of amendments		
16	Exterior projections	26	03		
17	Speedometer	39	00		
19	Seat-belt anchorages	14	06		
20	Installation of lighting and light signalling devices	48	03		
21	Retro reflectors	3	02		
22	End-outline/front-position (side)/rear-position (side)/stop lamps	7	02		
	Daytime running lamps	87	00		
	Side marker lamps	91	00		
23	Direction indicators	6	01		
24	Rear registration plate lamp	4	00		
25	Headlamps (R ₂ and HS ₁)	1	02		
25	Headlamps (sealed beam)	5	02		
		8	05		
	Headlamps (H ₄)	20	03		
	Headlamps (halogen sealed beam)	31	02		
	Filament lamps for use in approved lamp units	37	03		
	Headlamps with gas-discharge light sources	98	00		
	Gas-discharge light sources for use in approved gas-discharge lamp units	99	00		
	Headlamps (asymmetrical passing beam)	112	00		
	Adaptative front-lighting systems	123	00		
26	Front fog lamps	19	02		
28	Rear fog lamps	38	00		
29	Reversing lamps	23	00		
30	Parking lamps	77	00		
31	Seat-belts and restraint systems	16	04		
	Child restraints	44	04		
32	Front forward field of vision	125	00		
33	Identification of controls, tell-tales and indicators	121	00		
36	Heating systems	122	00		
38	Head restraints (combined with seats)	17	07		
	Head restraints	25	04		
39	CO ₂ emissions — Fuel consumption	101	00		
40	Engine power	85	00		

	Subject	Basic UNECE Regulation number	Series of amendments		
41	Emissions (Euro IV and V) heavy-duty vehicles	49	04		
42	Lateral protection	73	00		
45	Safety glazing	43	00		
46	Tyres, motor vehicles and their trailers	30	02		
	Tyres, commercial vehicles and their trailers	54	00		
	Temporary-use spare wheels/tyres	64	01		
	Rolling sound	117	01		
47	Speed limitation devices	89	00		
50	Couplings	55	01		
	Close-coupling device	102	00		
51	Flammability	118	00		
52	Buses and coaches	107	02		
	Strength of superstructure (buses and coaches)	66	00		
53	Frontal impact	94	01		
54	Side impact	95	02		
56	Vehicles intended for the transport of dangerous goods	105	04		
57	Front under-run protection	93	00		

Where the separate directive or regulation contains installation requirements, these apply also to components and separate technical units approved in accordance with the UNECE Regulations.

^(*) The numbering of the entries in this table refers to the numbering used in the table of Part I.

ANNEX V

PROCEDURES TO BE FOLLOWED WITH RESPECT TO EC TYPE-APPROVAL

0. Objectives and scope

0.1. This Annex establishes the procedures for the proper operation of the vehicle type-approval in accordance with the provisions of Article 9.

0.2. It also includes:

- (a) the list of international standards which are of relevance for the designation of the technical services in accordance with Article 41;
- (b) the description of the procedure to be followed for the assessment of the skills of technical services in accordance with Article 42;
- (c) the general requirements for the drafting of test reports by technical services.

1. Type-approval process

When receiving an application for vehicle type-approval, the approval authority shall:

- (a) verify that all EC type-approval certificates issued pursuant to the regulatory acts which are applicable for vehicle type-approval cover the vehicle type and correspond to the prescribed requirements;
- (b) by reference to the documentation make sure that the vehicle specifications and data contained in Part I of the vehicle information document are included in the data in the information packages and in the EC type-approval certificates in respect of the relevant regulatory acts;
- (c) when an item number in Part I of the information document is not included in the information package of any of the regulatory acts, confirm that the relevant part or characteristic conforms to the particulars in the information folder;
- (d) on a selected sample of vehicles from the type to be approved carry out or arrange to be carried out inspections of vehicle parts and systems to verify that the vehicle(s) is/are built in accordance with the relevant data contained in the authenticated information package in respect of the relevant EC type-approval certificates;
- (e) carry out or arrange to be carried out relevant installation checks in respect of separate technical units where applicable;
- (f) carry out or arrange to be carried out necessary checks in respect of the presence of the devices provided for in footnotes (1) and (2) of Part I of Annex IV where applicable;
- (g) carry out or arrange to be carried out necessary checks in order to ensure that the requirements provided for in footnote (5) of Part I of Annex IV are fulfilled.

2. Combination of technical specifications

The number of vehicles to be submitted shall be sufficient to permit the proper check of the various combinations to be type-approved according to the following criteria:

Technical specifications	Vehicle category									
Special Specia	M_1	M_2	M_3	N_1	N ₂	N ₃	O_1	O_2	O ₃	O ₄
Engine	X	X	X	X	X	X		_		_
Gear box	X	X	X	X	X	X		_	_	_

▼<u>M6</u>

Technical specifications		Vehicle category									
		M ₂	M ₃	N ₁	N ₂	N ₃	O ₁	O ₂	O ₃	O ₄	
Number of axles		X	X	X	X	X	X	X	X	X	
Powered axles (number, position and inter- connection)	X	X	X	X	X	X			_	_	
Steered axles (number and position)	X	X	X	X	X	X	X	X	X	X	
Body styles		X	X	X	X	X	X	X	X	X	
Number of doors		X	X	X	X	X	X	X	X	X	
Hand of drive	X	X	X	X	X	X	_	_	_	_	
Number of seats	X	X	X	X	X	X		_	_		
Level of equipment		X	X	X	X	X		_	_	_	

3. Specific provisions

Where no approval certificates for any of the relevant regulatory acts are available, the approval authority shall:

- (a) arrange for the necessary tests and checks as required by each of the relevant regulatory acts;
- (b) verify that the vehicle conforms to the particulars in the vehicle information folder and that it meets the technical requirements of each of the relevant regulatory acts;
- (c) carry out or arrange to be carried out relevant installation checks in respect of separate technical units where applicable;
- (d) carry out or arrange to be carried out necessary checks in respect of the presence of the devices provided for in footnotes (1) and (2) of Part I of Annex IV where applicable;
- (e) carry out or arrange to be carried out necessary checks in order to ensure that the requirements provided for in footnote (5) of Part I of Annex IV are fulfilled.

Appendix 1

Standards with which the entities referred to in Article 41 have to comply

- Activities related to testing for type-approval, to be carried out in accordance with the regulatory acts listed in Annex IV:
- 1.1. Category A (tests performed in own facilities):

EN ISO/IEC 17025:2005 on the general requirements for the competence of testing and calibration laboratories.

A technical service designated for category A activities may carry out or supervise the tests provided for in the regulatory acts for which it has been designated, in the facilities of a manufacturer or of a third party.

1.2. Category B (supervising of tests performed in the manufacturer's facilities or in the facilities of a third party):

EN ISO/IEC 17020:2004 on the general criteria for the operation of various types of bodies performing inspection.

Before performing or supervising any test in the facilities of a manufacturer or of a third party, the technical service shall check that the tests facilities and measurement devices comply with the appropriate requirements of the standard referred to in point 1.1.

- 2. Activities related to Conformity of Production
- 2.1. Category C (procedure for the Initial Assessment and surveillance audits of the manufacturer's quality management system):

EN ISO/IEC 17021:2006 on the requirements for bodies providing audit and certification of management systems.

2.2. Category D (inspection or testing of production samples or supervision thereof):

EN ISO/IEC 17020:2004 on the general criteria for the operation of various types of bodies performing inspection.

Appendix 2

Procedure for the assessment of the technical services

1. Purpose of this Appendix

- 1.1. This Appendix establishes the conditions according to which the assessment procedure of the technical services shall be conducted by the competent authority referred to in Article 42.
- 1.2. These requirements shall apply mutatis mutandis to all technical services, irrespective of their legal status (independent organisation, manufacturer or approval authority acting as technical service).

2. Principles of assessing

Assessing shall be characterised by reliance on a number of principles:

- independence which is the basis for the impartiality and objectivity of the conclusions
- an evidence-based approach which guarantees reliable and reproducible conclusions.

Auditors shall show trust and integrity. They shall respect confidentiality and discretion.

They shall report truthfully and accurately findings and conclusions.

3. Skills required of the auditors

- 3.1. The assessments may only be conducted by auditors having the technical and administrative knowledge necessary for such purposes.
- 3.2. The auditors shall have been trained specifically for assessment activities. In addition, they shall have the specific knowledge of the technical area in which the technical service will exercise its activities.
- 3.3. Without prejudice to points 3.1 and 3.2 of this Appendix, the assessment referred to in Article 42 shall be conducted by auditors independent of the activities for which the assessment is conducted.

4. Application for designation

- 4.1. A duly authorised representative of the applicant technical service shall make a formal application to the competent authority that includes the following:
 - (a) general features of the technical service, including corporate entity, name, addresses, legal status and technical resources;
 - (b) a detailed description including curriculum vitae of the personnel in charge of testing and of the managerial staff as evidenced by the skills both educational and professional;
 - (c) in addition to the above, technical services which use virtual testing methods shall provide evidence of their ability to work in a Computer-Aided-x environment;
 - (d) general information concerning the technical service such as its activities, its relationship in a larger corporate entity if any, and addresses of all its physical location(s) to be covered by the scope of designation;
 - (e) an agreement to fulfil the requirements for designation and the other obligations of the technical service as applicable in the relevant Directives;
 - (f) a description of the conformity assessment services that the technical service undertakes in the framework of the applicable regulatory acts and a list of the regulatory acts for which the technical service applies for designation, including limits of capability where applicable;
 - (g) a copy of the quality manual of the technical service.

▼M6

4.2. The competent authority shall review for adequacy the information supplied by the technical service.

5. Resource review

The competent authority shall review its ability to carry out the assessment of the technical service, in terms of its own policy, its competence and the availability of suitable auditors and experts.

6. Subcontracting the assessment

- 6.1. The competent authority may subcontract parts of the assessment to another designation authority or ask for support from technical experts provided by other competent authorities. The subcontractors and experts have to be accepted by the applicant technical service.
- 6.2. The competent authority shall take into account accreditation certificates with adequate scope in order to complete its global assessment of the technical service.

7. Preparation for assessment

- 7.1. The competent authority shall formally appoint an assessment team. The former shall ensure that the expertise brought to each assignment is appropriate. In particular, the team as a whole:
 - (a) shall have appropriate knowledge of the specific scope for which designation is sought; and
 - (b) shall have understanding sufficient to make a reliable assessment of the competence of the technical service to operate within its scope of designation.
- 7.2. The competent authority shall clearly define the assignment given to the assessment team. The task of the assessment team is to review the documents collected from the applicant technical service and to conduct the on-site assessment.
- 7.3. The competent authority shall agree, together with the technical service and the assigned assessment team, to the date and schedule for the assessment. However, it remains the responsibility of the competent authority to pursue a date that is in accordance with the surveillance and reassessment plan.
- 7.4. The competent authority shall ensure that the assessment team is provided with the appropriate criteria documents, previous assessment records, and the relevant documents and records of the technical service.

8. On-site assessment

The assessment team shall conduct the assessment of the technical service at the premises of the technical service from which one or more key activities are performed and, where relevant, shall perform witnessing at other selected locations where the technical service operates.

9. Analysis of findings and assessment report

- 9.1. The assessment team shall analyse all relevant information and evidence gathered during the document and record review and the on-site assessment. This analysis shall be sufficient to allow the team to determine the extent of competence and conformity of the technical service with the requirements for designation.
- 9.2. The competent authority's reporting procedures shall ensure that the following requirements are fulfilled.
- 9.2.1. A meeting shall take place between the assessment team and the technical service prior to leaving the site. At this meeting, the assessment team shall provide a written and/or oral report on its findings obtained from the analysis. An opportunity shall be provided for the technical service to ask questions about the findings, including non-conformities, if any, and their basis.
- 9.2.2. A written report on the outcome of the assessment shall be promptly brought to the attention of the technical service. This assessment report

▼M6

- shall contain comments on competence and conformity, and shall identify non-conformities, if any, to be resolved in order to conform to all of the requirements for designation.
- 9.2.3. The technical service shall be invited to respond to the assessment report and to describe the specific actions taken or planned to be taken, within a defined time, to resolve any identified non-conformities.
- 9.3. The competent authority shall ensure that the responses of the technical service to resolve non-conformities are reviewed to see if the actions appear to be sufficient and effective. If the technical service responses are found not to be sufficient, further information shall be requested. Additionally, evidence of effective implementation of actions taken may be requested, or a follow-up assessment may be carried out to verify effective implementation of corrective actions.
- 9.4. The assessment report shall include, as a minimum the following:
 - (a) unique identification of the technical service;
 - (b) date(s) of the on-site assessment;
 - (c) name(s) of the auditors(s) and/or experts involved in the assessment;
 - (d) unique identification of all premises assessed;
 - (e) proposed scope of designation that was assessed;
 - (f) a statement on the adequacy of the internal organisation and procedures adopted by the technical service to give confidence in its competence, as determined through its fulfilment of the requirements for designation;
 - (g) information on the resolution of all non-conformities;
 - (h) a recommendation of whether the applicant should be designated or confirmed as technical service and, if so, the scope of designation.

10. Granting/confirming a designation

- 10.1. The approval authority shall, without undue delay, make the decision on whether to grant, confirm or extend designation on the basis of the report (s) and any other relevant information.
- 10.2. The approval authority shall provide a certificate to the technical service. This certificate shall identify the following:
 - (a) the identity and logo of the approval authority;
 - (b) the unique identity of the designated technical service;
 - (c) the effective date of granting of designation and the expiry date;
 - (d) a brief indication of or a reference to the scope of designation (applicable directives, regulations or part of them);
 - (e) a statement of conformity and a reference to the present Directive.

11. Reassessment and surveillance

- 11.1. Reassessment is similar to an initial assessment except that experience gained during previous assessments shall be taken into account. Surveillance on-site assessments are less comprehensive than reassessments.
- 11.2. The competent authority shall design its plan for reassessment and surveillance of each designated technical service so that representative samples of the scope of designation are assessed on a regular basis.
 - The interval between on-site assessments, whether reassessment or surveillance, depends on the proven stability that the technical service has reached.
- 11.3. When, during surveillance or reassessments, non-conformities are identified, the competent authority shall define strict time limits for corrective actions to be implemented.
- 11.4. When the corrective or improvement actions have not been taken within the agreed timeframe or are not deemed to be sufficient, the competent authority shall adopt appropriate measures, such as conducting a further

▼<u>M6</u>

- assessment or suspending/withdrawing the designation for one or more of the activities for which the technical service has been designated.
- 11.5. When the competent authority decides to suspend or withdraw the designation of a technical service, it shall inform the latter by registered mail. In any case, the competent authority shall adopt all the necessary measures to ensure the continuity of the activities already undertaken by the technical service.

12. Records on designated technical services

- 12.1. The competent authority shall maintain records on technical services to demonstrate that requirements for designation, including competence, have been effectively fulfilled.
- 12.2. The competent authority shall keep the records on technical services secure to ensure confidentiality.
- 12.3. Records on technical services shall include at least the following:
 - (a) relevant correspondence;
 - (b) assessment records and reports;
 - (c) copies of designation certificates.

Appendix 3

General requirements concerning the format of the test reports

- For each of the regulatory acts listed in Part I of Annex IV, the test report shall comply with the provisions of Standard EN ISO/IEC 17025:2005. In particular it shall include the information mentioned in point 5.10.2, including footnote (1) of that Standard.
- The template of the test reports shall be laid down by the approval authority in accordance with its rules of good practice.
- The test report shall be drafted in the official language of the Community determined by the approval authority.
- 4. Moreover it shall include at least the following information:
 - (a) the identification of the vehicle, component or separate technical unit tested;
 - (b) a detailed description of the vehicle, component or separate technical unit characteristics in connection with the regulatory act;
 - (c) the results of the measurements specified in the relevant regulatory acts and, when required, the limits or thresholds which are to be met;
 - (d) in regard to each measurement mentioned in point 4(c) the relevant decision: passed or failed;
 - (e) a detailed statement of compliance with the various provisions which are to be met, i.e. such provisions for which it is not required to make measurements.

Example from Section 3.2.2 of Annex I to Council Directive 76/114/EEC (1):

'Check that the vehicle identification number is placed in such a way that it cannot be obliterated or deteriorate';

the report shall include a statement such as: 'the place of stamping the vehicle identification number fulfils the requirements of Section 3.2.2 of Annex I':

(f) when test methods other than those prescribed in the regulatory acts are permitted the report shall include a description of the test method used for performing the test.

The same applies when alternative provisions in the regulatory acts may be used;

(g) pictures taken during testing, the number of which shall be decided by the approval authority.

In the case of virtual testing, screen prints or other suitable evidence may replace pictures;

- (h) conclusions drawn up;
- when opinions and interpretations have been made, they shall be documented properly and marked as such in the test report.
- 5. When the tests are conducted on a vehicle, component or technical unit that combines a number of most unfavourable features with regard to the required level of performance to be achieved (i.e. the worst-case), the test report shall include a reference stating how the selection has been made by the manufacturer in agreement with the approval authority.

ANNEX VI

MODELS OF THE TYPE-APPROVAL CERTIFICATE

MODEL A

(to be used for type-approval of a vehicle)

Maximum format: A4 (210 × 297 mm)

EC VEHICLE TYPE-APPROVAL CERTIFICATE

Stamp of type-approval authority

Communication concerning: Of a type of:

EC type-approval (¹)
 complete vehicle (¹)

— extension of EC type-approval (¹) — completed vehicle (¹)

— refusal of EC type-approval (¹) — incomplete vehicle (¹)

withdrawal of EC type-approval (¹) — vehicle with complete and incomplete variants (¹)

— vehicle with completed and

incomplete variants (1)

with regard to Directive 2007/46/EC as last amended by Directive/.../EC / Regulation (EC) No. .../... $(^1)$

EC type-approval number:

Reason for extension:

SECTION I

- 0.1. Make (trade name of manufacturer):
- 0.2. Type:
- 0.2.1. Commercial name(s) (2):
- 0.3. Means of identification of type, if marked on the vehicle:
- 0.3.1. Location of that marking:
- 0.4. Category of vehicle (3):
- 0.5. Name and address of manufacturer of the complete vehicle (1):

Name and address of manufacturer of the base vehicle (1) (4):

Name and address of manufacturer of the latest built stage of the incomplete vehicle (1) (4):

Name and address of manufacturer of the completed vehicle (1) (4):

- 0.8. Name(s) and address(es) of assembly plant(s):
- 0.9. Name and address of the manufacturer's representative (if any):

SECTION II

The undersigned hereby certifies the accuracy of the manufacturer's description in the attached information document of the vehicle(s) described above ((a) sample(s) having been selected by the EC type-approval authority and submitted by the manufacturer as prototype(s) of the vehicle type) and that the attached test results are applicable to the vehicle type.

⁽¹⁾ Delete where not applicable.

⁽²⁾ If not available at the time of granting the type-approval, this item shall be completed at the latest when the vehicle is introduced on the market.

⁽³⁾ As defined in Annex II.A.

⁽⁴⁾ See side 2.

▼M1

1. For complete and completed vehicles/variants (1):

The vehicle type meets/does not meet (¹) the technical requirements of all the relevant regulatory acts as prescribed in Annex IV and Annex XI (¹) (²) to Directive 2007/46/EC.

2. For incomplete vehicles/variants (1):

The vehicle type meets/does not meet (1) the technical requirements of the regulatory acts listed in the table on side 2.

- 3. The approval is granted/refused/withdrawn (1).
- 4. The approval is granted in accordance with Article 20 and the validity of the approval is thus limited to dd/mm/yy.

(Place) (Signature) (Date)

Attachments: Information package.

Test results (see Annex VIII).

Name(s) and specimen(s) of the signature(s) of the person(s) authorised to sign certificates of conformity and a statement of their position in the company.

NB: If this model is used for type-approval pursuant to Articles 20, 22 or 23, it may not bear the heading 'EC Vehicle Type-Approval Certificate', except:

- in the case mentioned in Article 20 where the Commission has decided to allow a Member State to grant a type-approval in accordance with this Directive,
- in the case of vehicles of the category M_1 , type-approved according to the procedure prescribed in Article 22.

⁽¹⁾ Delete where not applicable.

⁽²⁾ See side 2.

▼<u>M1</u>

EC VEHICLE TYPE-APPROVAL CERTIFICATE

Side 2

This EC type-approval is, where incomplete and completed vehicles, variants or versions are concerned, based on the approval(s) for incomplete vehicles listed below:

Stage 1: Manufacturer of the base vehicle:

EC type-approval number:

Dated:

Applicable to variants or versions (as appropriate):

Stage 2: Manufacturer:

EC type-approval number:

Dated

Applicable to variants or versions (as appropriate):

Stage 3: Manufacturer:

EC type-approval number:

Dated:

Applicable to variants or versions (as appropriate):

In the case where the approval includes one or more incomplete variants or versions (as appropriate), list those variants or versions (as appropriate) which are complete or completed.

Complete/completed variant(s):

List of requirements applicable to the approved incomplete vehicle type, variant or version (as appropriate, taking account of the scope and latest amendment to each of the regulatory acts listed below).

Item	Subject	Regulatory act reference	Last amended	Applicable to variant or, if need be, to version

(List only subjects for which an EC type-approval exists.)

In the case of special purpose vehicles, exemptions granted or special provisions applied pursuant to Annex XI and exemptions granted pursuant to Article 20:

Regulatory act reference	Item number	Kind of approval and nature of exemption	Applicable to variant or, if need be, to version

Appendix

List of regulatory acts to which the type of vehicle complies

(to be filled in only in the case of type-approval in accordance with Article 6(3))

	Subject	Regulatory act reference (1)	As amended by	Applicable to versions
1.	Permissible sound level	Directive 70/157/EEC		
2.	Emissions	Directive 70/220/EEC		
2a.	Emissions (Euro 5 and 6) light-duty vehicles/access to information	Regulation (EC) No 715/2007		
3.	Fuel tanks/Rear protective devices	Directive 70/221/EEC		
1.	Rear registration plate space	Directive 70/222/EEC		
5.	Steering effort	Directive 70/311/EEC		
5.	Door latches and hinges	Directive 70/387/EEC		
7.	Audible warning	Directive 70/388/EEC		
3.	Rear visibility	Directive 71/127/EEC		
За.	Indirect vision devices	Directive 2003/97/EC		
€.	Braking	Directive 71/320/EEC		
10.	Radio interference (electromagnetic compatibility)	Directive 72/245/EEC		
11.	Diesel smoke	Directive 72/306/EEC		
12.	Interior fittings	Directive 74/60/EEC		
13.	Anti-theft and immobiliser	Directive 74/61/EEC		
14.	Protective steering	Directive 74/297/EEC		
15.	Seat strength	Directive 74/408/EEC		
16.	Exterior projections	Directive 74/483/EEC		
17.	Speedometer and reverse gear	Directive 75/443/EEC		
18.	Plates (statutory)	Directive 76/114/EEC		
19.	Seat-belt anchorages	Directive 76/115/EEC		
20.	Installation of lighting and light signalling devices	Directive 76/756/EEC		
21.	Retro reflectors	Directive 76/757/EEC		

▼<u>M1</u>

	Subject	Regulatory act reference (1)	As amended by	Applicable to versions
22.	End-outline, front-position (side), rear- position (side), stop, side marker, daytime running lamps	Directive 76/758/EEC		
23.	Direction indicators	Directive 76/759/EEC		
24.	Rear registration plate lamps	Directive 76/760/EEC		
25.	Headlamps (including bulbs)	Directive 76/761/EEC		
26.	Front fog lamps	Directive 76/762/EEC		
27.	Towing hooks	Directive 77/389/EEC		
28.	Rear fog lamps	Directive 77/538/EEC		
29.	Reversing lamps	Directive 77/539/EEC		
30.	Parking lamps	Directive 77/540/EEC		
31.	Seat-belts and restraint systems	Directive 77/541/EEC		
32.	Forward vision	Directive 77/649/EEC		
33.	Identification of controls, tell-tales and indicators	Directive 78/316/EEC		
34.	Defrost/demist	Directive 78/317/EEC		
35.	Wash/wipe	Directive 78/318/EEC		
36.	Heating systems	Directive 2001/56/EC		
37.	Wheel guards	Directive 78/549/EEC		
38.	Head restraints	Directive 78/932/EEC		
39.	CO ₂ emissions/Fuel consumption	Directive 80/1268/EEC		
40.	Engine power	Directive 80/1269/EEC		
41.	Emissions (Euro IV and V) heavy-duty vehicles.	Directive 2005/55/EC		
42.	Lateral protection	Directive 89/297/EEC		
43.	Spray-suppression systems	Directive 91/226/EEC		
44.	Masses and dimensions (cars)	Directive 92/21/EEC		
45.	Safety glazing	Directive 92/22/EEC		
46.	Tyres	Directive 92/23/EEC		

▼<u>M1</u>

		Subject	Regulatory act reference (1)	As amended by	Applicable to versions
	47.	Speed limitation devices	Directive 92/24/EEC		
	48.	Masses and dimensions (other than vehicles referred to in item 44)	Directive 97/27/EC		
	49.	External projections of cabs	Directive 92/114/EEC		
	50.	Couplings	Directive 94/20/EC		
	51.	Flammability	Directive 95/28/EC		
	52.	Buses and coaches	Directive 2001/85/EC		
	53.	Frontal impact	Directive 96/79/EC		
	54.	Side impact	Directive 96/27/EC		
	56.	Vehicles intended for the transport of dangerous goods	Directive 98/91/EC		
	57.	Front under-run protection	Directive 2000/40/EC		
▼ <u>M2</u>	58.	Pedestrian protection	Regulation (EC) No 78/2009		
▼ <u>M1</u>	59.	Recyclability	Directive 2005/64/EC		
▼ <u>M2</u>					
▼ <u>M1</u>	61.	Air-conditioning systems	Directive 2006/40/EC		
▼ <u>M4</u>	63.	General safety	Regulation (EC) No 661/2009		

▼<u>M1</u>

(1) Or UNECE Regulations that are considered to be equivalent.

MODEL B

(to be used for type-approval of a system or type-approval of a vehicle with regard to a system)

Maximum format: A4 (210 × 297 mm)

EC TYPE-APPROVAL CERTIFICATE

Stamp of type-approval authority

Communication concerning:

- EC type-approval (¹)
 extension of EC type-approval (¹)
 of a type of system/type of a vehicle with regard to a system (¹)
- refusal of EC type-approval (¹)
 withdrawal of EC type-approval (¹)

with regard to Directive .../.../EC / Regulation (EC) No .../... (¹), as last amended by Directive .../.../EC / Regulation (EC) No .../... (¹)

EC type-approval number:

Reason for extension:

SECTION I

- 0.1. Make (trade name of manufacturer):
- 0.2. Type:
- 0.2.1. Commercial name(s) (if available):
- 0.3. Means of identification of type, if marked on the vehicle (2):
- 0.3.1. Location of that marking:
- 0.4. Category of vehicle (3):
- 0.5. Name and address of manufacturer:
- 0.8. Name(s) and address(es) of assembly plant(s):
- 0.9. Name and address of the manufacturer's representative (if any):

SECTION II

- 1. Additional information (where applicable): see Addendum.
- 2. Technical service responsible for carrying out the tests:
- 3. Date of test report:
- 4. Number of test report:
- 5. Remarks (if any): see Addendum.
- 6. Place:
- 7. Date:
- 8. Signature:

Attachments: Information package

Test report

⁽¹⁾ Delete where not applicable.

⁽²⁾ If the means of identification of type contains characters not relevant to describe the vehicle, component or separate technical unit types covered by this information document, such characters shall be represented in the documentation by the symbol '?' (e.g. ABC??123??).

⁽³⁾ As defined in Annex II, Section A.

▼<u>M1</u>

Addendum

to EC type-approval certificate No ...

- 1. Additional information
- 1.1. [...]:
- 1.1.1. [...]:
- [...]
- 2. Type-approval number of each component or separate technical unit installed on the vehicle type to comply with this Directive or Regulation
- 2.1. [...]:
- 3. Remarks
- 3.1. [...]:

MODEL C

(to be used for component/separate technical unit type-approval)

Maximum format: A4 (210 × 297 mm)

EC TYPE-APPROVAL CERTIFICATE

Stamp of type-approval authority

Communication concerning:

- EC type-approval (¹)
 extension of EC type-approval (¹)
 of a type of component/separate technical unit (¹)
- refusal of EC type-approval (1)
- withdrawal of EC type-approval (¹)

with regard to Directive .../.../EC / Regulation (EC) No .../... (¹), as last amended by Directive .../.../EC / Regulation (EC) No .../... (¹)

EC type-approval number:

Reason for extension:

SECTION I

- 0.1. Make (trade name of manufacturer):
- 0.2. Type:
- 0.3. Means of identification of type, if marked on the component/separate technical unit (1) (2):
- 0.3.1. Location of that marking:
- 0.5. Name and address of manufacturer:
- 0.7. In the case of components and separate technical units, location and method of affixing of the EC approval mark:
- 0.8. Name(s) and address(es) of assembly plant(s):
- 0.9. Name and address of the manufacturer's representative (if any):

SECTION II

- 1. Additional information (where applicable): see Addendum
- 2. Technical service responsible for carrying out the tests:
- 3. Date of test report:
- 4. Number of test report:
- 5. Remarks (if any): see Addendum
- 6. Place:
- 7. Date:
- 8. Signature:

Attachments: Information package.

Test report.

⁽¹⁾ Delete where not applicable.

⁽²⁾ If the means of identification of type contains characters not relevant to describe the vehicle, component or separate technical unit types covered by this information document, such characters shall be represented in the documentation by the symbol "?" (e.g., ABC??123??).

▼<u>M1</u>

Addendum

to EC type-approval certificate No ...

- 1. Additional information
- 1.1. [...]:
- 1.1.1. [...]:
- [...]
- 2. Restriction of use of the device (if any)
- 2.1. [...]:
- 3. Remarks
- 3.1. [...]:

ANNEX VII

EC TYPE-APPROVAL CERTIFICATE NUMBERING SYSTEM (1)

 The EC type-approval number shall consist of four sections for whole vehicle type-approvals and five sections for system, component, and separate technical unit type-approvals as detailed below. In all cases, the sections shall be separated by the '*' character.

Section 1: The lower case letter 'e' followed by the distinguishing number of the Member State issuing the EC type-approval:

1	for Germany;	19	for Romania;
2	for France;	20	for Poland;
3	for Italy;	21	for Portugal;
4	for the Netherlands;	23	for Greece;
5	for Sweden;	24	for Ireland.
6	for Belgium;	26	for Slovenia;
7	for Hungary;	27	for Slovakia;
8	for the Czech Republic;		,
9	for Spain;	29	for Estonia;
11	for the United Kingdom;	32	for Latvia;
12	for Austria;	34	for Bulgaria;
13	for Luxembourg;	36	for Lithuania;
17	for Finland;	49	for Cyprus;
18	for Denmark;	50	for Malta.

- Section 2: The number of the base directive or regulation.
- Section 3: The number of the latest amending directive or regulation including implementing acts applicable to the type-approval.
 - in the case of whole vehicle type-approvals, this means the latest directive or regulation amending an Article (or Articles) of Directive 2007/46/EC,
 - in the case of whole vehicle type-approvals granted in accordance with the procedure described in Article 22, this means the latest directive or regulation amending an Article (or Articles) of Directive 2007/46/EC, except that the two first digits (e.g. 20) are replaced by the letters KS in block capitals,
 - this means the latest directive or regulation containing the actual provisions with which the system, component or technical unit conforms,
 - should a directive or regulation including their implementing acts contain different technical prescriptions to be applied from specific dates, Section 3 shall be followed with an alphabetical character to clearly identify against which technical prescriptions the approval was granted. When different vehicle categories are concerned, the character may also refer to a specific vehicle category.
- Section 4: A four-digit sequential number (with leading zeros as applicable) for EC Whole vehicle type-approvals, or four or five digits for type-approval pursuant to a separate directive or regulation to denote the base type-approval number. The sequence shall start from 0001 for each base directive or regulation.
- Section 5: A two-digit sequential number (with leading zeros if applicable) to denote the extension. The sequence shall start from 00 for each base approval number.

Components and separate technical units shall be marked in accordance with the provisions of the relevant regulatory acts.

▼M1

In the case of a type-approval for a whole vehicle, Section 2 shall be omitted.

However, in the case of a national type-approval granted for vehicles produced in small series pursuant Article 23, Section 3 shall be replaced by the letters NKS in block capitals

- 3. On the vehicle's statutory plate(s) only, Section 5 shall be omitted.
- 4. Layouts of the type-approval numbers
- 4.1. Example of a third type-approval (which as yet no extension) issued by France
 - (a) to Directive 71/320/EEC:

e2*71/320*2002/2078*00003*00

(b) to Directive 2005/55/EC:

e2*2005/2055*2006/51 D*00003*00 — in the case of a directive or regulation with different technical prescriptions (see section 3).

4.2. Example of the second extension to the fourth vehicle type-approval issued by the United Kingdom:

e11*2007/2046*0004*02

4.3. Example of a whole vehicle type-approval granted to a vehicle produced in small series issued by Luxembourg, pursuant to Article 22:

e13*KS07/46*0001*00.

4.4. Example of a national type-approval granted to a vehicle produced in small series issued by the Netherlands, pursuant to Article 23:

e4*NKS*0001*00.

4.5. Example of the type-approval number to be stamped on the vehicle's statutory plate(s):

e11*2007/2046*0004.

Annex VII does not apply to UNECE Regulations listed in Annex IV.
 Type-approvals granted in accordance with UNECE Regulations shall
 continue to use the appropriate numbering provided for in the respective
 Regulations.

Appendix

EC component and separate technical unit type-approval mark

- The EC component and separate technical unit type-approval mark shall consist of:
- 1.1. A rectangle surrounding the lower-case letter 'e' followed by the distinguishing letter(s) or number of the Member State which has granted the EC component or separate technical unit type-approval:

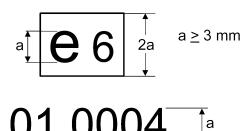
1	For Germany	19	For Romania
2	For France	20	For Poland
3	For Italy	21	For Portugal
4	For the Netherlands	23	For Greece
5	For Sweden	24	For Ireland
6	For Belgium	26	For Slovenia
7	For Hungary	27	For Slovakia
8	For the Czech Republic	_,	
9	For Spain	29	For Estonia
11	For the United Kingdom	32	For Latvia
12	For Austria	34	For Bulgaria
13	For Luxembourg	36	For Lithuania
17	For Finland	49	For Cyprus
18	For Denmark	50	For Malta

- 1.2. In the vicinity of the rectangle the 'base approval number' contained in Section 4 of the type-approval number preceded by the two figures indicating the sequence number assigned to the latest major technical amendment to the relevant separate directive or regulation.
- 1.3. An additional symbol or symbols located above the rectangle, enabling certain characteristics to be identified. This further information is specified in the relevant separate directives or regulations.
- The component or separate technical unit type-approval mark is affixed to the separate technical unit or component in such a way as to be indelible and clearly legible.
- An example of a component or separate technical unit type-approval mark is contained in the Addendum.

▼<u>M1</u>

Addendum to appendix 1

Example of a component or separate technical unit type-approval mark



Legend: the above component type-approval was issued by Belgium under number 0004. 01 is a sequential number denoting the level of technical requirements to which this component fulfils. The sequential number is attributed in accordance with the relevant separate directive or regulation.

NB: The additional symbols are not shown on this example.

ANNEX VIII

TEST RESULTS

(To be completed by the type-approval authority and attached to the vehicle EC type-approval certificate)

In each case, the information must make clear to which variant and version it is applicable. One version may not have more than one result. However, a combination of several results per version indicating the worst case is permissible. In the latter case, a note shall state that for items marked (*) only worst case results are given.

1. Results of the sound level tests

Number of the base regulatory act and latest amending regulatory act applicable to the approval. In case of a regulatory act with two or more implementation stages, indicate also the implementation stage:

Variant/Version:	 	
Moving (dB(A)/E):	 	
Stationary (dB(A)/E):	 	
at (min ⁻¹):	 	

2. Results of the exhaust emission tests

2.1. Emissions from motor vehicles

Indicate the latest amending regulatory act applicable to the approval. In case the regulatory act has two or more implementation stages, indicate also the implementation stage:

 $Fuel(s)\,(^1)\,\dots\,$ (diesel, petrol, LPG, NG, Bi-fuel: petrol/LPG, Bi-fuel: petrol/NG, ethanol $\dots)$

2.1.1. Test type I (2) vehicle emissions in the test cycle after a cold start

Variant/Version:	 	
СО	 	
НС	 	
NO _x		
HC + NO _x		
Particulates	 	

2.1.2. Test type II (2) emissions data required for roadworthiness:

Type II, low idle test:

Variant/Version:	 	
CO %	 	
Engine speed	 	
Engine oil temperature	 	

⁽¹⁾ When restrictions for the fuel are applicable, indicate these restrictions (e.g. for natural gas the L range or the H range).

⁽²⁾ Repeat for petrol and gaseous fuel in the case of a vehicle that can run either on petrol or on a gaseous fuel. The vehicles can be fuelled with both petrol and a gaseous fuel but, where the petrol system is fitted for emergency purposes or starting only and of which the petrol tank cannot contain more than 15 litres of petrol will be regarded for the test as vehicles which can only run a gaseous fuel.

Type II, high idle test:

Variant/Version:	 	
CO %	 	
Lambda Value	 	
Engine speed		
Engine oil temperature	 	

- 2.1.3. Result of type III test: ...
- 2.1.4. Result of type IV test (evaporative test): ... g/test
- 2.1.5. Result of type V test on durability:
 - Durability type: 80 000 km/100 000 km/not applicable (1)
 - Deterioration factor DF: calculated/fixed (1)
 - Value of specification:

CO: ...

HC: ...

NO_x: ...

2.1.6. Result of type VI test on emissions by low ambient temperature:

Variant/Version:	 	
CO g/km		
HC g/km		

- 2.1.7. OBD: yes/no (1)
- 2.2. Emissions from engines for use in vehicles.

Indicate and latest amending regulatory act applicable to the approval. In case the regulatory act has two or more implementation stages, indicate also the implementation stage: ...

2.2.1. Results of the ESC test (3)

CO: g/kWhTHC: g/kWhNO_x: g/kWhPT: g/kWh

2.2.2. Result of the ELR test (3)

Smoke value: ... m⁻¹

2.2.3. Result of the ETC test (3)

CO: g/kWhTHC: g/kWh (3) NMHC: g/kWh (3) CH₄: g/kWh (3) NO_x: g/kWh (3) PT: g/kWh (3)

⁽¹⁾ Delete where not applicable.

⁽²⁾ When restrictions for the fuel are applicable, indicate these restrictions (e.g. for natural gas the L range or the H range).

⁽³⁾ If applicable.

▼<u>B</u>

2.3. Diesel smoke

Indicate the latest amending regulatory act applicable to the approval. In case the regulatory act has two or more implementation stages, indicate also the implementation stage:

2.3.1. Results of the test under free acceleration

Variant/Version:	 	
Corrected value of the absorption coefficient (m ⁻¹):	 	
Normal engine idling speed		
Maximum engine speed		
Oil temperature (min./max.)		

3. Results of the CO₂ emission/fuel consumption tests (1) (2)

Number of the base regulatory act and the latest amending regulatory act applicable to the approval:

Variant/Version:	 •••	
CO ₂ mass emission (urban conditions) (g/km)	 	
CO ₂ mass emission (extraurban conditions) (g/km)	 	
CO ₂ mass emission (combined) (g/km)	 	
Fuel consumption (urban conditions) (1/100 km) (3)	 	
Fuel consumption (extra-urban conditions) (1/100 km) (³)	 	
Fuel consumption (combined) (1/100 km) (³)	 	

⁽¹⁾ If applicable.

⁽²⁾ Repeat for petrol and gaseous fuel in the case of a vehicle that can run either on petrol or on a gaseous fuel. The vehicles can be fuelled with both petrol and a gaseous fuel but, where the petrol system is fitted for emergency purposes or starting only and of which the petrol tank cannot contain more than 15 litres of petrol will be regarded for the test as vehicles which can only run a gaseous fuel.

⁽³⁾ For vehicles fuelled with NG, the unit '1/100 km' is replaced by 'm³/100 km'.

ANNEX IX

EC CERTIFICATE OF CONFORMITY

0. OBJECTIVES

The certificate of conformity is a statement delivered by the vehicle manufacturer to the buyer in order to assure him that the vehicle he has acquired complies with the legislation in force in the European Union at the time it was produced.

The certificate of conformity also serves the purpose to enable the competent authorities of the Member States to register vehicles without having to require the applicant to supply additional technical documentation.

For these purposes, the certificate of conformity has to include:

- (a) the Vehicle Identification Number;
- (b) the exact technical characteristics of the vehicle (i.e. it is not permitted to mention any range of value in the various entries).

1. GENERAL DESCRIPTION

- 1.1. The certificate of conformity shall consist of two parts.
 - (a) SIDE 1, which consists of a statement of compliance by the manufacturer. The same template is common to all vehicle categories.
 - (b) SIDE 2, which is a technical description of the main characteristics of the vehicle. The template of side 2 is adapted to each specific vehicle category.
- 1.2. The certificate of conformity shall be established in a maximum format A4 (210 \times 297 mm) or a folder of maximum format A4.
- 1.3. Without prejudice to the provisions in Section O(b), the values and units indicated in the second part shall be those given in the type-approval documentation of the relevant regulatory acts. In case of conformity of production checks the values shall be verified according to the methods laid down in the relevant regulatory acts. The tolerances allowed in those regulatory acts shall be taken into account.

2. SPECIAL PROVISIONS

- 2.1. Model A of the certificate of conformity (complete vehicle) shall cover vehicles which can be used on the road without requiring any further stage for their approval.
- 2.2. Model B of the certificate of conformity (completed vehicles) shall cover vehicles which have undergone a further stage for their approval.

This is the normal result of the multi-stage approval process (e.g. a bus built by a second stage manufacturer on a chassis built by a vehicle manufacturer).

The additional features added during the multi-stage process shall be described briefly.

2.3. Model C of the certificate of conformity (incomplete vehicles) shall cover vehicles which need a further stage for their approval (e.g. truck chassis).

Except for tractors for semi-trailers, certificates of conformity covering chassis-cab vehicles belonging to category N shall be of Model C.

PART I

COMPLETE AND COMPLETED VEHICLES

MODEL A1 — SIDE 1

COMPLETE VEHICLES EC CERTIFICATE OF CONFORMITY

Side 1 The undersigned [..... (Full name and position)] hereby certifies that the vehicle: 0.1. Make (Trade name of manufacturer): 0.2. Type: Variant (a): Version (a): 0.2.1. Commercial name: Vehicle category: 0.5. Name and address of manufacturer: 0.6. Location and method of attachment of the statutory plates: Location of the vehicle identification number: 0.9. Name and address of the manufacturer's representative (if any): 0.10. Vehicle identification number: conforms in all respects to the type described in approval (..... type-approval number including extension number) issued on (...... date of issue) and can be permanently registered in Member States having right/left (b) hand traffic and using metric/imperial (c) units for the speedometer (d). (Signature): (Place) (Date): ...

MODEL A2 — SIDE 1

COMPLETE VEHICLES TYPE-APPROVED IN SMALL SERIES

[Year]	[Sequential number]
--------	---------------------

EC CERTIFICATE OF CONFORMITY

Side 1

The und	The undersigned [(Full name and position)] hereby certifies that the vehicle:		
0.1. N	Make (Trade name of manufacturer):		
0.2. T	Туре:		
V	Variant (a):		
V	Version (a):		
0.2.1. (Commercial name:		
0.4. V	Vehicle category:		
0.5. N	Name and address of manufacturer:		
0.6. L	Location and method of attachment of the statutory plates:		
I	Location of the vehicle identification number:		
0.9. N	Name and address of the manufacturer's representative (if any):		
0.10. V	Vehicle identification number:		
conforms in all respects to the type described in approval (type-approval number including extension number) issued on (date of issue) and			
can be permanently registered in Member States having right/left (b) hand traffic and using metric/imperial (c) units for the speedometer (d).			
(Place)	(Date): (Signature):		

MODEL B — SIDE 1

COMPLETED VEHICLES

EC CERTIFICATE OF CONFORMITY

Side 1

The uvehicl	undersigned [(Full name and position)] hereby certifies that the e:
0.1.	Make (Trade name of the manufacturer):
0.2.	Type:
	Variant (a):
	Version (a):
0.2.1.	Commercial name:
0.4.	Vehicle category:
0.5.	Name and address of the manufacturer:
0.6.	Location and method of attachment of the statutory plates:
	Location of the vehicle identification number:
0.9.	Name and address of the manufacturer's representative (if any):
0.10.	Vehicle identification number:
	(a) has been completed and altered $(^{\rm l})$ as follows:
	(b) conforms in all respects to the type described in approval (type-approval number including extension number) issued on (
	(c) can be permanently registered in Member States having right/left (b) hand traffic and using metric/imperial (c) units for the speedometer (d).
(Place) (Date): (Signature):

Attachments: Certificate of conformity delivered at each previous stage.

SIDE 2

VEHICLE CATEGORY M_1

(complete and completed vehicles)

Side 2		
General construction characteristics		
1.	Number of axles: and wheels:	
3.	Powered axles (number, position, interconnection):	
Main	dimensions	
4.	Wheelbase (e): mm	
4.1.	Axle spacing: 1-2: mm 2-3: mm 3-4: mm	
5.	Length: mm	
6.	Width: mm	
7.	Height: mm	
Masse	s	
13.	Mass of the vehicle in running order: kg (f)	
16.	Technically permissible maximum masses	
16.1.	Technically permissible maximum laden mass: kg	
16.2.	Technically permissible mass on each axle: 1 kg 2 kg 3 kg etc.	
16.4.	Technically permissible maximum mass of the combination: kg	
18.	Technically permissible maximum towable mass in case of:	
18.1.	Drawbar trailer: kg	
18.3.	Centre-axle trailer: kg	
18.4.	Unbraked trailer: kg	
	Technically permissible maximum static vertical mass at the coupling point: kg	
Power	plant	
20.	Manufacturer of the engine:	
21.	Engine code as marked on the engine:	
22.	Working principle:	
23.	Pure electric: yes/no (¹)	
23.1.	Hybrid [electric] vehicle: yes/no (1)	
24.	Number and arrangement of cylinders:	
25.	Engine capacity: cm ³	
26.	Fuel: Diesel/petrol/LPG/NG — Biomethane/Ethanol/Biodiesel/Hydrogen $(^1)$	
26.1.	Mono fuel/Bi fuel/Flex fuel (1)	
27.	Maximum net power (g):	
Maximum speed		

Maximum speed: km/h

▼<u>M3</u>

Axles	and suspension				
30.	Axle(s) track: 1 m	m 2 m	m 3 mm		
35.	Tyre/wheel combination (h):				
Brake	es				
36.	Trailer brake connections mech	anical/electric/pneum	natic/hydraulic (1)		
Body	work				
38.	Code for bodywork (i):				
40.	Colour of vehicle (i):				
41.	Number and configuration of d	oors:			
42.	Number of seating positions (ir	cluding the driver)	(^k):		
42.1.	Seat(s) designated for use only	when the vehicle is	stationary:		
42.3.	Number of wheelchair user acc	essible position:			
Envir	onmental performances				
46.	Sound level				
	Stationary: dB(A) at engine speed:	min ⁻¹		
	Drive-by: dB(A)				
47.	Exhaust emission level (1): Euro				
48.	Exhaust emissions (m):				
	Number of the base regulatory act and latest amending regulatory act applicable:				
	1.1. test procedure: Type I or ESC (¹)				
	CO: HC: NO _x : HC + NO _x :				
	Particulates:				
	Smoke opacity (ELR):	(m ⁻	1)		
	1.2. test procedure: Type I (Eu	ro 5 or 6 (1))			
	CO: THC:	NMHC:	NO _x :		
	THC + NO _x : Particul	ates (mass): Pa	articles (number):		
	2. test procedure: ETC (if ap	plicable)			
	CO: NO _x : NMHC	: THC: CH ₄	: Particulates:		
48.1.	Smoke corrected absorption coef	efficient:	(m ⁻¹)		
49.	CO ₂ emissions/fuel consumption	n/electric energy cor	sumption (^m):		
	1. all power train except pure	electric vehicles			
		CO ₂ emissions	Fuel consumption		
	Urban conditions:	g/km	1/100 km/m ³ /100 km		
		1			

	CO ₂ emissions	Fuel consumption
Urban conditions:	g/km	1/100 km/m ³ /100 km (¹)
Extra-urban conditions:	g/km	1/100 km/m ³ /100 km (¹)
Combined:	g/km	1/100 km/m ³ /100 km (¹)
Weighted, combined	g/km	1/100 km

▼<u>M3</u>

2.	pure electric vehicles and OVC hybrid electric vehicle	es	
	Electric energy consumption (weighted, combined (1))		Wh/km
	Electric range		km

Miscellaneous

- 51. For special purpose vehicles: designation in accordance with Annex II Section 5:
- 52. Remarks (ⁿ):

SIDE 2

VEHICLE CATEGORY M_2

(complete and completed vehicles)

Side 2

General construction characteristics		
1.	Number of axles: and wheels:	
1.1.	Number and position of axles with twin wheels:	
2.	Steered axles (number, position):	
3.	Powered axles (number, position, interconnection):	
Main	dimensions	
4.	Wheelbase (e): mm	
4.1.	Axle spacing: 1-2: mm 2-3: mm 3-4: mm	
5.	Length: mm	
6.	Width: mm	
7.	Height: mm	
9.	Distance between the front end of the vehicle and the centre of the coupling device: mm	
12.	Rear overhang: mm	
Mass	es	
13.	Mass of the vehicle in running order: kg (f)	
13.1.	Distribution of this mass amongst the axles: 1 kg 2 kg 3 kg etc.	
16.	Technically permissible maximum masses	
16.1.	Technically permissible maximum laden mass: kg	
16.2.	Technically permissible mass on each axle: 1 kg2 kg 3 kg etc.	
16.3.	Technically permissible mass on each axle group: 1 kg 2 kg3 kg etc.	
16.4.	Technically permissible maximum mass of the combination: kg	
17.	Intended registration/in service maximum permissible masses in national/international traffic $(^1)(^{\rm o})$	
17.1.	Intended registration/in service maximum permissible laden mass: kg	
17.2.	Intended registration/in service maximum permissible laden mass on each axle:	
	1 kg 2 kg 3 kg	
17.3.	Intended registration/in service maximum permissible laden mass on each axle group:	
	1 kg 2 kg 3 kg	
17.4.	Intended registration/in service maximum permissible mass of the combination: kg	
18.	Technically permissible maximum towable mass in case of:	
18.1.	Drawbar trailer: kg	
18.3.	Centre-axle trailer: kg	
18.4.	Unbraked trailer: kg	
19.	Technically permissible maximum static mass at the coupling point: kg	

▼<u>M3</u>

Power plant		
20.	Manufacturer of the engine:	
21.	Engine code as marked on the engine:	
22.	Working principle:	
23.	Pure electric: yes/no (¹)	
23.1.	Hybrid [electric] vehicle: yes/no (1)	
24.	Number and arrangement of cylinders:	
25.	Engine capacity: cm ³	
26.	$Fuel:\ Diesel/petrol/LPG/NG\\ Biomethane/Ethanol/Biodiesel/Hydrogen\ (^1)$	
26.1.	Mono fuel/Bi fuel/Flex fuel (1)	
27.	eq:maximum net power (g): min-1 or maximum continuous rated power (electric motor)	
28.	Gearbox (type):	
Maxii	mum speed	
29.	Maximum speed: km/h	
Axles	and suspension	
30.	Axle(s) track: 1 mm 2 mm 3 mm	
33.	Drive axle(s) fitted with air suspension or equivalent: yes/no (1)	
35.	Tyre/wheel combination (h):	
Brake	es	
36.	Trailer brake connections mechanical/electric/pneumatic/hydraulic (¹)	
37.	Pressure in feed line for trailer braking system: bar	
Body	work	
38.	Code for bodywork (i):	
39.	Class of vehicle: class I/Class II/Class A/Class B (1)	
41.	Number and configuration of doors:	
42.	Number of seating positions (including the driver) (k):	
42.1.	Seat(s) designated for use only when the vehicle is stationary:	
42.3.	Number of wheelchair user accessible position:	
43.	Number of standing places:	
Coup	ling device	
44.	Approval number or approval mark of coupling device (if fitted):	
45.1.	Characteristics values (1): D:/ V:/ S:/ U:	
Environmental performances		
46.	Sound level	
	Stationary: $dB(A)$ at engine speed: min^{-1}	
	Drive-by: dB(A)	
47.	Exhaust emission level (1): Euro	

▼<u>M3</u>

48.	Exhaust emissions (m):	
	Number of the base regulatory act and latest amending regulatory act applicable:	
	1.1. test procedure: Type I or ESC (1)	
	CO: HC: NO _x : HC + NO _x : Particulates:	
	Smoke opacity (ELR): (m ⁻¹)	
	1.2. test procedure: Type I (Euro 5 or 6 (1))	
	CO: THC: NMHC: NO $_{x}$: THC + NO $_{x}$:	
	Particulates (mass): Particles (number):	
	2. test procedure: ETC (if applicable)	
	CO: NO _x : NMHC: THC: CH ₄ : Particulates:	
48.1.	Smoke corrected absorption coefficient: (m ⁻¹)	
Misco	Miscellaneous	
51.	For special purpose vehicles: designation in accordance with Annex II Section 5:	
52.	Remarks (n):	

SIDE 2

VEHICLE CATEGORY M_3

(complete and completed vehicles)

Side 2

General construction characteristics		
1.	Number of axles: and wheels:	
1.1.	Number and position of axles with twin wheels:	
2.	Steered axles (number, position):	
3.	Powered axles (number, position, interconnection):	
Main	dimensions	
4.	Wheelbase (e): mm	
4.1.	Axle spacing: 1-2: mm 2-3: mm 3-4: mm	
5.	Length: mm	
6.	Width: mm	
7.	Height: mm	
9.	Distance between the front end of the vehicle and the centre of the coupling device: mm	
12.	Rear overhang: mm	
Mass	es	
13.	Mass of the vehicle in running order: kg (f)	
13.1.	Distribution of this mass amongst the axles: 1 kg 2 kg 3 kg etc.	
16.	Technically permissible maximum masses	
16.1.	Technically permissible maximum laden mass: kg	
16.2.	Technically permissible mass on each axle: 1 kg 2 kg 3	
16.3.	Technically permissible mass on each axle group: 1 kg 2 kg 3 kg etc.	
16.4.	Technically permissible maximum mass of the combination: kg	
17.	Intended registration/in service maximum permissible masses in national/international traffic $(^1)(^{\rm o})$	
17.1.	Intended registration/in service maximum permissible laden mass:kg	
17.2.	Intended registration/in service maximum permissible laden mass on each axle:	
	1 kg 2 kg 3 kg	
17.3.	Intended registration/in service maximum permissible laden mass on each axle group:	
	1 kg 2 kg 3 kg	
17.4.	Intended registration/in service maximum permissible mass of the combination: kg	
18.	Technically permissible maximum towable mass in case of:	
18.1.	Drawbar trailer: kg	
18.3.	Centre-axle trailer: kg	
18.4.	Unbraked trailer: kg	

▼<u>M3</u>

	rechnically permissible maximum static mass at the coupling point: kg	
Power plant		
20.	Manufacturer of the engine:	
21.	Engine code as marked on the engine:	
22.	Working principle:	
23.	Pure electric: yes/no (¹)	
23.1.	Hybrid [electric] vehicle: yes/no (1)	
24.	Number and arrangement of cylinders:	
25.	Engine capacity: cm ³	
26.	$Fuel:\ Diesel/petrol/LPG/NG\\ Biomethane/Ethanol/Biodiesel/Hydrogen\ (^1)$	
26.1.	Mono fuel/Bi fuel/Flex fuel (1)	
27.	Maximum net power (g): kW at \min^{-1} or maximum continuous rated power (electric motor) kW (1)	
28.	Gearbox (type):	
Maxi	mum speed	
29.	Maximum speed: km/h	
Axles	and suspension	
30.1.	Track of each steered axle: mm	
30.2.	Track of all other axles: mm	
32.	Position of loadable axle(s):	
33.	Drive axle(s) fitted with air suspension or equivalent: yes/no (1)	
35.	Tyre/wheel combination (h):	
Brak	es	
36.	Trailer brake connections mechanical/electric/pneumatic/hydraulic (1)	
36. 37.	Trailer brake connections mechanical/electric/pneumatic/hydraulic (¹) Pressure in feed line for trailer braking system:	
	Pressure in feed line for trailer braking system: bar	
37.	Pressure in feed line for trailer braking system: bar	
37. Body	Pressure in feed line for trailer braking system: bar work	
37. Body 38.	Pressure in feed line for trailer braking system: bar work Code for bodywork (i):	
37. Body 38. 39.	Pressure in feed line for trailer braking system:	
37. Body 38. 39. 41.	Pressure in feed line for trailer braking system:bar work Code for bodywork (i): Class of vehicle: class I/Class II/Class III/Class A/Class B (1) Number and configuration of doors:	
37. Body 38. 39. 41.	Pressure in feed line for trailer braking system:bar work Code for bodywork (i): Class of vehicle: class I/Class II/Class III/Class A/Class B (1) Number and configuration of doors: Number of seating positions (including the driver) (k):	
37. Body 38. 39. 41. 42.	Pressure in feed line for trailer braking system:bar work Code for bodywork (i): Class of vehicle: class I/Class II/Class III/Class A/Class B (1) Number and configuration of doors: Number of seating positions (including the driver) (k): Seat(s) designated for use only when the vehicle is stationary: Number of passenger seating positions: (lower deck)	
37. Body 38. 39. 41. 42. 42.1.	Pressure in feed line for trailer braking system:	
37. Body 38. 39. 41. 42. 42.1. 42.2.	Pressure in feed line for trailer braking system: bar work Code for bodywork (i):	
37. Body 38. 39. 41. 42. 42.1. 42.2.	Pressure in feed line for trailer braking system: bar work Code for bodywork (¹):	
37. Body 38. 39. 41. 42. 42.1. 42.2. 42.3. Coup	Pressure in feed line for trailer braking system:	
37. Body 38. 39. 41. 42. 42.1. 42.2. 42.3. 43. Coup 44. 45.1.	Pressure in feed line for trailer braking system:	
37. Body 38. 39. 41. 42. 42.1. 42.2. 42.3. 43. Coup 44. 45.1.	Pressure in feed line for trailer braking system:	
37. Body 38. 39. 41. 42. 42.1. 42.2. 42.3. 43. Coup 44. 45.1. Envir	Pressure in feed line for trailer braking system:	
37. Body 38. 39. 41. 42. 42.1. 42.2. 42.3. 43. Coup 44. 45.1. Envir	work Code for bodywork (i):	

▼<u>M3</u>

48.	Exhaust emissions ("):	
	Number of the base regulatory act and latest amending regulatory act applicable:	
	1. test procedure: Type I or ESC (1)	
	CO: HC: NO _x : HC + NO _x : Particulates:	
	Smoke opacity (ELR): (m ⁻¹)	
	2. test procedure: ETC (if applicable)	
	CO: NO $_{\rm X}$: NMHC: THC: CH $_{\rm 4}$: Particulates:	
48.1.	Smoke corrected absorption coefficient: (m ⁻¹)	
Miscellaneous		
51.	For special purpose vehicles: designation in accordance with Annex II Section 5:	
52	Remarks (n):	

SIDE 2

VEHICLE CATEGORY N_1

(complete and completed vehicles)

Side 2

Gener	ral construction characteristics	
1.	Number of axles: and wheels:	
1.1.	Number and position of axles with twin wheels:	
3.	Powered axles (number, position, interconnection):	
Main	dimensions	
4.	Wheelbase (e): mm	
4.1.	Axle spacing: 1-2: mm 2-3: mm 3-4: mm	
5.	Length: mm	
6.	Width: mm	
7.	Height: mm	
8.	Fifth wheel lead for semi-trailer towing vehicle (maximum and minimum): mm	
9.	Distance between the front end of the vehicle and the centre of the coupling device: mm	
11.	Length of the loading area: mm	
Mass	es	
13.	Mass of the vehicle in running order: kg (f)	
13.1.	Distribution of this mass amongst the axles: 1 kg 2 kg 3 kg	
16.	Technically permissible maximum masses	
16.1.	Technically permissible maximum laden mass: kg	
16.2.	Technically permissible mass on each axle: 1 kg 2 kg 3 kg etc.	
16.4.	Technically permissible maximum mass of the combination: kg	
18.	Technically permissible maximum towable mass in case of:	
18.1.	Drawbar trailer: kg	
18.2.	Semi-trailer: kg	
18.3.	Centre-axle trailer: kg	
18.4.	Unbraked trailer: kg	
19.	Technically permissible maximum static mass at the coupling point: \ensuremath{kg}	
Power plant		
20.	Manufacturer of the engine:	
21.	Engine code as marked on the engine:	
22.	Working principle:	
23.	Pure electric: yes/no (1)	
23.1.	Hybrid [electric] vehicle: yes/no (1)	
24.	Number and arrangement of cylinders:	
25.	Engine capacity: cm ³	
26.	Fuel: Diesel/petrol/LPG/NG — Biomethane/Ethanol/Biodiesel/Hydrogen $(^{\rm l})$	

26.1.	Mono fuel/Bi fuel/Flex fuel $(^{l})$		
27.	Maximum net power (g):continuous rated power (electric		
28.	Gearbox (type):		
Maxi	mum speed		
29.	Maximum speed:	km/h	
Axles	and suspension		
30.	Axle(s) track: 1 mm	2 mn	n 3 mm
35.	Tyre/wheel combination (h):		
Brake	es		
36.	Trailer brake connections mecha	nical/electric/pneum	natic/hydraulic (1)
37.	Pressure in feed line for trailer 1	braking system:	bar
Body	work		
38.	Code for bodywork (i):		
40.	Colour of vehicle (j):	•••••	
41.	Number and configuration of do	oors:	
42.	Number of seating positions (inc		(k).
		cruding the driver)	()
•	ling device		
44.	Approval number or approval m		
45.1.	Characteristics values (1): D:	/ V:/ S:/	U:
Envir	onmental performances		
46.	Sound level		
	Stationary: dB(A	A) at engine speed:	min ⁻¹
	Drive-by:	dB(A)	
47.	Exhaust emission level (1): Euro		
48.	Exhaust emissions (m):		
	Number of the base regulatory applicable:	act and latest am	ending regulatory act
	1.1. test procedure: Type I or E	SC (1)	
	CO: HC: NO _x :	HC + NO _x : .	Particulates:
	Smoke opacity (ELR):	(m ⁻¹)	
	1.2. test procedure: Type I (Eur	o 5 or 6 (1))	
	CO: THC: NMF Particulates (mass): 1		
	2. test procedure: ETC (if app	olicable)	
	CO: NO _x : N	ІМНС: ТНО	C: CH ₄ :
	Particulates:		
48.1.	Smoke corrected absorption coef	fficient: (m	1)
49.	CO ₂ emissions/fuel consumption	/electric energy cor	nsumption (m):
	1. all power train except pure e	lectric vehicles	
		CO ₂ emissions	Fuel consumpti

	CO ₂ emissions	Fuel consumption
Urban conditions:	g/km	1/100 km/m ³ /100 km (¹)
Extra-urban conditions:	g/km	1/100 km/m ³ /100 km (¹)

	CO ₂ emissions	Fuel consumption
Combined:	g/km	1/100 km/m ³ /100 km (¹)
Weighted, combined	g/km	1/100 km

2.	pure electric vehicles and OVC hybrid electric vehicle	s		
	Electric energy consumption (weighted, combined $(^{l})$)		Wh/	km
	Electric range			km

Miscellaneous

- 50. Type-approved according to the design requirements for transporting dangerous goods: yes/class(es):/no $\binom{l}{l}$:
- 51. For special purpose vehicles: designation in accordance with Annex II Section 5:
- 52. Remarks (ⁿ):

VEHICLE CATEGORY N_2

(complete and completed vehicles)

Gene	ral construction characteristics
1.	Number of axles: and wheels:
1.1.	Number and position of axles with twin wheels:
2.	Steered axles (number, position):
3.	Powered axles (number, position, interconnection):
Main	dimensions
4.	Wheelbase (e): mm
4.1.	Axle spacing: 1-2: mm 2-3: mm 3-4: mm
5.	Length: mm
6.	Width: mm
8.	Fifth wheel lead for semi-trailer towing vehicle (maximum and minimum): mm
9.	Distance between the front end of the vehicle and the centre of the coupling device: mm
11.	Length of the loading area: mm
12.	Rear overhang: mm
Mass	es
13.	Mass of the vehicle in running order: kg (f)
13.1.	Distribution of this mass amongst the axles: 1 kg 2 kg 3 kg
16.	Technically permissible maximum masses
16.1.	Technically permissible maximum laden mass: kg
16.2.	Technically permissible mass on each axle: 1 kg 2 kg 3 kg etc.
16.3.	Technically permissible mass on each axle group: 1 kg 2 kg 3 kg etc.
16.4.	Technically permissible maximum mass of the combination: kg
17.	Intended registration/in service maximum permissible masses in national/international traffic $(^1)(^0)$
17.1.	Intended registration/in service maximum permissible laden mass:kg
17.2.	Intended registration/in service maximum permissible laden mass on each axle:
	1 kg 2 kg 3 kg
17.3.	Intended registration/in service maximum permissible laden mass on each axle group:
	1 kg 2 kg 3 kg
17.4.	Intended registration/in service maximum permissible mass of the combination: kg
18.	Technically permissible maximum towable mass in case of:
18.1.	Drawbar trailer: kg
18.2.	Semi-trailer: kg

18.3.	Centre-axle trailer: kg
18.4.	Unbraked trailer: kg
19.	Technically permissible maximum static mass at the coupling point: kg
Powe	r plant
20.	Manufacturer of the engine:
21.	Engine code as marked on the engine:
22.	Working principle:
23.	Pure electric: yes/no (¹)
23.1.	Hybrid [electric] vehicle: yes/no (1)
24.	Number and arrangement of cylinders:
25.	Engine capacity: cm ³
26.	$Fuel:\ Diesel/petrol/LPG/NG\\ Biomethane/Ethanol/Biodiesel/Hydrogen\ (^l)$
26.1.	Mono fuel/Bi fuel/Flex fuel (1)
27.	$\begin{tabular}{lllllllllllllllllllllllllllllllllll$
28.	Gearbox (type):
Maxii	mum speed
29.	Maximum speed: km/h
Axles	and suspension
31.	Position of retractable axle(s):
32.	Position of loadable axle(s):
33.	Drive axle(s) fitted with air suspension or equivalent: yes/no (1)
35.	Tyre/wheel combination (h):
Brake	es
36.	Trailer brake connections mechanical/electric/pneumatic/hydraulic (¹)
37.	Pressure in feed line for trailer braking system: bar
Body	work
38.	Code for bodywork (i):
41.	Number and configuration of doors:
42.	Number of seating positions (including the driver) (k):
Coup	ling device
44.	Approval number or approval mark of coupling device (if fitted):
45.1.	Characteristics values (1): D:/ V:/ S:/ U:
Envir	conmental performances
46.	Sound level
	Stationary: $dB(A)$ at engine speed: min^{-1}
	Drive-by: dB(A)
47.	Exhaust emission level (1): Euro

48		Exhaust emissions (m):	
		Number of the base regulatory act and latest amending regulatory act applicable:	
		1.1. test procedure: Type I or ESC (1)	
		CO: HC: NO _x : HC + NO _x : Particulates:	
		Smoke opacity (ELR): (m ⁻¹)	
		1.2. test procedure: Type I (Euro 5 or 6 (1))	
		CO: THC: NMHC: NO $_{\rm X}$: THC + NO $_{\rm X}$: Particulates (mass): Particles (number):	
		2. test procedure: ETC (if applicable)	
		CO: NO _x : NMHC: THC: CH ₄ : Particulates:	
48	3.1.	Smoke corrected absorption coefficient: (m-1)	
Mi	isce	llaneous	
50		Type-approved according to the design requirements for transporting dangerous goods: yes/class(es):/no $\binom{l}{l}$:	
51	•	For special purpose vehicles: designation in accordance with Annex II Section 5:	
52		Remarks (ⁿ):	

VEHICLE CATEGORY N_3

(complete and completed vehicles)

General construction characteristics	
1.	Number of axles: and wheels:
1.1.	Number and position of axles with twin wheels:
2.	Steered axles (number, position):
3.	Powered axles (number, position, interconnection):
Main	dimensions
4.	Wheelbase (e): mm
4.1.	Axle spacing: 1-2: mm 2-3: mm 3-4: mm
5.	Length: mm
6.	Width: mm
8.	Fifth wheel lead for semi-trailer towing vehicle (maximum and minimum): mm
9.	Distance between the front end of the vehicle and the centre of the coupling device: mm
11.	Length of the loading area: mm
12.	Rear overhang: mm
Mass	es
13.	Mass of the vehicle in running order: kg $(^{\hat{f}})$
13.1.	Distribution of this mass amongst the axles: 1 kg 2 kg 3 kg
16.	Technically permissible maximum masses
16.1.	Technically permissible maximum laden mass: kg
16.2.	Technically permissible mass on each axle: 1 kg 2 kg 3 kg etc.
16.3.	Technically permissible mass on each axle group: 1 kg 2kg 3 kg etc.
16.4.	Technically permissible maximum mass of the combination: kg
17.	Intended registration/in service maximum permissible masses in national/international traffic $(^1)(^{\rm o})$
17.1.	Intended registration/in service maximum permissible laden mass:kg
17.2.	Intended registration/in service maximum permissible laden mass on each axle: 1 kg 2 kg 3 kg
17.3.	Intended registration/in service maximum permissible laden mass on each axle group: 1 kg 2 kg
17.4.	Intended registration/in service maximum permissible mass of the combination: kg
18.	Technically permissible maximum towable mass in case of:
18.1.	Drawbar trailer: kg
18.2.	Semi-trailer: kg
18.3.	Centre-axle trailer: kg
18.4.	Unbraked trailer: kg

19.	Technically permissible maximum static mass at the coupling point: kg
Power	r plant
20.	Manufacturer of the engine:
21.	Engine code as marked on the engine:
22.	Working principle:
23.	Pure electric: yes/no (1)
23.1.	Hybrid [electric] vehicle: yes/no (1)
24.	Number and arrangement of cylinders:
25.	Engine capacity: cm ³
26.	$Fuel:\ Diesel/petrol/LPG/NG\\ Biomethane/Ethanol/Biodiesel/Hydrogen\ (^1)$
26.1.	Mono fuel/Bi fuel/Flex fuel (1)
27.	Maximum net power (g): kW at min^{-1} or maximum continuous rated power (electric motor) kW (1)
28.	Gearbox (type):
Maxir	mum speed
29.	Maximum speed: km/h
Δyles	and suspension
31.	Position of retractable axle(s):
32.	Position of loadable axle(s):
33.	Drive axle(s) fitted with air suspension or equivalent: yes/no (¹)
35.	Tyre/wheel combination (h):
Brake	
36.37.	Trailer brake connections mechanical/electric/pneumatic/hydraulic (¹) Pressure in feed line for trailer braking system:
	ū.
Body	
38.	Code for bodywork (¹):
41.	Number and configuration of doors:
42.	Number of seating positions (including the driver) (k):
Coup	ling device
44.	Approval number or approval mark of coupling device (if fitted):
45.1.	Characteristics values (1): D:/ V:/ S:/ U:
Envir	onmental performances
46.	Sound level
	Stationary: dB(A) at engine speed: min-1
	Drive-by: dB(A)
47.	Exhaust emission level (1): Euro
48.	Exhaust emissions (m):
	Number of the base regulatory act and latest amending regulatory act applicable:
	1. test procedure: Type I or ESC (1)
	CO: HC: NO _x : HC + NO _x :
	Particulates:

	2. test procedure: ETC (if applicable)
	CO: NO _x : NMHC: THC: CH ₄ : Particulates:
48.1.	Smoke corrected absorption coefficient: (m ⁻¹)
Misce	ellaneous
50.	Type-approved according to the design requirements for transporting dangerous goods: yes/class(es):/no (l):
51.	For special purpose vehicles: designation in accordance with Annex II Section 5:
52.	Remarks (n):

VEHICLE CATEGORIES O_1 AND O_2

(complete and completed vehicles)

Gener	ral construction characteristics
1.	Number of axles: and wheels:
1.1.	Number and position of axles with twin wheels:
Main	dimensions
4.	Wheelbase (e): mm
4.1.	Axle spacing: 1-2: mm 2-3: mm 3-4: mm
5.	Length: mm
6.	Width: mm
7.	Height: mm
10.	Distance between the centre of the coupling device and the rear end of the vehicle: mm
11.	Length of the loading area: mm
12.	Rear overhang: mm
Masse	es
13.	Mass of the vehicle in running order: kg (f)
13.1.	Distribution of this mass amongst the axles: 1 kg 2 kg 3 kg
16.	Technically permissible maximum masses
16.1.	Technically permissible maximum laden mass: kg
16.2.	Technically permissible mass on each axle: 1 kg 2 kg 3 kg etc.
16.3.	Technically permissible mass on each axle group: 1 kg 2kg 3 kg etc.
19.	Technically permissible maximum static mass on the coupling point of a semi-trailer or centre-axle trailer: kg
Maxii	num speed
29.	Maximum speed: km/h
Axles	and suspension
30.1.	Track of each steered axle: mm
30.2.	Track of all other axles: mm
31.	Position of retractable axle(s):
32.	Position of loadable axle(s):
34.	Axle(s) fitted with air suspension or equivalent: yes/no (1)
35.	Tyre/wheel combination (h):
Brake	es
36.	Trailer brake connections mechanical/electric/pneumatic/hydraulic (¹)
Body	work
38.	Code for bodywork (i):

Coupling device

- 44. Approval number or approval mark of coupling device (if fitted):
- 45.1. Characteristics values (1): D:/ V:/ S:/ U:

Miscellaneous

- 50. Type-approved according to the design requirements for transporting dangerous goods: yes/class(es):/no (¹):
- 51. For special purpose vehicles: designation in accordance with Annex II Section 5:
- 52. Remarks (ⁿ):

VEHICLE CATEGORIES O_3 AND O_4

(complete and completed vehicles)

Gene	ral construction characteristics
1.	Number of axles: and wheels:
1.1.	Number and position of axles with twin wheels:
2.	Steered axles (number, position):
Main	dimensions
4.	Wheelbase (e): mm
4.1.	Axle spacing: 1-2: mm 2-3: mm 3-4: mm
5.	Length: mm
6.	Width: mm
7.	Height: mm
10.	Distance between the centre of the coupling device and the rear end of the vehicle: mm
11.	Length of the loading area: mm
12.	Rear overhang: mm
Mass	es
13.	Mass of the vehicle in running order: kg (f)
13.1.	Distribution of this mass amongst the axles: 1 kg 2 kg 3 kg
16.	Technically permissible maximum masses
16.1.	Technically permissible maximum laden mass: kg
16.2.	Technically permissible mass on each axle: 1 kg 2 kg 3 kg etc.
16.3.	Technically permissible mass on each axle group: 1 kg 2kg 3 kg etc.
17.	Intended registration/in service maximum permissible masses in national/international traffic $(^1)(^{\rm o})$
17.1.	Intended registration/in service maximum permissible laden mass:kg
17.2.	Intended registration/in service maximum permissible laden mass on each axle: 1 kg 2 kg 3 kg
17.3.	Intended registration/in service maximum permissible laden mass on each axle group: 1 kg 2 kg 3 kg
19.	Technically permissible maximum static mass on the coupling point of a semi-trailer or centre-axle trailer: kg
Maxi	mum speed
29.	Maximum speed: km/h
Axles	and suspension
31.	Position of retractable axle(s):
32.	Position of loadable axle(s):
34.	Axle(s) fitted with air suspension or equivalent: yes/no (1)
35.	Tyre/wheel combination (h):

Brak	es		
36.	Trailer brake connections mechanical/electric/pneumatic/hydraulic (¹)		
Body	work		
38.	Code for bodywork (i):		
Coupling device			
44.	Approval number or approval mark of coupling device (if fitted):		
45.1.	Characteristics values (1): D:/ V:/ S:/ U:		
Misce	ellaneous		
50.	Type-approved according to the design requirements for transporting		

- 50. Type-approved according to the design requirements for transporting dangerous goods: yes/class(es):/no (¹):
- 51. For special purpose vehicles: designation in accordance with Annex II Section 5:
- 52. Remarks (ⁿ):

PART II

INCOMPLETE VEHICLES

MODEL C1 — SIDE 1

INCOMPLETE VEHICLES EC CERTIFICATE OF CONFORMITY

Side 1 The undersigned [..... (Full name and position)] hereby certifies that the vehicle: 0.1. Make (Trade name of manufacturer): Type: Variant (a): Version (a): 0.2.1. Commercial name: Vehicle category: 0.5. Name and address of manufacturer: 0.6. Location and method of attachment of the statutory plates: Location of the vehicle identification number: 0.9. Name and address of the manufacturer's representative (if any): 0.10. Vehicle identification number: conforms in all respects to the type described in approval (..... type-approval number including extension number) issued on (...... date of issue) and cannot be permanently registered without further approvals. (Place) (Date): (Signature):

MODEL C2 — SIDE 1

INCOMPLETE VEHICLES TYPE-APPROVED IN SMALL SERIES

[Year]	[Sequential number]
[Year]	[Sequential number]

EC CERTIFICATE OF CONFORMITY

Side .	1
	andersigned [(Full name and position)] hereby ses that the vehicle:
0.1.	Make (Trade name of manufacturer):
0.2.	Type:
	Variant (a):
	Version (a):
0.2.1.	Commercial name:
0.4.	Vehicle category:
0.5.	Name and address of manufacturer:
0.6.	Location and method of attachment of the statutory plates:
	Location of the vehicle identification number:
0.9.	Name and address of the manufacturer's representative (if any):
0.10.	Vehicle identification number:
	rms in all respects to the type described in approval (type-approval er including extension number) issued on (date of issue) and
canno	t be permanently registered without further approvals.
(Place	e) (Date): (Signature):

VEHICLE CATEGORY M_1

(incomplete vehicles)

General construction characteristics			
1.	Number of axles: and wheels:		
3.	Powered axles (number, position, interconnection):		
Main	dimensions		
4.	Wheelbase (e): mm		
4.1.	Axle spacing: 1-2: mm 2-3: mm 3-4: mm		
5.1.	Maximum permissible length: mm		
6.1.	Maximum permissible width: mm		
7.1.	Maximum permissible height: mm		
12.1.	Maximum permissible rear overhang: mm		
Mass	es		
14.	Mass of the incomplete vehicle in running order: kg $(\mbox{\sc f})$		
14.1.	Distribution of this mass amongst the axles: 1 kg 2 kg 3 kg		
15. N	Minimum mass of the vehicle when completed: kg		
15.1.	Distribution of this mass amongst the axles: 1 kg 2 kg 3 kg		
16.	Technically permissible maximum masses		
16.1.	Technically permissible maximum laden mass: kg		
16.2.	Technically permissible mass on each axle: 1 kg 2 kg 3 kg etc.		
16.4.	Technically permissible maximum mass of the combination: kg		
18.	Technically permissible maximum towable mass in case of:		
18.1.	Drawbar trailer: kg		
18.3.	Centre-axle trailer: kg		
18.4.	Unbraked trailer: kg		
19.	Technically permissible maximum static vertical mass at the coupling point: kg		
Powe	r plant		
20.	Manufacturer of the engine:		
21.	Engine code as marked on the engine:		
22.	Working principle:		
23.	Pure electric: yes/no (1)		
23.1.	Hybrid [electric] vehicle: yes/no (1)		
24.	Number and arrangement of cylinders:		
25.	Engine capacity: cm ³		
26.	$Fuel:\ Diesel/petrol/LPG/NG\\ Biomethane/Ethanol/Biodiesel/Hydrogen\ (^1)$		
26.1.	Mono fuel/Bi fuel/Flex fuel (1)		
27.	Maximum net power (g):		

Maximum speed				
29.	Maximum speed:	km/h		
Axle	s and suspension			
30.	Axle(s) track: 1 mr	n 2 m	m 3 mm	
35.	Tyre/wheel combination (h):			
Bral	ces			
36.	Trailer brake connections mecha	anical/electric/pneum	natic/hydraulic (¹)	
Bod	ywork			
41.	Number and configuration of do	oors:		
42.	Number of seating positions (in	cluding the driver)	(^k):	
Env	ironmental performances			
46.	Sound level			
	Stationary: dB(.	A) at engine speed:	min ⁻¹	
	Drive-by:	dB(A)		
47.	Exhaust emission level (1): Euro	·		
48.	Exhaust emissions (m):			
	Number of the base regulatory applicable:	act and latest an	nending regulatory act	
	1.1. test procedure: Type I or I	ESC (1)		
	CO: HC: NO _x : HC + NO _x : Particulates:			
	Smoke opacity (ELR): (m-1)			
	1.2. test procedure: Type I (Euro 5 or 6 (1))			
	CO: THC: NMHC: NO_x : THC + NO_x : Particulates (mass): Particles (number):			
	2. test procedure: ETC (if app	olicable)		
	CO: NO _x : NO _x : NO _x :	NMHC: THO	C: CH ₄ :	
48.1	Smoke corrected absorption coe	fficient:	(m ⁻¹)	
49.	CO ₂ emissions/fuel consumption	n/electric energy con	nsumption (^m):	
	1. all power train except pure e			
		CO ₂ emissions	Fuel consumption	
	Urban conditions:	g/km	1/100 km/m ³ /100 km (
	Extra-urban conditions:	g/km	1/100 km/m ³ /100 km (
	Combined:	g/km	1/100 km/m ³ /100 km (
	Weighted, combined	g/km		
	2. pure electric vehicles and O	VC hybrid electric v	vehicles	
	Electric energy consumption	(weighted, combine	ed (1)) Wh/km	
	Electric range km			
Miso	eellaneous			

52. Remarks (ⁿ):

VEHICLE CATEGORY M_2

(incomplete vehicles)

General construction characteristics			
1. Number of axles: and wheels:			
1.1. Number and position of axles with twin wheels:			
2. Steered axles (number, position):			
3. Powered axles (number, position, interconnection):			
Main dimensions			
4. Wheelbase (e): mm			
4.1. Axle spacing: 1-2: mm 2-3: mm 3-4: mm			
5.1. Maximum permissible length: mm			
6.1. Maximum permissible width: mm			
7.1. Maximum permissible height: mm			
12.1. Maximum permissible rear overhang: mm			
Masses			
14. Mass of the incomplete vehicle in running order: kg (f)			
14.1. Distribution of this mass amongst the axles: 1 kg 2 kg 3 kg etc.			
15. Minimum mass of the vehicle when completed: kg			
15.1. Distribution of this mass amongst the axles: 1 kg 2 kg 3 kg			
16. Technically permissible maximum masses			
16.1. Technically permissible maximum laden mass: kg			
16.2. Technically permissible mass on each axle: 1 kg 2 kg 3 kg etc.			
16.3. Technically permissible mass on each axle group: 1 kg			
2 kg 3 kg etc.			
16.4. Technically permissible maximum mass of the combination: kg			
17. Intended registration/in service maximum permissible masses in national/international traffic $(^1)(^0)$			
17.1. Intended registration/in service maximum permissible laden mass: kg			
17.2. Intended registration/in service maximum permissible laden mass on each axle: 1 kg 2 kg 3 kg			
17.3. Intended registration/in service maximum permissible laden mass on each axle group: 1 kg 2 kg			
17.4. Intended registration/in service maximum permissible mass of the combination: kg			
18. Technically permissible maximum towable mass in case of:			
18.1. Drawbar trailer: kg			
18.3. Centre-axle trailer: kg			
18.4. Unbraked trailer: kg			

19.	Technically permissible maximum static mass at the coupling point: kg
Powe	er plant
20.	Manufacturer of the engine:
21.	Engine code as marked on the engine:
22.	Working principle:
23.	Pure electric: yes/no (¹)
23.1.	Hybrid [electric] vehicle: yes/no (1)
24.	Number and arrangement of cylinders:
25.	Engine capacity: cm ³
26.	$Fuel:\ Diesel/petrol/LPG/NG\\ Biomethane/Ethanol/Biodiesel/Hydrogen\ (^1)$
26.1.	Mono fuel/Bi fuel/Flex fuel (1)
27.	$\label{eq:maximum net power (g): maximum kW at min^{-1} or maximum continuous rated power (electric motor) kW (^1)} kW (^1)$
28.	Gearbox (type):
Maxi	mum speed
29.	Maximum speed: km/h
Axles	s and suspension
30.	Axle(s) track: 1 mm 2 mm 3 mm
33.	Drive axle(s) fitted with air suspension or equivalent: yes/no (1)
35.	Tyre/wheel combination (h):
Brak	es
36.	Trailer brake connections mechanical/electric/pneumatic/hydraulic (¹)
37.	Pressure in feed line for trailer braking system: bar
Coup	oling device
44.	Approval number or approval mark of coupling device (if fitted):
45.	Type or classes of coupling devices which can be fitted:
45.1.	Characteristics values (1): D:/ V:/ S:/ U:
Envi	ronmental performances
46.	Sound level
	Stationary: $dB(A)$ at engine speed: min^{-1}
	Drive-by: dB(A)
47.	Exhaust emission level (^l): Euro
48.	Exhaust emissions (m):
	Number of the base regulatory act and latest amending regulatory act applicable:
	1.1. test procedure: Type I or ESC (1)
	CO: HC: NO _x : HC + NO _x : Particulates:
	Smoke opacity (ELR): (m-1)
	1.2. test procedure: Type I (Euro 5 or 6 (1))

V VI.3	▼	M3
---------------	---	-----------

	2. test procedure: ETC (if applicable)		
		CO: NO _x : NMHC: THC: CH ₄ :	
		Particulates:	
48.1. Smoke corrected absorption coefficient: (m ⁻¹)			
Miscellaneous			
52.	Rer	narks (ⁿ):	

VEHICLE CATEGORY M_3

(incomplete vehicles)

General construction characteristics			
1.	Number of axles:		
1.1.	Number and position of axles with twin wheels:		
2.	Steered axles (number, position):		
3.	Powered axles (number, position, interconnection):		
Main	dimensions		
4.	Wheelbase (e): mm		
4.1.	Axle spacing: 1-2: mm 2-3: mm 3-4: mm		
5.1.	Maximum permissible length: mm		
6.1.	Maximum permissible width: mm		
7.1.	Maximum permissible height: mm		
12.1.	Maximum permissible rear overhang: mm		
Mass	ses		
14.	Mass of the incomplete vehicle in running order: kg (f)		
14.1.	Distribution of this mass amongst the axles: 1 kg 2 kg 3 kg etc.		
15.	Minimum mass of the vehicle when completed: kg		
15.1.	Distribution of this mass amongst the axles: 1 kg kg 3 kg		
16.	Technically permissible maximum masses		
16.1.	Technically permissible maximum laden mass: kg		
16.2.	Technically permissible mass on each axle: 1 kg 2 kg 3 kg etc.		
16.3.	Technically permissible mass on each axle group: 1 kg 2 kg 3 kg etc.		
16.4.	Technically permissible maximum mass of the combination: kg		
17.	Intended registration/in service maximum permissible masses in national/international traffic $(^{\rm l})(^{\rm o})$		
17.1.	Intended registration/in service maximum permissible laden mass: kg		
17.2.	Intended registration/in service maximum permissible laden mass on each axle: 1 kg 2 kg 3 kg		
17.3.	Intended registration/in service maximum permissible laden mass on each axle group: 1 kg 2 kg 3 kg		
17.4.	Intended registration/in service maximum permissible mass of the combination: kg		
18.	Technically permissible maximum towable mass in case of:		
18.1.	Drawbar trailer: kg		
18.3.	Centre-axle trailer: kg		
18.4.	Unbraked trailer: kg		
19.	Technically permissible maximum static mass at the coupling point:		

Powe	er plant
20.	Manufacturer of the engine:
21.	Engine code as marked on the engine:
22.	Working principle:
23.	Pure electric: yes/no (1)
23.1.	Hybrid [electric] vehicle: yes/no (1)
24.	Number and arrangement of cylinders:
25.	Engine capacity: cm ³
26.	$Fuel:\ Diesel/petrol/LPG/NG\\ Biomethane/Ethanol/Biodiesel/Hydrogen\ (^l)$
26.1.	Mono fuel/Bi fuel/Flex fuel (1)
27.	$\begin{array}{llllllllllllllllllllllllllllllllllll$
28.	Gearbox (type):
Maxi	mum speed
29.	Maximum speed: km/h
Axles	and suspension
30.1.	Track of each steered axle: mm
30.2.	Track of all other axles: mm
32.	Position of loadable axle(s):
33.	Drive axle(s) fitted with air suspension or equivalent: yes/no (1)
35.	Tyre/wheel combination (h):
Brak	es
36.	Trailer brake connections mechanical/electric/pneumatic/hydraulic (¹)
37.	Pressure in feed line for trailer braking system: bar
Coup	oling device
44.	Approval number or approval mark of coupling device (if fitted):
45.	Types or classes of coupling devices which can be fitted:
45.1.	Characteristics values (1): D:/ V:/ S:/ U:
Envi	ronmental performances
46.	Sound level
	Stationary: dB(A) at engine speed: min ⁻¹
	Drive-by: dB(A)
47.	Exhaust emission level (¹): Euro
48.	Exhaust emissions (m):
	Number of the base regulatory act and latest amending regulatory act applicable:
	1. test procedure: Type I or ESC (¹)
	CO: HC: NO _x : HC + NO _x : Particulates:
	Smoke opacity (ELR): (m ⁻¹)
	2. test procedure: ETC (if applicable)
	CO: NO _x : NMHC: THC: CH ₄ :
	Particulates:

▼ M3	▼	M3	
------	---	-----------	--

48.1. Smoke corrected absorption coefficient: (m⁻¹)

Miscellaneous

52. Remarks (ⁿ):

VEHICLE CATEGORY N_1

(incomplete vehicles)

Gene	ral construction characteristics
1.	Number of axles: and wheels:
1.1.	Number and position of axles with twin wheels:
3.	Powered axles (number, position, interconnection):
Main	dimensions
4.	Wheelbase (e): mm
4.1.	Axle spacing: 1-2: mm 2-3: mm 3-4: mm
5.1.	Maximum permissible length: mm
6.1.	Maximum permissible width: mm
7.1.	Maximum permissible height: mm
8.	Fifth wheel lead for semi-trailer towing vehicle (maximum and minimum): mm
12.1.	Maximum permissible rear overhang: mm
Mass	20
14.	Mass of the incomplete vehicle in running order: kg (f)
	Distribution of this mass amongst the axles: 1
14.11	3 kg etc.
15.	Minimum mass of the vehicle when completed: kg
15.1.	Distribution of this mass amongst the axles: 1 kg 2 kg 3 kg
16.	Technically permissible maximum masses
16.1.	Technically permissible maximum laden mass: kg
16.2.	Technically permissible mass on each axle: 1 kg 2 kg 3 kg etc.
16.4.	Technically permissible maximum mass of the combination: kg
18.	Technically permissible maximum towable mass in case of:
18.1.	Drawbar trailer: kg
18.2.	Semi-trailer: kg
18.3.	Centre-axle trailer: kg
18.4.	Unbraked trailer: kg
19.	Technically permissible maximum static mass at the coupling point: \ensuremath{kg}
Powe	er plant
20.	Manufacturer of the engine:
21.	Engine code as marked on the engine:
22.	Working principle:
23.	Pure electric: yes/no (¹)
23.1.	Hybrid [electric] vehicle: yes/no (1)
24.	Number and arrangement of cylinders:
25.	Engine capacity: cm ³

26.	Fuel: Diesel/petrol/LPG/NG —	Biomethane/Ethanol/	Biodiesel/Hydrogen (1)
26.1.	Mono fuel/Bi fuel/Flex fuel (1)		
27.	Maximum net power (g):maximum continuous rated pow		
28.	Gearbox (type):		
Maxi	mum speed		
29.	Maximum speed:	km/h	
Axles	and suspension		
30.	Axle(s) track: 1 m	m 2 m	ım 3 mm
35.	Tyre/wheel combination (h):		
Brak	es		
36.	Trailer brake connections mecha	anical/electric/pneum	natic/hydraulic (1)
37.	Pressure in feed line for trailer	braking system:	bar
Coup	ling device		
44.	Approval number or approval n	nark of coupling de	vice (if fitted):
45.	Types or classes of coupling de	evices which can be	fitted:
45.1.	Characteristics values (1): D:	/ V:/ S:	′ U:
Envi	onmental performances		
46.	Sound level		
	Stationary: dB(A) at engine speed:	min ⁻¹
	Drive-by: d	B(A)	
47.	Exhaust emission level (1): Euro	·	
48.	Exhaust emissions (m):		
	Number of the base regulatory applicable:	y act and latest am	nending regulatory act
	1.1. test procedure: Type I or I	ESC (1)	
	CO: HC: NO _x :	$HC + NO_x$:	Particulates:
	Smoke opacity (ELR):	(m ⁻¹)	
	1.2. test procedure: Type I (Eur	ro 5 or 6 (¹))	
	CO: THC: NM Particulates (mass):		
	2. test procedure: ETC (if app	plicable)	
	CO: NO _x : Particulates:	NMHC: THO	C: CH ₄ :
48.1.	Smoke corrected absorption coe	efficient:	(m ⁻¹)
49.	CO ₂ emissions/fuel consumption	n/electric energy cor	asumption (m):
	1. all power train except pure e	electric vehicles	
		CO ₂ emissions	Fuel consumption
	Urban conditions:	g/km	1/100 km/m ³ /100 km (¹)
	Extra-urban conditions:	g/km	1/100 km/m ³ /100 km (¹)
	Combined:	g/km	1/100 km/m ³ /100 km (¹)

..... g/km

..... 1/100 km

Weighted, combined

V VI.3	▼	M3
---------------	---	-----------

2.	pure electric vehicles and OVC hybrid electric vehicles	
	Electric energy consumption (weighted, combined $(^1)$)	 Wh/km
	Electric range	 km

Miscellaneous

52. Remarks (ⁿ):

VEHICLE CATEGORY N_2

(incomplete vehicles)

General construction characteristics		
1.	Number of axles: and wheels:	
1.1.	Number and position of axles with twin wheels:	
2.	Steered axles (number, position):	
3.	Powered axles (number, position, interconnection):	
Main	dimensions	
4.	Wheelbase (e): mm	
4.1.	Axle spacing: 1-2: mm 2-3: mm 3-4: mm	
5.1.	Maximum permissible length: mm	
6.1.	Maximum permissible width: mm	
8.	Fifth wheel lead for semi-trailer towing vehicle (maximum and minimum): mm	
12.1.	Maximum permissible rear overhang: mm	
Mass	ses	
14.	Mass of the incomplete vehicle in running order: kg $\sp(f)$	
14.1.	Distribution of this mass amongst the axles: 1 kg 2 kg 3 kg etc.	
15.	Minimum mass of the vehicle when completed: kg	
15.1.	Distribution of this mass amongst the axles: 1 kg 2 kg 3 kg	
16.	Technically permissible maximum masses	
16.1.	Technically permissible maximum laden mass: kg	
16.2.	Technically permissible mass on each axle: 1 kg 2 kg 3 kg etc.	
16.3.	Technically permissible mass on each axle group: 1 kg	
	2 kg 3 kg etc.	
16.4.	Technically permissible maximum mass of the combination: kg	
17.	Intended registration/in service maximum permissible masses in national/international traffic $(^1)\ (^o)$	
17.1.	$\begin{array}{llllllllllllllllllllllllllllllllllll$	
17.2.	Intended registration/in service maximum permissible laden mass on each axle: 1 kg 2 kg 3 kg	
17.3.	Intended registration/in service maximum permissible laden mass on each axle group: 1 kg 2 kg 3 kg	
17.4.	Intended registration/in service maximum permissible mass of the combination: kg	
18.	Technically permissible maximum towable mass in case of:	
18.1.	Drawbar trailer: kg	
18.2.	Semi-trailer: kg	
18.3.	Centre-axle trailer: kg	
18.4.	Unbraked trailer: kg	

19.	Technically permissible maximum static mass at the coupling point: kg
Pow	er plant
20.	Manufacturer of the engine:
21.	Engine code as marked on the engine:
22.	Working principle:
23.	Pure electric: yes/no (1)
23.1	. Hybrid [electric] vehicle: yes/no (¹)
24.	Number and arrangement of cylinders:
25.	Engine capacity: cm ³
26.	Fuel: Diesel/petrol/LPG/NG — Biomethane/Ethanol/Biodiesel/Hydrogen $(^{\rm l})$
26.1	. Mono fuel/Bi fuel/Flex fuel (1)
27.	Maximum net power (g):
28.	Gearbox (type):
Max	imum speed
29.	Maximum speed: km/h
Axle	es and suspension
31.	Position of retractable axle(s):
32.	Position of loadable axle(s):
33.	Drive axle(s) fitted with air suspension or equivalent: yes/no (1)
35.	Tyre/wheel combination (h):
Bral	kes
36.	Trailer brake connections mechanical/electric/pneumatic/hydraulic (¹)
37.	Pressure in feed line for trailer braking system: bar
Cou	pling device
44.	Approval number or approval mark of coupling device (if fitted):
45.	Types or classes of coupling devices which can be fitted:
45.1	. Characteristics values (¹): D:/ V:/ S:/ U:
Fnv	ironmental performances
46.	Sound level
	Stationary: dB(A) at engine speed: min ⁻¹
	Drive-by: dB(A)
47.	Exhaust emission level (¹): Euro
48.	Exhaust emissions (m):
	Number of the base regulatory act and latest amending regulatory act applicable:
	1.1. test procedure: Type I or ESC (¹)
	CO: HC: NO _x : HC + NO _x : Particulates:
	Smoke opacity (ELR): (m ⁻¹)
	1.2. test procedure: Type I (Euro 5 or 6 (¹))
	CO: THC: NMHC: NO _x : THC + NO _x :
	Particulates (mass): Particles (number):

	2. test procedure: ETC (if applicable)	
	CO: NO _x : NMHC: THC: CH ₄ : Particulates:	
48.1.	Smoke corrected absorption coefficient: (m-1)	
Miscellaneous		
52.	Remarks (n):	

VEHICLE CATEGORY N_3

(incomplete vehicles)

Gene	eral construction characteristics
1.	Number of axles: and wheels:
1.1.	Number and position of axles with twin wheels:
2.	Steered axles (number, position):
3.	Powered axles (number, position, interconnection):
Main	dimensions
4.	Wheelbase (e): mm
4.1.	Axle spacing: 1-2: mm 2-3: mm 3-4: mm
5.1.	Maximum permissible length: mm
6.1.	Maximum permissible width: mm
8.	Fifth wheel lead for semi-trailer towing vehicle (maximum and minimum): mm
12.1.	Maximum permissible rear overhang: mm
Mass	ses
14.	Mass of the incomplete vehicle in running order: kg (f)
14.1.	Distribution of this mass amongst the axles: 1 kg 2 kg 3 kg etc.
15.	Minimum mass of the vehicle when completed: kg
15.1.	Distribution of this mass amongst the axles: 1 kg 2 kg 3 kg
16.	Technically permissible maximum masses
16.1.	Technically permissible maximum laden mass: kg
16.2.	Technically permissible mass on each axle: 1 kg 2 kg 3 kg etc.
16.3.	Technically permissible mass on each axle group: 1 kg 2kg 3 kg etc.
16.4.	Technically permissible maximum mass of the combination: kg
17.	Intended registration/in service maximum permissible masses in national/international traffic $(^1)\ (^o)$
17.1.	Intended registration/in service maximum permissible laden mass:kg
17.2.	Intended registration/in service maximum permissible laden mass on each axle: 1 kg 2 kg 3 kg
17.3.	Intended registration/in service maximum permissible laden mass on each axle group: 1 kg 2 kg 3 kg
17.4.	Intended registration/in service maximum permissible mass of the combination: kg
18.	Technically permissible maximum towable mass in case of:
18.1.	Drawbar trailer: kg
18.2.	Semi-trailer: kg
18.3.	Centre-axle trailer: kg
18.4.	Unbraked trailer: kg

19.	Technically permissible maximum static mass at the coupling point: kg
Pow	er plant
20.	Manufacturer of the engine:
21.	Engine code as marked on the engine:
22.	Working principle:
23.	Pure electric: yes/no (¹)
23.1	. Hybrid [electric] vehicle: yes/no (¹)
24.	Number and arrangement of cylinders:
25.	Engine capacity: cm ³
26.	Fuel: Diesel/petrol/LPG/NG — Biomethane/Ethanol/Biodiesel/Hydrogen $(^{\rm l})$
26.1	Mono fuel/Bi fuel/Flex fuel (1)
27.	Maximum net power (g):
28.	Gearbox (type):
Max	imum speed
29.	Maximum speed: km/h
Axle	s and suspension
31.	Position of retractable axle(s):
32.	Position of loadable axle(s):
33.	Drive axle(s) fitted with air suspension or equivalent: yes/no (1)
35.	Tyre/wheel combination (h):
Bral	xes
36.	Trailer brake connections mechanical/electric/pneumatic/hydraulic (¹)
37.	Pressure in feed line for trailer braking system: bar
Cou	pling device
	Approval number or approval mark of coupling device (if fitted):
45.	Types or classes of coupling devices which can be fitted:
45.1	. Characteristics values (1): D:/ V:/ S:/ U:
Envi	ironmental performances
46.	Sound level
	Stationary: dB(A) at engine speed: min ⁻¹
	Drive-by: dB(A)
47.	Exhaust emission level (¹): Euro
48.	Exhaust emissions (m):
	Number of the base regulatory act and latest amending regulatory act applicable:
	1. test procedure: Type I or ESC (¹)
	CO: HC: NO _x : HC + NO _x : Particulates:
	Smoke opacity (ELR): (m ⁻¹)
	2. test procedure: ETC (if applicable)
	CO: NO.: NMHC: THC: CH ₄ : Particulates:

▼ M3	▼	M3	
------	---	-----------	--

48.1. Smoke corrected absorption coefficient: (m⁻¹)

Miscellaneous

52. Remarks (ⁿ):

VEHICLE CATEGORIES O_1 AND O_2

(incomplete vehicles)

Side 2

Gene	ral construction characteristics
1.	Number of axles: and wheels:
1.1.	Number and position of axles with twin wheels:
Main	dimensions
4.	Wheelbase (e): mm
4.1.	Axle spacing: 1-2: mm 2-3: mm 3-4: mm
5.1.	Maximum permissible length: mm
6.1.	Maximum permissible width: mm
7.1.	Maximum permissible height: mm
10.	Distance between the centre of the coupling device and the rear end of the vehicle: mm
12.1.	Maximum permissible rear overhang: mm
Mass	es
14.	Mass of the incomplete vehicle in running order: kg $(^f\!)$
14.1.	Distribution of this mass amongst the axles: 1 kg 2 kg 3 kg etc.
15.	Minimum mass of the vehicle when completed: kg
15.1.	Distribution of this mass amongst the axles: 1 kg 2 kg 3 kg
16.	Technically permissible maximum masses
16.1.	Technically permissible maximum laden mass: kg
16.2.	Technically permissible mass on each axle: 1 kg 2 kg
	3 kg etc.
16.3.	Technically permissible mass on each axle group: 1 kg
	2 kg 3 kg etc.
19.1.	Technically permissible maximum static mass on the coupling point of a semi-trailer or centre-axle trailer: kg
Maxi	mum speed
29.	Maximum speed: km/h
Axles	and suspension
30.1.	Track of each steered axle: mm
30.2.	Track of all other axles: mm
31.	Position of retractable axle(s):
32.	Position of loadable axle(s):
34.	Axle(s) fitted with air suspension or equivalent: yes/no (1)
35.	Tyre/wheel combination (h):
Coup	oling device
44.	Approval number or approval mark of coupling device (if fitted):
45.	Types or classes of coupling devices which can be fitted:

45.1. Characteristics values (1): D:/ V:/ S:/ U:

Miscel	laneous
MINISCEI	iancous

52. Remarks (n):

VEHICLE CATEGORIES O_3 AND O_4

(incomplete vehicles)

Gene	ral construction characteristics	
1.	Number of axles: and wheels:	
1.1.	Number and position of axles with twin wheels:	
2.	Steered axle (number, position):	
Main	dimensions	
4.	Wheelbase (e): mm	
4.1.	Axle spacing: 1-2: mm 2-3: mm 3-4: mm	
5.1.	Maximum permissible length: mm	
6.1.	Maximum permissible width: mm	
7.1.	. Maximum permissible height: mm	
10.	Distance between the centre of the coupling device and the rear end of the vehicle: mm	
12.1.	Maximum permissible rear overhang: mm	
Masses		
14.	Mass of the incomplete vehicle in running order: kg $(^f\!)$	
14.1.	1. Distribution of this mass amongst the axles: 1 kg 2kg-3 kg etc.	
15.	Minimum mass of the vehicle when completed: kg	
15.1.	1. Distribution of this mass amongst the axles: 1 kg 2kg- 3 kg	
16.	Technically permissible maximum masses	
16.1.	.1. Technically permissible maximum laden mass: kg	
16.2.	2. Technically permissible mass on each axle: 1 kg 2 kg-3 kg etc.	
16.3.	3. Technically permissible mass on each axle group: 1 kg	
	2 kg 3 kg etc.	
17.	Intended registration/in service maximum permissible masses in national/international traffic $(^{\rm l})$ $(^{\rm o})$	
17.1.	$\begin{array}{llllllllllllllllllllllllllllllllllll$	
17.2.	Intended registration/in service maximum permissible laden mass on each axle: 1 kg 2 kg 3 kg	
17.3.	Intended registration/in service maximum permissible laden mass on each axle group: 1 kg 2 kg	
19.1.	Technically permissible maximum static mass on the coupling point of a semi-trailer or centre-axle trailer: kg	
Maximum speed		
29.	Maximum speed: km/h	
Axles and suspension		
31.	Position of retractable axle(s):	
32.	Position of loadable axle(s):	

V VI.3	▼	M3
---------------	---	-----------

- 34. Axle(s) fitted with air suspension or equivalent: yes/no (1)
- 35. Tyre/wheel combination (h):

Coupling device

- 44. Approval number or approval mark of coupling device (if fitted):
- 45. Types or classes of coupling devices which can be fitted:
- 45.1. Characteristics values (1): D:/ V:/ S:/ U:

Miscellaneous

52. Remarks (ⁿ):

▼ M3

Explanatory notes relating to Annex IX

- (1) Delete where not applicable
- (a) Indicate the identification code. This code shall contain not more than 25 characters for a variant and not more than 35 characters for a version.
- (b) Indicate whether the vehicle is suitable for use in either right or left-hand traffic or both right and left-hand traffic.
- (c) Indicate whether the speedometer fitted has metric or both metric and imperial units.
- (d) This statement shall not restrict the right of the Member States to require technical adaptations in order to allow the registration of a vehicle in a Member State other than the one for which it was intended when the direction of the traffic is on the opposite side of the road.
- (e) This entry shall be only completed when the vehicle has two axles.
- (f) This mass shall include the mass of the driver and the mass of the crew member if there is a crew seat in the vehicle.

With respect to vehicles belonging to category M_1 , N_1 , O_1 , O_2 or M_2 under 3,5 tonnes, the actual mass may vary by 5 % with respect to the mass stated in this entry.

The variation shall be 3 % for all other vehicle categories.

- (g) For hybrid electric vehicles, indicate both power outputs.
- (h) Optional equipment under this letter can be added under entry 'Remarks'.
- (i) The codes described in Annex II Letter C shall be used.
- (i) Indicate only the basic colour(s) as follows: white, yellow, orange, red, violet, blue, green, grey, brown or black.
- (k) Excluding seats designated for use only when the vehicle is stationary and the number of wheelchair positions.

For coaches belonging to the vehicle category M_3 the number of crew members shall be included in the passenger number.

- (l) Add the number of the Euro level and the character corresponding to the provisions used for type-approval.
- (m) Repeat for the various fuels which can be used. Vehicles, which can be fuelled with both petrol and gaseous fuel but where the petrol system is fitted for emergency purposes or starting only and of which the petrol tank cannot contain more than 15 litres of petrol, will be regarded as vehicles which can only run a gaseous fuel.
- (n) If the vehicle is equipped with 24 GHz short-range radar equipment in accordance with Commission Decision 2005/50/EC (OJ L 21, 25.1.2005, p. 15), the manufacturer shall indicate here: 'Vehicle equipped with 24 GHz short-range radar equipment'.
- (°) The manufacturer may complete these entries either for international traffic or national traffic or both.

For national traffic, the code of the country where the vehicle is intended to be registered shall be mentioned. The code shall be in accordance with standard ISO 3166-1:2006.

For international traffic, the directive number shall be referred to (e.g. '96/53/EC' for Council Directive 96/53/EC).

ANNEX X

CONFORMITY OF PRODUCTION PROCEDURES

0. **Objectives**

- 0.1. The conformity of production procedure aims to ensure that each produced vehicle, system, component and technical separate unit is in conformity with the approved type.
- 0.2. Procedures include inseparably the assessment of quality management systems, referred to below as 'initial assessment' and verification of the approval subject and product-related controls, referred to as 'product conformity arrangements'.

1. Initial assessment

- 1.1. The approval authority of a Member State shall verify the existence of satisfactory arrangements and procedures for ensuring effective control so that components, systems, separate technical units or vehicles when in production conform to the approved type.
- 1.2. Guidance for conducting assessments may be found in Standard EN ISO 19011:2002 Guidelines for quality and/or environmental management systems auditing.
- 1.3. The requirements referred to in point 1.1 shall be verified to the satisfaction of the authority granting type-approval.

That authority shall be satisfied with the initial assessment and the product conformity arrangements at section 2 below, taking account as necessary of one of the arrangements described in points 1.3.1 to 1.3.3, or a combination of those arrangements in full or in part as appropriate.

- 1.3.1. The actual initial assessment and/or verification of product conformity arrangements shall be carried out by the approval authority granting the approval or an appointed body acting on behalf of the approval authority.
- 1.3.1.1. When considering the extent of the initial assessment to be carried out, the approval authority may take account of available information relating to:
 - (a) the manufacturer's certification described in point 1.3.3 below, which has not been qualified or recognised under that point;
 - (b) in the case of component or separate technical unit type-approval, quality system assessments performed in the component or separate technical unit manufacturer's premises by vehicle manufacturer(s), according to one or more of the industry sector specifications satisfying the requirements in harmonised standard EN ISO 9001:2008.
- 1.3.2. The actual initial assessment and/or verification of product conformity arrangements may also be carried out by the approval authority of another Member State or the appointed body designated for this purpose by the approval authority.
- 1.3.2.1. In such a case, the approval authority of the other Member State shall prepare a statement of compliance outlining the areas and production facilities it has covered as relevant to the product(s) to be type-approved and to the regulatory acts according to which these products are to be type-approved.
- 1.3.2.2. On receiving an application for a compliance statement from the approval authority of a Member State granting type-approval, the approval authority of another Member State shall send forthwith the statement of compliance or advise that it is not in a position to provide such a statement.

▼ M6

1.3.2.3. The statement of compliance shall include at least the following:

(a) Group or company(b) Particular organisation(c.g. XYZ Automotive)(e.g. European Division)

(c) Plants/Sites (e.g. Engine Plant 1 (United King-

dom) — Vehicle Plant 2 (Germany))

(d) Vehicle/Component range (e.g. All Category M₁ models)

(e.g. Engine assembly, body pressing and assembly, vehicle assembly)

(a.g. Company and site quality man

(f) Documents examined (e.g. Company and site quality man-

ual and procedures)

(g) Date of the assessment (e.g. Audit conducted from 18 to

30.5.2009)

(h) Planned monitoring visit (e.g. October 2010)

- 1.3.3. The approval authority shall also accept the manufacturer's suitable certification to harmonised standard EN ISO 9001:2008 or an equivalent harmonised standard as satisfying the initial assessment requirements of point 1.3. The manufacturer shall provide details of the certification and undertake to inform the approval authority of any revisions to its validity or scope.
- 1.4. For the purpose of vehicle type-approval, the initial assessments carried out for granting approvals for systems, components and technical units of the vehicle need not be repeated but shall be completed by an assessment covering the locations and activities relating to the assembly of the whole vehicle not covered by the former assessments.

2. Product conformity arrangements

(e) Areas assessed

- 2.1. Every vehicle, system, component or separate technical unit approved pursuant to this Directive or a separate Directive or Regulation shall be so manufactured as to conform to the type approved by meeting the requirements of this Directive or the applicable regulatory acts listed in Annex IV.
- 2.2. The approval authority of a Member State shall verify the existence of adequate arrangements and documented control plans, to be agreed with the manufacturer for each approval, to carry out at specified intervals those tests or associated checks necessary to verify continued conformity with the approved type including specifically physical tests specified in the regulatory acts.
- 2.3. The holder of the type-approval shall, in particular:
- 2.3.1. ensure the existence and application of procedures for effective control of the conformity of products (vehicles, systems, components or separate technical units) to the approved type;
- 2.3.2. have access to the testing or other appropriate equipment necessary for checking the conformity to each approved type;
- 2.3.3. ensure that test or check results data are recorded and that annexed documents remain available for a period to be determined in agreement with the approval authority. This period shall not exceed 10 years:
- 2.3.4. analyse the results of each type of test or check, in order to verify and ensure the stability of the product characteristics, making allowance for variation of an industrial production;
- 2.3.5. ensure that for each type of product, at least the checks prescribed in this Directive and the tests prescribed in the applicable regulatory acts listed in Annex IV are carried out;
- 2.3.6. ensure that any set of samples or test pieces, giving evidence of non-conformity in the type of test or check in question gives rise to a further sampling and test or check. All the necessary steps shall be taken to restore conformity of the corresponding production;
- 2.3.7. in the case of vehicle type-approval, the checks referred to in point 2.3.5 shall at least consist in verifying the correct built specifications in relation to the approval and the information required for certificates of conformity given in Annex IX.

▼M6

3. Continued verification arrangements

- 3.1. The authority which has granted type-approval may at any time verify the conformity control methods applied in each production facility.
- 3.1.1. The normal arrangements shall be to monitor the continued effectiveness of the procedures laid down in Sections 1 and 2 (initial assessment and product conformity arrangements) of this Annex.
- 3.1.1.1. Surveillance activities carried out by the technical services (qualified or recognised as required in point 1.3.3) shall be accepted as satisfying the requirements of point 3.1.1 with regard to the procedures established at initial assessment.
- 3.1.1.2. The normal frequency of verifications by the approval authority (other than those referred to in point 3.1.1.1) shall be such as to ensure that the relevant controls applied in accordance with Sections 1 and 2 are reviewed over a period consistent with the climate of trust established by the approval authority.
- 3.2. At every review, records of tests or checks and records of production shall be made available to the inspector; in particular, records of those tests or checks documented as required in point 2.2.
- 3.3. The inspector may select samples at random to be tested in the manufacturer's laboratory or in the facilities of the technical service. In such a case only physical test shall be carried out. The minimum number of samples may be determined according to the results of the manufacturer's own verification.
- 3.4. Where the level of control appears unsatisfactory, or when it seems necessary to verify the validity of the tests carried out in accordance with point 3.2, the inspector shall select samples to be sent to a technical service to perform physical tests.
- 3.5. Where unsatisfactory results are found during an inspection or a monitoring review, the approval authority shall ensure that all necessary steps are taken to restore conformity of production as rapidly as possible.

ANNEX XI

LIST OF REGULATORY ACTS SETTING THE REQUIREMENTS FOR THE PURPOSE OF EC TYPE-APPROVAL OF SPECIAL PURPOSE VEHICLES

Appendix 1

Motor-caravans, ambulances and hearses

Item	Subject	Regulatory act reference	$M_1 \le 2500 (^1) \text{kg}$	$M_1 > 2 500 (1) \text{ kg}$	M_2	M_3
1	Permissible sound level	Directive 70/157/EEC	Н	G + H	G + H	G + H
2	Emissions	Directive 70/220/EEC	Q	G + Q	G + Q	G + Q
2a	Emissions (Euro 5 and 6) light-duty vehicles/access to information	Regulation (EC) No 715/2007	Q	G + Q	G + Q	
3	Fuel tanks/rear protective devices	Directive 70/221/EEC	F	F	F	F
4	Rear registration plate space	Directive 70/222/EEC	X	X	X	X
5	Steering effort	Directive 70/311/EEC	X	G	G	G
6	Door latches and hinges	Directive 70/387/EEC	В	G + B		
7	Audible warning	Directive 70/388/EEC	X	X	X	X
8	Devices for indirect vision	2003/97/EC	X	G	G	G
9	Braking	Directive 71/320/EEC	X	G	G	G
10	Radio interference (electro- magnetic compatibility)	Directive 72/245/EEC	X	Х	X	X
11	Diesel smoke	Directive 72/306/EEC	Н	Н	Н	Н
12	Interior fittings	Directive 74/60/EEC	С	G + C		
13	Anti-theft and immobiliser	Directive 74/61/EEC	X	G	G	G
14	Protective steering	Directive 74/297/EEC	X	G		
15	Seat strength	Directive 74/408/EEC	D	G + D	G + D	G + D
16	Exterior projections	Directive 74/483/EEC	X for the cab; A for the remaining part	G for the cab; A for the remaining part		
17	Speedometer and reverse gear	Directive 75/443/EEC	X	X	X	X

▼<u>M1</u>

Item	Subject	Regulatory act reference	$M_1 \le 2500 (^1) \text{kg}$	$M_1 > 2 500 (1) \text{ kg}$	M ₂	M ₃
18	Plates (statutory)	Directive 76/114/EEC	X	X	X	X
19	Seat-belt anchorages	Directive 76/115/EEC	D	G + L	G + L	G + L
20	Installation of lighting and light signalling devices	Directive 76756/EEC	A + N	A + G+N for the cab; A + N for the remaining part	A + G+N for the cab; A + N for the remaining part	A + G+N for the cab; A + N for the remaining part
21	Retro reflectors	Directive 76/757/EEC	X	X	X	X
22	End-outline, front-side, rear- side, stop, day time running, side-marker lamps	Directive 76/758/EEC	X	X	X	X
23	Direction indicators	Directive 76/759/EEC	X	X	X	X
24	Rear registration plate lamps	Directive 76/760/EEC	X	X	X	X
25	Headlamps (including bulbs)	Directive 76/761/EEC	X	X	X	X
26	Front fog lamps	Directive 76/762/EEC	X	X	X	X
27	Towing hooks	Directive 77/389/EEC	Е	E	Е	Е
28	Rear fog lamps	Directive 77/538/EEC	X	X	X	X
29	Reversing lamps	Directive 77/539/EEC	X	X	X	X
30	Parking lamps	Directive 77/540/EEC	X	X	X	X
31	Seat-belts and restraint systems	Directive 77/541/EEC	D	G + M	G + M	G + M
32	Forward vision	Directive 77/649/EEC	X	G		
33	Identification of controls, tell-tales and indicators	Directive 78/316/EEC	X	X	X	X
34	Defrost/demist	Directive 78/317/EEC	X	G + O	О	О
35	Wash/wipe	Directive 78/318/EEC	X	G + O	О	О
36	Heating systems	Directive 2001/56/EC	X	X	X	X
37	Wheel guards	Directive 78/549/EEC	X	G		
38	Head restraints	Directive 78/932/EEC	D	G + D		

▼<u>M1</u>

		1					
	Item	Subject	Regulatory act reference	$M_1 \le 2500 (^1) \text{kg}$	$M_1 > 2 500 (^1) \text{ kg}$	M_2	M ₃
	39	CO ₂ emissions/fuel consumption	Directive 80/1268/EEC	N/A	N/A		
	40	Engine power	Directive 80/1269/EEC	X	X	X	X
	41	Emissions (Euro IV and V) heavy-duty vehicles	Directive 2005/55/EC	Н	G + H	G + H	G + H
	44	Masses and dimensions (cars)	Directive 92/21/EEC	X	X		
	45	Safety glazing	Directive 92/22/EEC	J	G + J	G + J	G + J
	46	Tyres	Directive 92/23/EEC	X	G	G	G
	47	Speed limitation devices	Directive 92/24/EEC				X
	48	Masses and dimensions (other than vehicles referred to in item 44)	Directive 97/27/EC			X	X
	50	Couplings	Directive 94/20/EC	X	G	G	G
	51	Flammability	Directive 95/28/EC				G for the cab; X for the remaining part
	52	Buses and coaches	Directive 2001/85/EC			A	A
	53	Front impact	Directive 96/79/EC	N/A	N/A		
	54	Side impact	Directive 96/27/EC	N/A	N/A		
▼ <u>M2</u>	58	Pedestrian protection	Regulation (EC) No 78/2009	X	N/A (3)		
▼ <u>M1</u>	59	Recyclability	Directive 2005/64/EC	N/A	N/A		
▼ <u>M2</u>							
▼ <u>M1</u>	61	Air-conditioning system	Directive 2006/40/EC	X	X		
▼ <u>M4</u>	63	General safety	Regulation (EC) No 661/2009	P/A	P/A	P/A	P/A

▼<u>M1</u>

⁽¹) Technically permissible maximum laden mass.
(²) Not exceeding 3,5 tonnes maximum laden mass.

▶ M2 (³) Any frontal protection system supplied with the vehicle shall comply with the requirements of Regulation (EC) No 78/2009, shall be provided with a type-approval number and shall be marked accordingly. ◀

Armoured vehicles

Item	Subject	Regulatory act reference	M_1	M ₂	M_3	N ₁	N ₂	N ₃	O_1	O ₂	O ₃	O ₄
1	Permissible sound level	Directive 70/157/EEC	X	X	X	X	X	X				
2	Emissions	Directive 70/220/EEC	A	A	A	A	A	A				
2a	Emissions (Euro 5 and 6) light-duty vehicle-s/access to information	Regulation (EC) No 715/2007	A	A		A	A					
3	Fuel tanks/rear protective devices	Directive 70/221/EEC	X	X	X	X	X	X	X	X	X	X
4	Rear registration plate space	Directive 70/222/EEC	X	X	X	X	X	X	X	X	X	X
5	Steering effort	Directive 70/311/EEC	X	X	X	X	X	X	X	X	X	X
6	Door latches and hinges	Directive 70/387/EEC	X			X	X	X				
7	Audible warning	Directive 70/388/EEC	A + K	A + K	A + K	A + K	A + K	A + K				
8	Devices for indirect vision	Directive 2003/97/EC	A	A	A	A	A	A				
9	Braking	Directive 71/320/EEC	X	X	X	X	X	X	X	X	X	X
10	Radio interference (electromagnetic compatibility)	Directive 72/245/EEC	X	X	X	X	X	X	X	X	X	X
11	Diesel smoke	Directive 72/306/EEC	X	X	X	X	X	X				
12	Interior fittings	Directive 74/60/EEC	A									
13	Anti-theft and immobiliser	Directive 74/61/EEC	X	X	X	X	X	X				
14	Protective steering	Directive 74/297/EEC	N/A			N/A						
15	Seat strength	Directive 74/408/EEC	X	D	D	D	D	D				
16	Exterior projections	Directive 74/483/EEC	A									
17	Speedometer and reverse gear	Directive 75/443/EEC	X	X	X	X	X	X				
18	Plates (statutory)	Directive 76/114/EEC	X	X	X	X	X	X	X	X	X	X
19	Seat-belt anchorages	Directive 76/115/EEC	A	A	A	A	A	A				
20	Installation of lighting and light signalling devices	Directive 76/756/EEC	A + N	A + N	A + N	A + N	A + N	A + N	A + N	A + N	A + N	A + N

▼<u>M1</u>

Item	Subject	Regulatory act reference	M_1	M ₂	M ₃	N_1	N ₂	N_3	O_1	O_2	O ₃	O_4
21	Retro reflectors	Directive 76/757/EEC	X	X	X	X	X	X	X	X	X	X
22	End-outline, front-side, rear-side, stop, day time running, side-marker lamps	Directive 76/758/EEC	X	X	X	X	X	X	X	X	X	X
23	Direction indicators	Directive 76/759/EEC	X	X	X	X	X	X	X	X	X	X
24	Rear registration plate lamps	Directive 76/760/EEC	X	X	X	X	X	X	X	X	X	X
25	Headlamps (including bulbs)	Directive 76/761/EEC	X	X	X	X	X	X				
26	Front fog lamps	Directive 76/762/EEC	X	X	X	X	X	X				
27	Towing hooks	Directive 77/389/EEC	A	A	A	A	A	A				
28	Rear fog lamps	Directive 77/538/EEC	X	X	X	X	X	X	X	X	X	X
29	Reversing lamps	Directive 77/539/EEC	X	X	X	X	X	X	X	X	X	X
30	Parking lamps	Directive 77/540/EEC	X	X	X	X	X	X				
31	Seat-belts and restraint systems	Directive 77/541/EEC	A	A	A	A	A	A				
32	Forward vision	Directive 77/649/EEC	S									
33	Identification of controls, tell-tales and indicators	Directive 78/316/EEC	X	X	X	X	X	X				
34	Defrost/demist	Directive 78/317/EEC	A	0	О	О	О	О				
35	Wash/wipe	Directive 78/318/EEC	A	О	О	О	О	О				
36	Heating systems	Directive 2001/56/EC	X	X	X	X	X	X	X	X	X	X
37	Wheel guards	Directive 78/549/EEC	X									
38	Head restraints	Directive 78/932/EEC	X									
39	CO ₂ emissions/fuel consumption	Directive 80/1268/EEC	N/A									
40	Engine power	Directive 80/1269/EEC	X	X	X	X	X	X				
41	Emissions (Euro IV and V) heavy-duty vehicles	Directive 2005/55/EC	A	X	X	X	X	X				
42	Lateral protection	Directive 89/297/EEC					X	X			X	X

▼ <u>M1</u>													
	Item	Subject	Regulatory act reference	M_1	M_2	M_3	N_1	N ₂	N ₃	O ₁	O ₂	O ₃	O_4
▼ <u>M5</u>													
	43	Spray suppression systems	Directive 91/226/EEC				X	X	X	X	X	X	X
▼ <u>M1</u>													
	44	Masses and dimensions (cars)	Directive 92/21/EEC	X									
	45	Safety glazing	Directive 92/22/EEC	N/A	N/A	N/A	N/A	N/A	N/A	N/A	N/A	N/A	N/A
	46	Tyres	Directive 92/23/EEC	A	A	A	A	A	A	A	A	A	A
	47	Speed limitation devices	Directive 92/24/EEC		X	X		X	X				
	48	Masses and dimensions (other than vehicles referred to in item 44)	Directive 97/27/EC		X	X	X	X	X	X	X	X	X
	49	External projections of cabs	Directive 92/114/EEC				A	A	A				
	50	Couplings	Directive 94/20/EC	X	X	X	X	X	X	X	X	X	X
	51	Flammability	Directive 95/28/EC			X							
	52	Buses and coaches	Directive 2001/85/EC		A	A							
	53	Front impact	Directive 96/79/EC	N/A									
	54	Side impact	Directive 96/27/EC	N/A			N/A						
	56	Vehicles intended for the transport of dangerous goods	Directive 98/91/EC				X (1)	X (1)	X (1)	X (1)	X (1)	X (1)	X (1)
	57	Front under-run protection	Directive 2000/40/EC					X	X				
▼ <u>M2</u>													
	58	Pedestrian protection	Regulation (EC) No 78/2009	N/A			N/A						
▼ <u>M1</u>													
	59	Recyclability	Directive 2005/64/EC	N/A			N/A						
▼ <u>M2</u>													
▼ <u>M1</u>													
	61	Air-conditioning system	Directive 2006/40/EC	X			Z						

▼<u>M4</u>

Item	Subject	Regulatory act reference	M_1	M_2	M_3	N_1	N ₂	N ₃	O_1	O_2	O_3	O_4
63	General safety	Regulation (EC) No 661/2009	P/A	P/A	P/A	P/A	P/A	P/A	P/A	P/A	P/A	P/A

▼<u>M1</u>

⁽¹⁾ The requirements of Directive 98/91/EC are only applicable when the manufacturer applies for the EC type-approval of a vehicle intended for the transport of dangerous goods.

Appendix 3
Wheelchair accessible vehicles

Item	Subject	Regulatory act reference	M_1
1	Permissible sound level	Directive 70/157/EEC	X
2	Emissions	Directive 70/220/EEC	$G + W_1$
2a	Emissions (Euro 5 and 6) light-duty vehicle-s/access to information	Regulation (EC) No 715/2007	$G + W_1$
3	Fuel tanks/rear protective devices	Directive 70/221/EEC	$X + W_2$
4	Rear registration plate space	Directive 70/222/EEC	X
5	Steering effort	Directive 70/311/EEC	X
6	Door latches and hinges	Directive 70/387/EEC	X
7	Audible warning	Directive 70/388/EEC	X
8	Indirect vision devices	Directive 2003/97/EEC	X
9	Braking	Directive 71/320/EEC	X
10	Radio interference (electromagnetic compatibility)	Directive 72/245/EEC	X
11	Diesel smoke	Directive 72/306/EEC	X
12	Interior fittings	Directive 74/60/EEC	X
13	Anti-theft and immobiliser	Directive 74/61/EEC	X
14	Protective steering	Directive 74/297/EEC	X
15	Seat strength	Directive 74/408/EEC	$X + W_3$
16	Exterior projection	Directive 74/483/EEC	$X + W_4$
17	Speedometer and reverse gear	Directive 75/443/EEC	X
18	Plates (statutory)	Directive 76/114/EEC	X
19	Seat-belt anchorages	Directive 76/115/EEC	$X + W_5$
20	Installation of lighting and light signalling devices	Directive 76/756/EEC	X
21	Reflex reflectors	Directive 76/757/EEC	X
22	End-outline, front position (side), rear-position (side), stop, side marker, daytime running lamps	Directive 76/758/EEC	X
23	Direction indicators	Directive 76/759/EEC	X
24	Rear registration plate lamps	Directive 76/760/EEC	X
25	Headlamps (including bulbs)	Directive 76/761/EEC	X
26	Front fog lamps	Directive 76/762/EEC	X

▼<u>M1</u>

▼<u>M2</u>

▼<u>M1</u>

▼<u>M2</u>

▼<u>M1</u>

▼<u>M4</u>

Item	Subject	Regulatory act reference	M_1
27	Towing hooks	Directive 77/389/EEC	X
28	Rear fog lamps	Directive 77/538/EEC	X
29	Reversing lamps	Directive 77/539/EEC	X
30	Parking lamps	Directive 77/540/EEC	X
31	Seat-belts and restraint systems	Directive 77/541/EEC	$X + W_6$
32	Forward vision	Directive 77/649/EEC	X
33	Identification of controls, tell-tales and indicators	Directive 78/316/EEC	X
34	Defrost/demist	Directive 78/317/EEC	X
35	Wash/wipe	Directive 78/318/EEC	X
36	Heating systems	Directive 2001/56/EC	X
37	Wheel guards	Directive 78/549/EEC	X
39	CO ₂ emissions/fuel consumption	Directive 80/1268/EEC	X + W ₇
40	Engine power	Directive 80/1269/EEC	X
41	Diesel emissions	Directive 2005/55/EC	X
44	Masses and dimensions(cars)	Directive 92/21/EEC	$X + W_8$
45	Safety glazing	Directive 92/22/EEC	X
46	Tyres	Directive 92/23/EEC	X
50	Couplings	Directive 94/20/EC	X
53	Frontal impact	Directive 96/79/EC	$X + W_9$
54	Side impact	Directive 96/27/EC	X + W ₁₀
58	Pedestrian protection	Regulation (EC) No 78/2009	X
59	Recyclability	Directive 2005/64/EC	N/A
61	Air-conditioning systems	Directive 2006/40/EC	X
63	General safety	Regulation (EC) No 661/2009	P/A

Other special purpose vehicles (including trailer caravans)

Application of the exemptions is only permitted if the manufacturer demonstrates to the satisfaction of the approval authority that the vehicle, due to the special function, cannot meet all the requirements.

Item	Subject	Regulatory act reference	M ₂	M ₃	N_1	N ₂	N ₃	O ₁	O ₂	O ₃	O ₄
1	Permissible sound level	Directive 70/157/EEC	Н	Н	Н	Н	Н				
2	Emissions	Directive 70/220/EEC	Q	Q	Q	Q	Q				
2a	Emissions (Euro 5 and 6) light-duty vehicles/access to information	Regulation (EC) No 715/2007	Q		Q	Q					
3	Fuel tanks/rear protective devices	Directive 70/221/EEC	F	F	F	F	F	X	X	X	X
4	Rear registration plate space	Directive 70/222/EEC	A + R	A + R	A + R	A + R	A + R	A + R	A + R	A + R	A + R
5	Steering effort	Directive 70/311/EEC	X	X	X	X	X	X	X	X	X
6	Door latches and hinges	Directive 70/387/EEC			В	В	В				
7	Audible warning	Directive 70/388/EEC	X	X	X	X	X				
8	Indirect vision devices	Directive 2003/97/EC	X	X	X	X	X				
9	Braking	Directive 71/320/EEC	X	X	X	X	X	X	X	X	X
10	Radio interference (electromagnetic compatibility)	Directive 72/245/EEC	X	X	X	X	X	X	X	X	X
11	Diesel smoke	Directive 72/306/EEC	Н	Н	Н	Н	Н				
13	Anti-theft and immobiliser	Directive 74/61/EEC	X	X	X	X	X				

▼<u>M1</u>

Item	Subject	Regulatory act reference	M_2	M_3	N_1	N_2	N_3	O_1	O_2	O_3	O_4
14	Protective steering	Directive 74/297/EEC			X						
15	Seat strength	Directive 74/408/EEC	D	D	D	D	D				
17	Speedometer and reverse gear	Directive 75/443/EEC	X	X	X	X	X				
18	Plates (statutory)	Directive 76/114/EEC	X	X	X	X	X	X	X	X	X
19	Seat-belt anchorages	Directive 76/115/EEC	D	D	D	D	D				
20	Installation of lighting and light signalling devices	Directive 76/756/EEC	A + N	A + N	A + N	A + N	A + N	A + N	A + N	A + N	A + N
21	Retro reflectors	Directive 76/757/EEC	X	X	X	X	X	X	X	X	X
22	End-outline, front-side, rear-side, stop, day time running, side-marker lamps	Directive 76/758/EEC	X	X	X	X	X	X	X	X	X
23	Direction indicators	Directive 76/759/EEC	X	X	X	X	X	X	X	X	X
24	Rear registration plate lamps	Directive 76/760/EEC	X	X	X	X	X	X	X	X	X
25	Headlamps (including bulbs)	Directive 76/761/EEC	X	X	X	X	X				
26	Front fog lamps	Directive 76/762/EEC	X	X	X	X	X				
27	Towing hooks	Directive 77/389/EEC	A	A	A	A	A				
28	Rear fog lamps	Directive 77/538/EEC	X	X	X	X	X	X	X	X	X
29	Reversing lamps	Directive 77/539/EEC	X	X	X	X	X	X	X	X	X
30	Parking lamps	Directive 77/540/EEC	X	X	X	X	X				

·	Item	Subject	Regulatory act reference	M ₂	M_3	N_1	N ₂	N ₃	O ₁	O ₂	O ₃	Ο ₄
•	31	Seat-belts and restraint systems	Directive 77/541/EEC	D	D	D	D	D				
	33	Identification of controls, tell-tales and indicators	Directive 78/316/EEC	X	X	X	X	X				
	34	Defrost/demist	Directive 78/317/EEC	О	О	О	О	О				
•	35	Wash/wipe	Directive 78/318/EEC	О	О	О	О	О				
•	36	Heating systems	Directive 2001/56/EC	X	X	X	X	X	X	X	X	X
•	40	Engine power	Directive 80/1269/EEC	X	X	X	X	X				
•	41	Emissions (Euro IV and V) heavy-duty vehicles	Directive 2005/55/EC	Н	Н	Н	Н	Н				
	42	Lateral protection	Directive 89/297/EEC				X	X			X	X
▼ <u>M5</u>												
	43	Spray suppression systems	Directive 91/226/EEC			X	X	X	X	X	X	X
▼ <u>M1</u>												
	45	Safety glazing	Directive 92/22/EEC	J	J	J	J	J	J	J	J	J
•	46	Tyres	Directive 92/23/EEC	X	X	X	X	X	X	X	X	X
•	47	Speed limitation devices	Directive 92/24/EEC	X	X		X	X				
•	48	Masses and dimensions	Directive 97/27/EC	X	X	X	X	X	X	X	X	X
•	49	External projections of cabs	Directive 92/114/EEC			X	X	X				
•	50	Couplings	Directive 94/20/EC	X	X	X	X	X	X	X	X	X

	Item	Item Subject Regulatory act reference		M_2	M_3	N ₁	N_2	N_3	O_1	O_2	O_3	O_4
	51	Flammability	Directive 95/28/EC		X							
	52	Buses and coaches	Directive 2001/85/EC	X	X							
	54	Side impact	Directive 96/27/EC			A						
	56	Vehicles intended for the transport of dangerous goods	Directive 98/91/EC				X	X	X	X	X	X
	57	Front under-run protection	Directive 2000/40/EC				X	X				_
▼ <u>M2</u>												
	58.	Pedestrian protection	Regulation (EC) No 78/2009			N/A (1)						
▼ <u>M1</u>	59	Recyclability	Directive 2005/64/EC			N/A						
▼ <u>M2</u>												
▼ <u>M1</u>	61	Air-conditioning system	Directive 2006/40/EC			Z						
▼ <u>M4</u>	63	General safety	Regulation (EC) No 661/2009	P/A	P/A	P/A	P/A	P/A	P/A	P/A	P/A	P/A

▼<u>M1</u>

▶ M2 (¹) Any frontal protection system supplied with the vehicle shall comply with the requirements of Regulation (EC) No 78/2009, shall be provided with a type-approval number and shall be marked accordingly. ◀

Appendix 5

Mobile cranes

Item	Subject	Regulatory act reference	Mobile crane of category N
1	Permissible sound level	Directive 70/157/EEC	Т
2	Emissions	Directive 70/220/EEC	Х
2a	Emissions (Euro 5 and 6) light-duty vehicle- s/access to information	Regulation (EC) No 715/2007	N/A
3	Fuel tanks/rear protective devices	Directive 70/221/EEC	X
4	Rear registration plate space	Directive 70/222/EEC	X
5	Steering effort	Directive 70/311/EEC	X crab steering allowed
6	Door latches and hinges	Directive 70/387/EEC	A
7	Audible warning	Directive 70/388/EEC	X
8	Indirect vision devices	Directive 2003/97/EC	Х
9	Braking	Directive 71/320/EEC	U
10	Radio interference (electromagnetic compatibility)	Directive 72/245/EEC	Х
11	Diesel smoke	Directive 72/306/EEC	Х
12	Interior fittings	Directive 74/60/EEC	Х
13	Anti-theft and immobiliser	Directive 74/61/EEC	Х
15	Seat strength	Directive 74/408/EEC	D
17	Speedometer and reverse gear	Directive 75/443/EEC	Х
18	Plates (statutory)	Directive 76/114/EEC	Х
19	Seat-belt anchorages	Directive 76/115/EEC	D
20	Installation of lighting and light signalling devices	Directive 76/756/EEC	A + Y
21	Reflex reflectors	Directive 76/757/EEC	Х
22	End-outline, front position (side), rear-position (side), stop, side marker, daytime running lamps	Directive 76/758/EEC	Х
23	Direction indicators	Directive 76/759/EEC	X
24	Rear registration plate lamps	Directive 76/760/EEC	X
25	Headlamps (including bulbs)	Directive 76/761/EEC	X
26	Front fog lamps	Directive 76/762/EEC	X

▼<u>M1</u>

Item	Subject	Regulatory act reference	Mobile crane of category N ₃
27	Towing hooks	Directive 77/389/EEC	A
28	Rear fog lamps	Directive 77/538/EEC	X
29	Reversing lamps	Directive 77/539/EEC	X
30	Parking lamps	Directive 77/540/EEC	X
31	Seat-belts and restraint systems	Directive 77/541/EEC	D
33	Identification of controls, tell-tales and indicators	Directive 78/316/EEC	X
34	Defrost/demist	Directive 78/317/EEC	О
35	Wash/wipe	Directive 78/318/EEC	О
36	Heating systems	Directive 2001/56/EC	X
40	Engine power	Directive 80/1269/EEC	X
41	Emissions (Euro IV and V) — heavy-duty vehicles	Directive 2005/55/EC	V
42	Lateral protection	Directive 89/297/EEC	X
43	Spray-suppression systems	Directive 91/226/EEC	X
45	Safety glazing	Directive 92/22/EEC	J
46	Tyres	Directive 92/23/EEC	A (provided that the requirements in ISO 10571-1995 (tyres for mobile cranes and similar specialised machines) or ETRTO Standards Manual are fulfilled.
47	Speed limitation devices	Directive 92/24/EEC	X
48	Masses and dimensions	Directive 97/27/EC	Х
49	External projections of cabs	Directive 92/114/EEC	Х
50	Couplings	Directive 94/20/EC	Х
57	Front under-run protection	Directive 2000/40/EC	X
63	General safety	Regulation (EC) No 661/2009	P/A

▼<u>M4</u>

▼<u>M1</u>

Meaning of letters:

- $\, {
 m X} \,$ No exemptions except those specified in the regulatory act.
- N/A This regulatory act is not applicable to this vehicle (no requirements).
- A Exemption permitted where special purposes make it impossible to fully comply. The manufacturer shall demonstrate this to the satisfaction of the type-approval authority that the vehicle cannot meet the requirements due to its special purpose.

▼M1

B Application limited to doors giving access to the seats designated for normal use when the vehicle is travelling on the road and where the distance between the R point of the seat and the average plane of the door surface, measured perpendicular to the longitudinal medium plane of the vehicle, does not exceed 500 mm.

▼M4

▼M1

- D Application limited to seats designated for normal use when the vehicle is travelling on the road. Seats which are not designated for use when the vehicle is travelling on the road shall be clearly identified to users either by means of a pictogram or a sign with an appropriate text.
- E Front only.
- F Modification to the routing and length of the refuelling duct and repositioning of the tank inboard is permissible.
- G Requirements according to the category of the base/incomplete vehicle (the chassis of which was used to build the special purpose vehicle). In the case of incomplete/completed vehicles, it is acceptable that the requirements for vehicles of the corresponding category N (based on max. mass) are satisfied.
- H Modification of exhaust system length after the last silencer not exceeding 2 m is permissible without any further test.
- J For all window glazing other than driver's cab glazing (windshield and side glasses), the material may be either of safety glass or rigid plastic glazing.
- K Additional panic alarm devices permitted.
- L Application limited to seats designated for normal use when the vehicle is travelling on the road. At least anchorages for lap belts are required in the rear seating positions. Seats which are designated for use when the vehicle is travelling on the road shall be clearly identified to users either by means of a pictogram or a sign with an appropriate text.
- M Application limited to seats designated for normal use when the vehicle is travelling on the road. At least lap belts are required in all rear seating positions. Seats which are not designated for use when the vehicle is travelling on the road shall be clearly identified to users either by means of a pictogram or a sign with an appropriate text.
- N Provided that all mandatory lighting devices are installed and that the geometric visibility is not affected.
- O The vehicle shall be fitted with an adequate system in the front.
- Q Modification of exhaust system length after the last silencer not exceeding 2 m is permissible without any further test. An EC type-approval issued to the most representative base vehicle remains valid irrespective of change in the reference weight.
- R Provided that the registration plates of all Member States can be mounted and remain visible.
- S The light transmission factor is at least 60 %, also the 'A' pillar obstruction angle is not more than 10° .
- T Test to be performed only with the complete/completed vehicle. The vehicle can be tested according to Directive 70/157/EEC as last amended by 1999/101/EC. Concerning item 5.2.2.1 of Annex I to Directive 70/157/EEC the following limit values are applicable:
 - (a) 81 dB(A) for vehicles with an engine power of less than 75 kW;
 - (b) 83 dB(A) for vehicles with an engine power of not less than 75 kW but less than 150 kW:
 - (c) 84 dB(A) for vehicles with an engine power of not less than 150 kW.

▼<u>M4</u>

▼M1

- V The compliance with Directive 97/68/EC can be accepted.
- W_1 Requirements shall be complied with, but modification in the exhaust system is permitted without any further test provided the emission control devices

▼M1

including particulate filters (if any) are not affected. No new evaporative test shall be required on the modified vehicle on condition that the evaporative control devices are kept as fitted by the manufacturer of the base vehicle.

An EC type approval issued to the most representative base vehicle remains valid irrespective of change in the reference mass.

- W₂ Requirements shall be complied with, but modification of the routing, length of the refuelling duct, fuel hoses and fuel vapour pipes is permitted. Re-location of the original fuel tank is permitted.
- W₃ A wheelchair location is considered as a seating position. For each wheelchair sufficient space shall be provided. The longitudinal plane of the special area shall be parallel to the longitudinal plane of the vehicle.

Appropriate information shall be made available to the vehicle owner that a wheelchair used as a seat in the vehicle shall be capable of withstanding the forces transmitted by the tie-down mechanism during the various driving conditions

Appropriate adaptations may be made to the seats of the vehicle provided that their anchorages, mechanisms and head restraints guarantee the same level of performance provided for in the Directive.

W₄ Compliance with Directive shall be required for the boarding aids when in the resting position.

▼<u>M4</u>

▼M1

- W_7 A new measurement relating to CO_2 emissions does not need to be performed when, in application of the provisions under W_1 , no fresh tests have to be performed with regard to tail pipe emissions.
- W_8 For the purposes of calculations, the mass of the wheelchair including the user shall be assumed to be 100 kg. The mass shall be concentrated at the H point of the three-dimensional machine.

The technical service shall also consider the possibility to use electric wheelchair(s), the mass of which, including the user, is assumed to be 250 kg. Any limitation in the passenger capacity resulting from the use of electric wheelchair(s) shall be recorded in the type-approval certificate and an appropriate language thereto shall be included in the certificate of conformity.

- W₉ No new test shall be required on the modified vehicle on condition that the front part of the chassis located in front of the R point of the driver is not affected by the conversion of the vehicle and no part of the supplementary restraint system (air-bag(s)) has been removed or deactivated.
- W₁₀ No new test shall be required on the modified vehicle on condition that the side reinforcements have not been altered and no part of the supplementary restraint system (side air-bag(s)) has been removed or deactivated.
- Y Provided that all mandatory lighting devices are installed.
- Z Only for vehicles of category N_1 , class I as described in the first table in point 5.3.1.4 of Annex I to Directive 70/220/EEC.'

ANNEX XII

SMALL SERIES AND END-OF-SERIES LIMITS

A. SMALL SERIES LIMITS

1. The number of units of one type of vehicle to be registered, sold or put into service per year in the Community in application of Article 22 shall not exceed the figures shown below for the vehicle category in question:

Category	Units
M_1	1 000
M ₂ , M ₃	0
$\overline{N_1}$	0
N ₂ , N ₃	0
O ₁ , O ₂ O ₃ , O ₄	0
O ₃ , O ₄	0

2. The number of units of one type to be registered, sold or put into service per year in one Member State in application of Article 23 shall be determined by that Member State but shall not exceed the figures shown below for the vehicle category in question:

Category	Units
M_1	75
M_2 , M_3	250
$\overline{N_1}$	500
N ₂ , N ₃	250
O ₁ , O ₂	500
$\frac{O_1, O_2}{O_3, O_4}$	250

B. END-OF-SERIES LIMITS

The maximum number of complete and completed vehicles put into service in each Member State under the procedure 'End-of-Series' shall be restricted in one of the following ways to be chosen by the Member State:

- the maximum number of vehicles of one or more types may, in the case of category M1, not exceed 10 % and in the case of all other categories not exceed 30 % of the vehicles of all types concerned put into service in that Member State during the previous year. Should 10 %, respectively 30 %, be less than 100 vehicles, then the Member State may allow the putting into service of a maximum of 100 vehicles,
- vehicles of any one type shall be restricted to those for which a valid certificate of conformity was issued on or after the date of manufacture and which remained valid for at least three months after its date of issue but subsequently lost its validity because of coming into force of a regulatory act.

ANNEX XIII

LIST OF PARTS OR EQUIPMENT WHICH ARE CAPABLE OF POSING A SIGNIFICANT RISK TO THE CORRECT FUNCTIONING OF SYSTEMS THAT ARE ESSENTIAL FOR THE SAFETY OF THE VEHICLE OR ITS ENVIRONMENTAL PERFORMANCE, THEIR PERFORMANCE REQUIREMENTS, APPROPRIATE TEST PROCEDURES, MARKING AND PACKAGING PROVISIONS

I. Parts or equipment having a significant impact on vehicle safety

Item No	Item description	Performance requirement	Test procedure	Marking requirement	Packaging requirements
1	[]				
2					
3					

II. Parts or equipment having a significant impact on the environmental performance of the vehicle

Item No	Item description	Performance requirement	Test procedure	Marking requirement	Packaging requirements
1	[]				
2					
3					

ANNEX XIV

LIST OF EC TYPE-APPROVALS ISSUED PURSUANT TO REGULATORY ACTS

Type-approval authority stamp

ist	12	111	\sim	20	***

Covering the period: ... to ...

The following information in respect of each EC type-approval granted, refused or withdrawn in the above mentioned period must be given:

Manufacturer:

EC type-approval number:

Reason for extension (where applicable):

Make:

Type:

Date of issue:

First date of issue (in the case of extensions):

ANNEX XV

REGULATORY ACTS FOR WHICH A MANUFACTURER MAY BE DESIGNATED AS TECHNICAL SERVICE

0. Objectives and scope

- 0.1. This Annex lays down the list of the regulatory acts for which a manufacturer may be designated as technical service in accordance with Article 41(6).
- 0.2. It also includes appropriate provisions concerning the designation of a manufacturer as technical service, to be applied in the framework of the type-approval of vehicles, components and separate technical units concerned by Part I of Annex IV.
- 0.3. However it does not apply to manufacturers which apply for small series approval in accordance with Article 22.

1. Appointment of a manufacturer as technical service

1.1. A manufacturer appointed as technical service is a manufacturer who has been designated by the approval authority as a testing laboratory to carry out approval tests on its behalf in the meaning of point 31 of Article 3.

In accordance with Article 41(6), a manufacturer may only be designated as technical service for category A activities.

1.2. The expression 'to carry out test' is not restricted to the measurement of performances but covers also the registration of test results and the submission of a report to the approval authority including the relevant conclusions.

It covers the checking of compliance with those provisions which do not necessarily require measurement. This is the case for the assessment of the design against legislative requirements.

For example, 'check compliance of the location of the fuel tank in a vehicle with the provisions of point 5.10 of Annex I to Directive 70/221/EEC' has to be understood as part of 'to carry out test'.

2. List of regulatory acts and restrictions

	Regulatory act reference	Subject		
4.	Directive 70/222/EEC	Rear registration plate space		
7.	Directive 70/388/EEC	Audible warning		
18.	Directive 76/114/EEC	Plates (statutory)		
20.	Directive 76/756/EEC	Installation of lighting and light signalling devices		
27.	Directive 77/389/EEC	Towing hooks		
33.	Directive 78/316/EEC	Identification of controls, tell-tales and indicators		
34.	Directive 78/317/EEC	Defrost/demist		
35.	Directive 78/318/EEC	Wash/wipe		
36.	Directive 2001/56/EC	Heating systems Except the provisions in Annex VIII relating to installation requirements of LPG heating systems in vehicle.		
37.	Directive 78/549/EEC	Wheel guards		
44.	Directive 92/21/EEC	Masses and dimensions (cars)		

▼<u>M6</u>

	Regulatory act reference	Subject
45.	Directive 92/22/EEC	Safety glazing Restricted to the provisions included in Annex 21 to UNECE Regulation 43.
46.	Directive 92/23/EEC	Tyres
48.	Directive 97/27/EC	Masses and dimensions (other than vehicles referred to in item 44)
49.	Directive 92/114/EEC	External projections of cabs
50.	Directive 94/20/EC	Couplings Restricted to the provisions included in Annexes V (up to and including Section 8) and VII.
61.	Directive 2006/40/EC	Air-conditioning system

Appendix

Designation of a manufacturer as technical service

1. General

- 1.1. The designation and notification of a manufacturer as technical service shall be made in accordance with the provisions of Articles 41, 42 and 43 as well with the practical measures included in this Appendix.
- 1.2. The manufacturer shall be accredited under Standard EN ISO/IEC 17025:2005 — General requirements for the competence of testing and calibration laboratories.

2. Subcontracting

2.1. In accordance with the provisions of Article 41(6) first subparagraph, a manufacturer may nominate a subcontractor for performing tests on his behalf.

By subcontractor it shall be understood:

- a) either a subsidiary which is entrusted with testing activities by the manufacturer inside its own organisation; or
- b) a third party under contract with the manufacturer to perform test activities.
- 2.2. Turning to the services of a subcontractor does not remove the obligation for the manufacturer to comply with the provisions of Article 41 in particular those concerning the skills of the technical services and compliance with Standard EN ISO/IEC 17025:2005.
- 2.3. Section 1 of Annex XV shall apply to the subcontractor.

3. Test report

Test reports shall be drafted in accordance with the general requirements set out in Appendix 3 of Annex V to Directive 2007/46/EC.

ANNEX XVI

SPECIFIC CONDITIONS REQUIRED FROM VIRTUAL TESTING METHODS AND REGULATORY ACTS FOR WHICH VIRTUAL TESTING METHODS MAY BE USED BY A MANUFACTURER OR A TECHNICAL SERVICE

0. Objectives and scope

This Annex lays down appropriate provisions concerning virtual testing in accordance with Article 11(3).

It shall not apply to the second subparagraph of Article 11(2).

1. List of regulatory acts

No	Regulatory act reference	Subject		
3.	Directive 70/221/EEC	Fuel tanks/rear protective devices		
6.	Directive 70/387/EEC	Door latches and hinges		
8.	Directive 2003/97/EC	Indirect vision devices		
12.	Directive 74/60/EEC	Interior fittings		
16.	Directive 74/483/EEC	Exterior projections		
20.	Directive 76/756/EEC	Installation of lighting and light signalling devices		
27.	Directive 77/389/EEC	Towing hooks		
32.	Directive 77/649/EEC	Forward vision		
35.	Directive 78/318/EEC	Wash/wipe		
37.	Directive 78/549/EEC	Wheel guards		
42.	Directive 89/297/EEC	Lateral protection		
49.	Directive 92/114/EEC	External projections of cabs		
50.	Directive 94/20/EC	Couplings		
52.	Directive 2001/85/EC	Buses and coaches		
57.	Directive 2000/40/EC	Front underrun protection		

Appendix 1

General conditions required from virtual testing methods

1. Virtual test pattern

The following scheme shall be used as basis structure for describing and conducting virtual testing:

- (a) purpose;
- (b) structure model;
- (c) boundary conditions;
- (d) load assumptions;
- (e) calculation;
- (f) assessment;
- (g) documentation.

2. Fundamentals of computer simulation and calculation

2.1. Mathematical model

The mathematical model shall be supplied by the manufacturer. It shall reflect the complexity of the structure of the vehicle, system and components to be tested in relation to the requirements of the regulatory act and its boundary conditions.

The same provisions shall apply *mutatis mutandis* for testing components or technical units independently from the vehicle.

2.2. Validation process of the mathematical model

The mathematical model shall be validated in comparison with the actual test conditions

To that effect a physical test shall be conducted for the purposes of comparing the results obtained when using the mathematical model with the results of a physical test. Comparability of the test results shall be proven. A validation report shall be drafted by the manufacturer or by the technical service and submitted to the approval authority.

Any change made to the mathematical model or to the software likely to invalidate the validation report shall be brought to the attention of the approval authority which may require that a new validation process is conducted.

The flow chart of the validation process is shown in Appendix 3.

2.3. Documentation

The data and auxiliary tools used for the simulation and calculation shall be made available by the manufacturer and be documented in a suitable way.

3. Tools and support

At the request of the technical service, the manufacturer shall supply or provide access to the necessary tools including appropriate software.

In addition he shall provide appropriate support to the technical service.

Providing access and support to a technical service does not remove any obligation of the technical service regarding the skills of its personnel, the payment of licence rights and respect of confidentiality.

Appendix 2

Specific conditions concerning virtual testing methods

1. List of regulatory acts

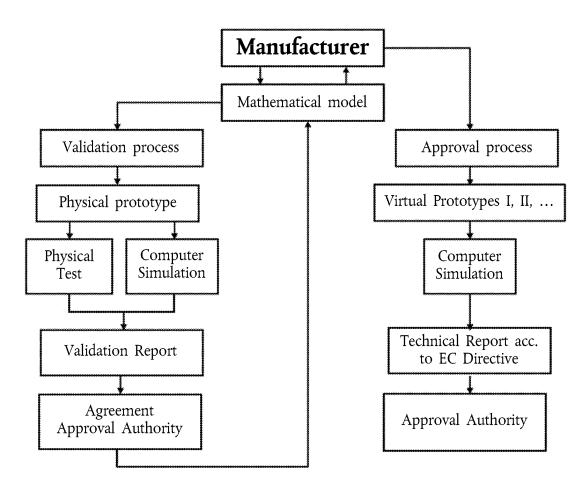
	Regulatory act reference	Annex and paragraph	Specific conditions
3.	Directive 70/221/EEC	Annex II (Rear underrun protection) Point 5.4.5.	
6.	Directive 70/387/EEC	Annex II Point 4.3.	
8.	Directive 2003/97/EC	Annex III All provisions in Sections 3, 4 and 5.	Prescribed fields of vision of rear-view mirrors.
12.	Directive 74/60/EEC	Annex I All provisions in Section 5 (Specifications).	Measurement of all radii of curvature and of all projections except for those requirements where a force has to be applied in order to check compliance with the provisions.
		Annex II	Determination of the head-impact zone.
16.	Directive 74/483/EEC	Annex I All provisions in Section 5 (General specifications) and Section 6 (Particular specifications).	Measurement of all radii of curvature and of all projections except for those requirements where a force has to be applied in order to check compliance with the provisions.
20.	Directive 76/756/EEC	Section 6 (Individual specifications) of UNECE Regulation No 48.	The test drive provided for in Point 6.22.9.2.2 shall be performed on a real vehicle.
		Provisions of Annexes 4, 5 and 6 to UNECE Regulation No 48.	
27.	Directive 77/389/EEC	Annex II, Section 2	
32.	Directive 77/649/EEC	Section 5 (Specifications) of Annex I.	
35.	Directive 78/318/EEC	Annex I	Point 5.1.2. Measurement of the swept area only.
37.	Directive 78/549/EEC	Section 2 (Special requirements) of Annex I	
42.	Directive 89/297/EEC	Annex I Point 2.8.	Resistance under a horizontal force and deflection measurement.
49.	Directive 92/114/EEC	Annex I All provisions in Section 4 (Specific requirements). Regarding N ₁ vehicles, the provisions referred to in item 16 of this Appendix shall apply.	Measurement of all radii of curvature and of all projections except for those requirements where a force has to be applied in order to check compliance with the provisions.

▼<u>M6</u>

	Regulatory act reference	Annex and paragraph	Specific conditions
50. Directive 94/20/EC		Annex V 'Requirements for mechanical coupling Devices'	All provisions of Sections 1 to 8 included.
		Annex VI Point 1.1.	Strength tests on mechanicals couplings of simple design may be replaced by virtual tests.
		Section 4 of Annex VI 'Testing of mechanical coupling devices'	\ \ \ \ \ \ \ \ \ \ \ \ \ \ \ \ \ \ \ \
52.	Directive 2001/85/EC	Annex I	Point 7.4.5. Stability test under the conditions specified in the Appendix to Annex I.
		Annex IV Strength of super- structure	Appendix 4 — Verification of strength of the superstructure by calculation.
57.	Directive 2000/40/EC	Section 3 of Annex 5 to UNECE Regulation 93.	Resistance under a horizontal force and deflection measurement.

Appendix 3

Validation process



ANNEX XVII

PROCEDURES TO BE FOLLOWED DURING MULTI-STAGE EC TYPE-APPROVAL

1. GENERAL

- 1.1. The satisfactory operation of the process of multi-stage EC type-approval requires joint action by all the manufacturers concerned. To this end approval authorities must ensure, before granting first and subsequent stage approval, that suitable arrangements exist between the relevant manufacturers for the supply and interchange of documents and information such that the completed vehicle type meets the technical requirements of all the relevant regulatory acts as prescribed in Annex IV or Annex XI. Such information must include details of relevant system, component and separate technical unit approvals and of vehicle parts which form part of the incomplete vehicle but are not yet approved.
- 1.2. EC type-approvals in accordance with this Annex are granted on the basis of the current state of completion of the vehicle type and must incorporate all approvals granted at earlier stages.
- 1.3. Each manufacturer in a multi-stage EC type-approval process is responsible for the approval and conformity of production of all systems, components or separate technical units manufactured by him or added by him to the previously built stage. He is not responsible for subjects which have been approved in an earlier stage except in those cases where he modifies relevant parts to an extent that the previously granted approval becomes invalid.

2. PROCEDURES

The type-approval authority must:

- (a) verify that all EC type-approval certificates issued pursuant to the regulatory acts which are applicable for vehicle type-approval cover the vehicle type at its state of completion and correspond to the prescribed requirements;
- (b) ensure that all the relevant data, taking account of the state of completion of the vehicle, is included in the information folder;
- (c) by reference to the documentation make sure that the vehicle specification(s) and data contained in Part I of the vehicle information folder are included in the data in the information packages and in the EC type-approval certificates, in respect of the relevant regulatory acts; and in the case of a completed vehicle, where an item number in Part I of the information folder is not included in the information package of any of the regulatory acts, confirm that the relevant part of characteristic conforms to the particulars in the information folder;
- (d) on a selected sample of vehicles from the type to be approved carry out or arrange to be carried out inspections of vehicle parts and systems to verify that the vehicle(s) is/are built in accordance with the relevant data contained in the authenticated information package in respect of all relevant regulatory acts;
- (e) carry out or arrange to be carried out relevant installation checks in respect of separate technical units where applicable.
- 3. The number of vehicles to be inspected for the purposes of paragraph 2(d) must be sufficient to permit the proper control of the various combinations to be EC type-approved according to the state of completion of the vehicle and the following criteria:

_	engine,	
_	gearbox,	

- powered axles (number, position, interconnection),
- steered axles (number and position),
- body styles,
- number of doors,

- hand of drive,
- number of seats.
- level of equipment.

4. IDENTIFICATION OF THE VEHICLE

4.1. Vehicle identification number

- (a) The identification number of the base vehicle (VIN) prescribed by Directive 76/114/EEC shall be retained during all the subsequent stages of the type-approval process to ensure the 'traceability' of the process.
- (b) However, at the final stage of completion, the manufacturer concerned by this stage may replace, in agreement with the approval authority, the first and second sections of the vehicle identification number by his own vehicle manufacturer code and the vehicle identification code if, and only if, the vehicle has to be registered under his own trade name. In such a case, the complete vehicle identification number of the base vehicle shall not be deleted.

4.2. Additional manufacturer's plate

At the second and subsequent stages, in addition to the statutory plate prescribed by Directive 76/114/EEC, each manufacturer must affix to the vehicle an additional plate the model of which is shown in the appendix to this Annex. This plate must be firmly attached, in a conspicuous and readily accessible position on a part not subject to replacement in use. It must show clearly and indelibly the following information in the order listed:

- name of the manufacturer,
- Sections 1, 3 and 4 of the EC type-approval number,
- the stage of approval,
- vehicle identification number,
- maximum permissible laden mass of the vehicle (a),
- maximum permissible laden mass of the combination (where the vehicle is permitted to tow a trailer) (a),
- maximum permissible mass on each axle, listed in order from front to rear (a),
- in the case of a semi-trailer or centre axle trailer, the maximum permitted mass on the coupling device (a).

Unless otherwise provided for above, the plate must comply with the requirements of Directive 76/114/EEC.

⁽a) Only where the value has changed during the current stage of approval.

Appendix

MODEL OF THE MANUFACTURER'S ADDITIONAL PLATE

The example below is given as a guide only.

MANUFACTURER'S NAME (stage 3)	
e2*98/14*2609	
Stage 3	
WD9VD58D98D234560	
1 500 kg	
2 500 kg	
1-700 kg	
2-810 kg	

ANNEX XVIII

CERTIFICATE OF ORIGIN OF THE VEHICLE

Manufacturer's declaration of base/incomplete vehicle which is not provided with a Certificate of Conformity

- I, the undersigned, hereby declare that the vehicle as specified below, has been manufactured in our own factory and that it is a newly manufactured vehicle.
- 0.1. Make (trade name of manufacturer):
- 0.2. Type of vehicle:
- 0.2.1. Commercial name(s):
- 0.3. Means of identification of type:
- 0.6. Vehicle identification number:
- 0.8. Address(es) of assembly plant(s):

Moreover, the undersigned declares that the vehicle when delivered complied with the following regulatory acts:

	Subject	Regulatory act reference	Type-approval number	Member State or Contracting Party (+) granting type- approval (++)
1. S	Sound level			
2. E	Emissions			
3				
etc.				

The present declaration is issued according to the provisions established in Annex XI to Directive 2007/46/EC.

((Place)	(Signature)	(Date)
١	riace)	(Signature)	(Date)

⁽⁺⁾ Contracting Parties to the Revised 1958 Agreement.
(++) To be indicated if not obtainable from the type-approval numbers.

ANNEX XIX

TIMETABLE FOR THE ENFORCEMENT OF THIS DIRECTIVE IN RESPECT OF TYPE-APPROVAL

	Enforcement dates		
Categories concerned	New types of vehicles Optional	New types of vehicles Obligatory	Existing types of vehicles Obligatory
M_1	N.A. (*)	29 April 2009	N.A. (*)
Special-purpose vehicles of category M_1	29 April 2009	29 April 2011	29 April 2012
Incomplete and complete vehicles of category N ₁	29 April 2009	29 October 2010	29 October 2011
$\begin{array}{c cc} \hline \\ Completed & vehicles & of \\ category & N_1 \\ \hline \end{array}$	29 April 2009	29 October 2011	29 April 2013
Incomplete and complete vehicles of categories N ₂ , N ₃ , O ₁ , O ₂ , O ₃ , O ₄	29 April 2009	29 October 2010	29 October 2012
Incomplete and complete vehicles of categories M_2 , M_3 ,	29 April 2009	29 April 2009 (¹)	29 October 2010
Special-purpose vehicles of categories N ₁ , N ₂ , N ₃ , M ₂ , M ₃ , O ₁ , O ₂ , O ₃ , O ₄	29 April 2009	29 October 2012	29 October 2014
Completed vehicles of categories N_2 , N_3	29 April 2009	29 October 2012	29 October 2014
Completed vehicles of categories M ₂ , M ₃	29 April 2009	29 April 2010 (¹)	29 October 2011
Completed vehicles of categories O ₁ , O ₂ , O ₃ , O ₄	29 April 2009	29 October 2011	29 October 2013

 ^(*) Not applicable.
 (¹) For the purposes of the application of Article 45(4), this date is postponed by 12 months.

ANNEX XX

TIME-LIMITS FOR THE TRANSPOSITION OF REPEALED DIRECTIVES INTO NATIONAL LAW

PART A

Directive 70/156/EEC and its successive amending acts

Directives/regulations	Comments
Directive 70/156/EEC (¹)	
Directive 78/315/EEC (2)	
Directive 78/547/EEC (3)	
Directive 80/1267/EEC (4)	
Directive 87/358/EEC (5)	
Directive 87/403/EEC (6)	
Directive 92/53/EEC (7)	
Directive 93/81/EEC (8)	
Directive 95/54/EC (9)	Article 3 only.
Directive 96/27/EC (10)	Article 3 only.
Directive 96/79/EC (11)	Article 3 only.
Directive 97/27/EC (12)	Article 8 only.
Directive 98/14/EC (13)	
Directive 98/91/EC (14)	Article 3 only.
Directive 2000/40/EC (15)	Article 4 only.
Directive 2001/92/EC (16)	Article 3 only.
Directive 2001/56/EC (17)	Article 7 only.
Directive 2001/85/EC (18)	Article 4 only.
Directive 2001/116/EC (19)	
Regulation (EC) No 807/2003 (20)	Point (2) of Annex III only
Directive 2003/97/EC (21)	Only Article 4
Directive 2003/102/EC (22)	Only Article 6
Directive 2004/3/EC (²³)	Only Article 1
Directive 2004/78/EC (24)	Only Article 2
Directive 2004/104/EC (25)	Only Article 3
Directive 2005/49/EC (²⁶)	Only Article 2

- (¹) OJ L 42, 23.2.1970, p. 1. (²) OJ L 81, 28.3.1978, p. 1.
- (2) OJ L 81, 28.3.1978, p. 1.
 (3) OJ L 168, 26.6.1978, p. 39.
 (4) OJ L 375, 31.12.1980, p. 34.
 (5) OJ L 192, 11.7.1987, p. 51.
 (6) OJ L 220, 8.8.1987, p. 44.
 (7) OJ L 225, 10.8.1992, p. 1.
 (8) OJ L 266, 8.11.1993, p. 49.
 (9) OJ L 266, 8.11.1995, p. 1.
 (10) OJ L 169, 8.7.1996, p. 1.
 (11) OJ L 18, 21.1.1997, p. 7.
 (12) OJ L 233, 25.8.1997, p. 1.
 (13) OJ L 91, 25.3.1998, p. 1.
 (14) OJ L 11, 16.1.1999, p. 25.
 (15) OJ L 203, 10.8.2000, p. 9.

- (15) OJ L 203, 10.8.2000, p. 9.
- (16) OJ L 291, 8.11.2001, p. 24.
- (17) OJ L 292, 9.11.2001, p. 21. (18) OJ L 42, 13.2.2002, p. 42.
- (19) OJ L 18, 21.1.2002, p. 1.
- (20) OJ L 122, 16.5.2003, p. 36.
- (21) OJ L 25, 29.1.2004, p. 1. (22) OJ L 321, 6.12.2003, p. 15.
- (23) OJ L 49, 19.2.2004, p. 36.
- (24) OJ L 153, 30.4.2004, p. 107.
- (25) OJ L 337, 13.11.2004, p. 13.
- (26) OJ L 194, 26.7.2005, p. 12.

PART B Time-limits for transposition into national laws

Directives	Time-limits for transposition	Date of application
Directive 70/156/EEC	10 August 1971	
Directive 78/315/EEC	30 June 1979	
Directive 78/547/EEC	15 December 1979	
Directive 80/1267/EEC	30 June 1982	
Directive 87/358/EEC	1 October 1988	
Directive 87/403/EEC	1 October 1988	
Directive 92/53/EEC	31 December 1992	1 January 1993
Directive 93/81/EEC	1 October 1993	
Directive 95/54/EC	1 December 1995	
Directive 96/27/EC	20 May 1997	
Directive 96/79/EC	1 April 1997	
Directive 97/27/EC	22 July 1999	
Directive 98/14/EC	30 September 1998	1 October 1998
Directive 98/91/EC	16 January 2000	
Directive 2000/40/EC	31 July 2002	1 August 2002
Directive 2001/92/EC	30 June 2002	
Directive 2001/56/EC	9 May 2003	
Directive 2001/85/EC	13 August 2003	
Directive 2001/116/EC	30 June 2002	1 July 2002
Directive 2003/97/EC (1)	25 January 2005	
Directive 2003/102/EC (2)	31 December 2003	
Directive 2004/3/EC	18 February 2005	
Directive 2004/78/EC	30 September 2004	
Directive 2004/104/EC	31 December 2005	1 January 2006
Directive 2005/49/EC	30 June 2006	1 July 2006

⁽¹) OJ L 25, 29.1.2004, p. 1. (²) OJ L 321, 6.12.2003, p. 15.

ANNEX XXI

CORRELATION TABLE

(referred to in the second paragraph of Article 49)

Directive 70/156/EEC	This Directive
_	Article 1
Article 1, first subparagraph	Article 2(1)
Article 1, second subparagraph	Article 2(2)(a) and (b)
_	Article 2(2)(c)
	Article 2(3) and (4)
Article 2	Article 3
_	Article 4
_	Article 5
_	Article 6(1)
Article 3(1)	Article 6(2)
Article 3(2)	Article 6(3)
_	Article 6(4)
Article 3(3)	Article 6(5)
Article 3(4)	Article 7(1) and (2)
Article 3(5)	Articles 6(6) and 7(1)
_	Article 6(7) and (8)
_	Article 7(3) and (4)
Article 4(1), first subparagraph, point (a)	Article 9(1)
Article 4(1), first subparagraph, point (b)	Article 9(2)
Article 4(1), first subparagraph, point (c)	Article 10(1)
Article 4(1), first subparagraph, point (d)	Article 10(2)
_	Article 10(3)
Article 4(1), second subparagraph	Article 9(4)
Article 4(1), third subparagraph	Article 9(5)
_	Article 9(6) and (7)
_	Article 8(1) and (2)
Article 4(2)	Article 8(3)
Article 4(3), first and third sentences	Article 9(3)
Article 4(3), second sentence	Article 8(4)
Article 4(4)	Article 10(4)
Article 4(5)	Article 8(5) and (6)
Article 4(6)	Article 8(7) and (8)
	Article 11
Article 5(1)	Article 13(1)
Article 5(2)	Article 13(2)
Article 5(3), first subparagraph	Article 15(1)
Article 5(3), second subparagraph	Article 15(3)

▼<u>B</u>

Directive 70/156/EEC	This Directive
Article 5(3), third subparagraph	Articles 15(2), 16(1) and 16(2)
Article 5(3), fourth subparagraph	Article 13(3)
Article 5(4), first subparagraph	Article 14(1)
Article 5(4), second subparagraph	Articles 14(3) and 16(2)
Article 5(4), third subparagraph	Article 14(2)
Article 5(4), fourth subparagraph, first sentence	Article 13(3)
Article 5(4), fourth subparagraph, second sentence	Article 16(3)
Article 5(5)	Article 17(4)
Article 5(6)	Article 14(4)
_	Article 17(1) to (3)
Article 6(1), first subparagraph	Article 18(1)
_	Article 18(2)
Article 6(1), second subparagraph	Article 18(3)
Article 6(2)	_
_	Article 18(4) to (8)
Article 6(3)	Article 19(1) and (2)
_	Article 19(3)
Article 6(4)	Article 38(2), first subparagraph
_	Article 38(2), second subparagraph
Article 7(1)	Article 26(1)
_	Article 26(2)
Article 7(2)	Article 28
Article 7(3)	Article 29(1) and (2)
_	Article 29(3) and (4)
Article 8(1)	_
_	Article 22
Article 8(2)(a), first sentence	Article 26(3)
Article 8(2)(a), second sentence	_
Article 8(2)(a), third to sixth sentences	Article 23(1), (3), (5) and (6)
_	Article 23(2)
_	Article 23(4)
_	Article 23(7)
Article 8(2)(b)(1), first and second subparagraphs	Article 27(1)
Article 8(2)(b)(1), third subparagraph	Article 27(2)
Article 8(2)(b)(2), first and second subparagraphs	Article 27(3)
Article 8(2)(b)(2), third and fourth subparagraphs	_
_	Article 27(4) and (5)
Article 8(2)(c), first subparagraph	Article 20(1) and (2)
Article 8(2)(c), second subparagraph	Article 20(4), first subparagraph

Directive 70/156/EEC	This Directive
Article 8(2)(c), third subparagraph	_
Article 8(2)(c), fourth subparagraph	Article 20(4), second subparagraph
_	Article 20(4), third subparagraph
	Article 20(3) and (5)
Article 8(2)(c), fifth and sixth subparagraphs	Article 21(1), first subparagraph, and Article 21(2)
_	Article 21(1), second subparagraph
Article 8(3)	Article 23(4), second subparagraph
_	Article 24
_	Article 25
Article 9(1)	Article 36
Article 9(2)	Article 35(1)
_	Article 34
	Article 35(2)
Article 10(1)	Article 12(1)
Article 10(2)	Article 12(2), first subparagraph, first sentence
_	Article 12(2), first subparagraph second sentence
_	Article 12(3)
Article 11(1)	Article 30(2)
Article 11(2)	Article 30(1)
Article 11(3)	Article 30(3)
Article 11(4)	Article 30(4)
Article 11(5)	Article 30(5)
Article 11(6)	Article 30(6)
_	Article 31
_	Article 32
Article 12, first sentence	Article 33(1)
Article 12, second sentence	Article 33(2)
_	Article 37
	Article 38(1)
Article 13(1)	Article 40(1)
-	Article 39(1)
Article 13(2)	Article 39(2)
Article 13(3)	Article 40(3)
_	Article 40(2)
Article 13(4)	Article 39(7)
Article 13(5)	Article 39(2)
	Article 39(3) to (6), (8) and (9)
	Article 41(1) to (3)
Article 14(1), first indent	Article 43(1)

▼<u>B</u>

Directive 70/156/EEC	This Directive
Article 14(1), second indent, first sentence	_
Article 14(1), second indent, second sentence	Article 41(4)
Article 14(1), second indent, point (i)	Article 41(6)
Article 14(1), second indent, point (ii)	_
Article 14(2), first subparagraph	_
_	Article 41(5) and (7)
Article 14(2), second subparagraph	Article 41(8)
_	Article 42
_	Article 43(2) to (5)
_	Articles 44 to 51
Annex I	Annex I
Annex II	Annex II
Annex III	Annex III
Annex IV	Annex IV
_	Annex IV, Appendix
Annex V	Annex V
Annex VI	Annex VI
_	Annex VI, Appendix
Annex VII	Annex VII
_	Annex VII, Appendix
Annex VIII	Annex VIII
Annex IX	Annex IX
Annex X	Annex X
Annex XI	Annex XI
Annex XII	Annex XII
_	Annex XIII
Annex XIII	Annex XIV
_	Annex XV
	Annex XVI
Annex XIV	Annex XVII
Annex XV	Annex XVIII
_	Annex XIX
_	Annex XX
	Annex XXI