Document Generated: 2023-07-07

Status: This is the original version (as it was originally made). This item of legislation is currently only available in its original format.

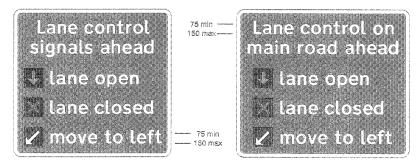
SCHEDULE 10

Regulation 11(1)

PART II LANE CONTROL SIGNS

SCHEDULE 10 PART II LANE CONTROL SIGNS

Regulation 11(1)



5010 Lane control light signals ahead as shown in diagrams 5001.1, 5003 and 5005 or diagrams 5001.2, 5003.1 and 5005.1

item	
1	Regulations: None
2	Directions: None
3	Diagrams: None
4	Permitted variants: The diagonal white arrow symbol and the words "Move to the left" shall be omitted where the signals shown in diagram 6006 or 5005.1 are not used in the lane control system.
5	lijumination requirements: Schedule 17, item 1

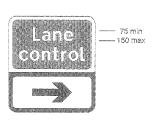
Lane control light signals as shown in diagrams 5001.1, 5003 and 5005 or diagrams 5001.2, 5003.1 and 5005.1 on a road extending from a junction ahead

item	
1	Regulations: None
2	Directions: Nane
3	Diagrams: None
4	Permitted variants: Same as diagram 5010
5	Illumination requirements:



5012 System of lane control signals ahead

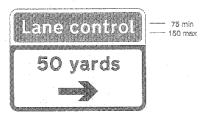
ltem	
1	Regulations: None
2	Directions: None
3	Diagrams: None
4	Permitted variants; None
5	Illumination requirements: Schedule 17, item 4



5013 Direction of a system of lane control light signals

Item	
1	Regulations: None
2	Directions: None
3	Diagrams: None
4	Permitted variants: Schedule 16, item 13
5	Illumination requirements: Schadule 17, item 4

SCHEDULE 10 PART II LANE CONTROL SIGNS (contd.)





5014
Distance to and direction of a system of lane control light signals

item	
1	Regulations: None
2	Directions: None
3	Diagrams; None
Ą	Permitted variants:Schedule 16, Items 6, 13
5	Illumination requirements: Schedule 17, item 4

5015 End of a system of lane control light signals

Item	
1	Regulations: 34(4)
2	Directions; None
3	Diagrams: None
4	Permitted variants: None
ő	Illumination requirements: Schedule 17, item 4