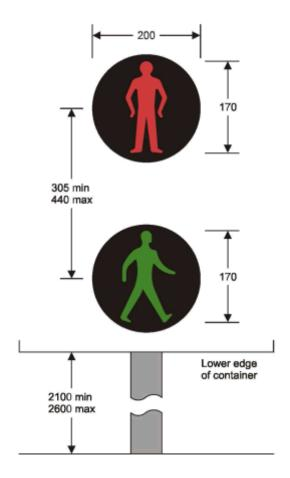

SCHEDULE

PART 1



4002.1 Light signals for pedestrians

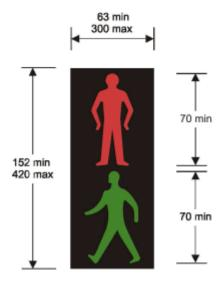
Item	
1	Regulations: 37(1), 37(2)
2	Diagrams: 1001.3, 1055.1, 1055.2, 4003
3	Permitted variants: None



4003 Instructions to pedestrians above the push button control for calling up pedestrian phases at light signals

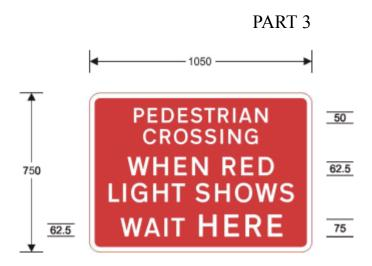
Item	
1	Regulations: 2, 37(5), 37A(5), 37A(6)
2	Diagrams: 4002.1
3	Permitted variants: The legend "WAIT" may be illuminated in white, off-white or yellow

PART 2



4003.1A Near side light signals for pedestrians at a pedestrian facility controlled by light signals

Item	
1	Regulations: 37(3A)
2	Diagrams: 4003.1
3	Permitted variants: Schedule 16, item 20 The horizontal positions of the red and green figures may be varied independently of each other. The face containing the signal may be curved



7011.2 Same as diagram 7011 where there is a portable signal-controlled pedestrian facility

Item	
1	Regulations: 2, 33(6)
2	Diagrams: 1055.1, 3000.1
3	Permitted variants: None
4	Illumination requirements: Schedule 17, item 1