### SCHEDULE 1

# Part II

#### MINIMUM GENERAL REQUIREMENTS CONCERNING SIGNBOARDS

#### **Intrinsic features**

1

1.1. The shape and colours of signboards are set out in paragraph 3, in accordance with their specific object (signboards indicating a prohibition, a warning, a mandatory action, an escape route, an emergency or fire-fighting equipment).

1.2. Pictograms must be as simple as possible and should contain only essential details.

1.3. The pictograms used may be slightly different from or more detailed than those shown in paragraph 3, provided that they convey the same meaning and that no difference or adaptation obscures the meaning.

1.4. Signboards are to be made of shock and weather-resistant material suitable for the surrounding environment.

1.5. The dimensions and colorimetric and photometric features of signboards must be such that they can be easily seen and understood.

#### **Conditions of use**

2

2.1. Signboards are in principle to be installed at a suitable height and in a position appropriate to the line of sight, taking account of any obstacles, either at the access point to an area in the case of a general hazard, or in the immediate vicinity of a specific hazard or object and in a well-lit and easily accessible and visible location.

Without prejudice to the provisions of Directive 89/654/EEC(1), phosphorescent colours, reflective materials or artificial lighting should be used where the level of natural light is poor.

2.2. The signboard must be removed when the situation to which it refers ceases to exist.

#### Signboards to be used

3

3.1. Prohibitory signs

Intrinsic features:

- round shape
- black pictogram on white background, red edging and diagonal line (the red part to take up at least 35% of the area of the sign).

Signs to be used:

<sup>(1)</sup> O.J. No. L393, 30.12.89, p. 1

No smoking No smoking



Do not extinguish with water Do not extinguish with water



Smoking and naked flames forbidden

Smoking and naked flames



forbidden

Not drinkable Not drinkable



No access for pedestrians No access for pedestrians



No access for unauthorised persons No access for unauthorised persons



Do not touch Do not touch



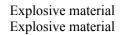
No access for industrial vehicles No access for industrial vehicles



### Warning signs

- 3.2. Intrinsic features:
- triangular shape
- black pictogram on a yellow background with black edging (the yellow part to take up at least 50% of the area of the sign).

Flammable material or high temperature(**2**) Flammable material or high temperature





Toxic material Toxic material



(2) In the absence of a specific sign for high temperature



Corrosive material Corrosive material



Industrial vehicles Industrial vehicles



Laser beam Laser beam



Strong magnetic field Strong magnetic field



Biological risk(**3**) Biological risk

Radioactive material Radioactive material



Danger: electricity Danger: electricity



Oxidant material Oxidant material



Obstacles Obstacles



Low temperature Low temperature

Overhead load Overhead load



General danger General danger



Non-ionizing radiation Non-ionizing radiation



Drop Drop



Harmful or irritant material(**4**) Harmful or irritant material

(4) The background to this sign may exceptionally be amber if justified in order to differentiate it from a similar road safety sign

<sup>(3)</sup> Pictogram laid down in Council Directive 90/679/EEC of 26 November 1990 on the protection of workers from the risks related to exposure to biological agents at work (Seventh individual Directive within the meaning of Article 16(1) of Directive 89/391/EEC) O.J. No. L374, 31.12.1990, p. 1



#### Mandatory signs

- 3.3. Intrinsic features:
- round shape
- white pictogram on a blue background (the blue part to take up at least 50% of the area of the sign).

Eye protection must be worn Eye protection must be worn



Safety helmet must be worn Safety helmet must be worn



Respiratory equipment must be Safety boots must be worn

Safety boots must be worn

Ear protection must be worn Ear protection must be worn



Safety gloves must be worn Safety gloves must be worn



worn





Safety overalls must be worn Safety overalls must be worn

Respiratory equipment must be



Pedestrians must use this route Pedestrians must use this route



Face protectionmust be worn Face protectionmust be worn



Safety harness must be worn Safety harness must be worn



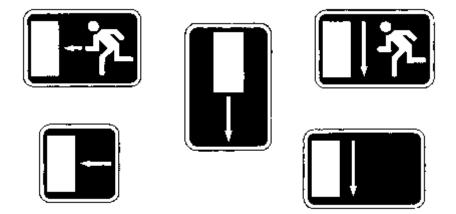
General mandatory sign (to be accompanied where necessary by another sign) General mandatory sign (to be accompanied where necessary by another sign)




# Emergency escape or first-aid signs

- 3.4. Intrinsic features:
- rectangular or square shape
- white pictogram on a green background (the green part to take up at least 50% of the area of the sign).

Emergency exit/escape route Emergency exit/escape route



This way (supplementary information sign) This way (supplementary information sign)



First-aid post First-aid post







Safety shower Safety shower



Eyewash Eyewash

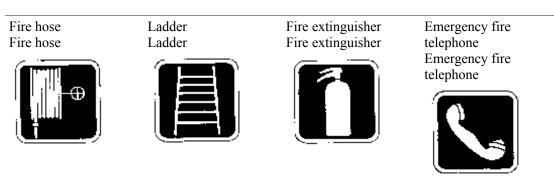


Emergency telephone for first-aid or escape Emergency telephone for first-aid or escape



Fire-fighting signs

- 3.5. Intrinsic features:
- rectangular or square shape
- white pictogram on a red background (the red part to take up at least 50% of the area of the sign).



This way (supplementary information sign) This way (supplementary information sign)

