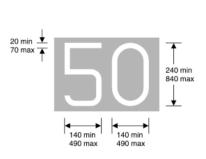
SCHEDULE 11

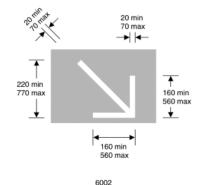
MATRIX SIGNS AND LIGHT SIGNALS

PART I

MATRIX SIGNS


SCHEDULE 11 PART I MATRIX SIGNS (for motorways and all-purpose dual carriageway roads) Regulation 46



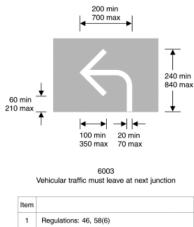


6001 Temporary maximum speed advised

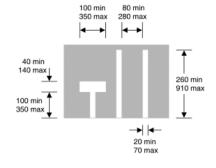
ltem		
1	Regulations: 46, 58(6)	
2	Directions: 46, 50, 51, 56	
3	Diagrams: 6021, 6022	
4	Permitted variants: Schedule 16, item 1	



Item	
1	Regulations: 46, 58(6)
2	Directions: 46, 50, 51, 52, 56
3	Diagrams: 6021
4	Permitted variants: Arrow may point downwards to the left

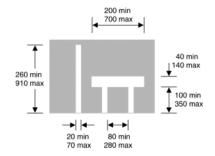


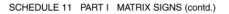
ltem	
1	Regulations: 46, 58(6)
2	Directions: 46, 50, 51, 56
3	Diagrams: 6021, 6022
4	Permitted variants: Schedule 16, item 28

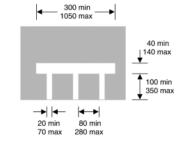


6006 Closure of one lane of a three lane carriageway ahead

Item	
1	Regulations: 46, 58(6)
2	Directions: 46, 50, 51, 52, 56
3	Diagrams: 6022
4	Permitted variants: Schedule 16, item 16



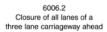




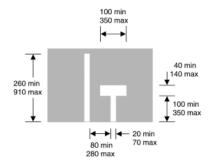


ltem	
1	Regulations: 46, 58(6)
2	Directions: 46, 50, 51, 52, 56
3	Diagrams: 6022
4	Permitted variants: Schedule 16, item 16

6006.1

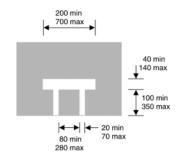


Item	
1	Regulations: 46, 58(6)
2	Directions: 46, 50, 51, 52, 56
3	Diagrams: 6032.1
4	Permitted variants: None



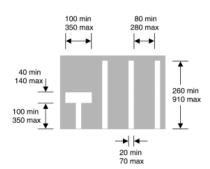


Item	
1	Regulations: 46, 58(6)
2	Directions: 46, 50, 51, 52, 56
3	Diagrams: 6022
4	Permitted variants: Schedule 16, item 16

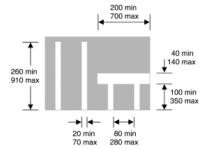


6008.1 Closure of both lanes of a two lane carriageway ahead

Item	
1	Regulations: 46, 58(6)
2	Directions: 46, 50, 51, 52, 56
3	Diagrams: 6032.1
4	Permitted variants: None



SCHEDULE 11 PART I MATRIX SIGNS (contd.)

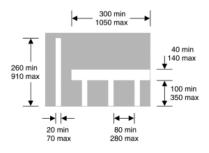


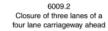
6009 Closure of one lane of a four lane carriageway ahead

ltem	
1	Regulations: 46, 58(6)
2	Directions: 46, 50, 51, 52, 56
3	Diagrams: 6022
4	Permitted variants: Schedule 16, item 16

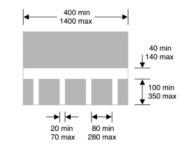


Item	
1	Regulations: 46, 58(6)
2	Directions: 46, 50, 51, 52, 56
3	Diagrams: 6022
4	Permitted variants: Schedule 16, item 16



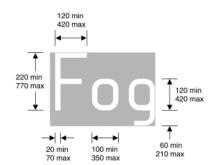


Item	
1	Regulations: 46, 58(6)
2	Directions: 46, 50, 51, 52, 56
3	Diagrams: 6022
4	Permitted variants: Schedule 16, item 16

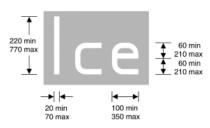


6009.3 Closure of all lanes of a four lane carriageway ahead

Item	
1	Regulations: 46, 58(6)
2	Directions: 46, 50, 51, 52, 56
3	Diagrams: 6032.1
4	Permitted variants: None



SCHEDULE 11 PART I MATRIX SIGNS (contd.)

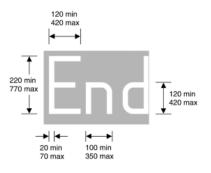


6011 Risk of fog ahead

Item	
1	Regulations: 46, 58(6)
2	Directions: 46, 50, 51, 56
3	Diagrams: 6021, 6022
4	Permitted variants: None



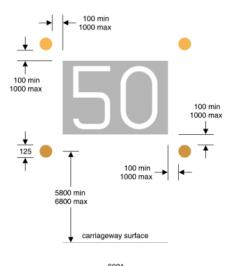
6011.1



6012 End of temporary restrictions indicated by previous signs

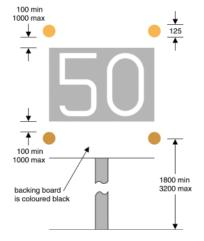
Item	
1	Regulations: 46, 58(6)
2	Directions: 46, 50, 51, 56
3	Diagrams: None
4	Permitted variants: None

SCHEDULE 11 PART I MATRIX SIGNS (contd.)



6021 Gantry-mounted signal with flashing amber lamps for displaying the signs shown in diagrams 6001, 6002, 6003, 6011 or 6011.1

Item	
1	Regulations: 46, 58(6)
2	Directions: 46, 50, 52, 56
3	Diagrams: None
4	Permitted variants: *50° may be varied to any of the legends shown in diagrams 6001, 6002, 6003, 6011 or 6011.1



6022 Post-mounted signal with flashing amber lamps for displaying the signs shown in diagrams 6001, 6003, 6006, 6006.1, 6008, 6009, 6009.1, 6009.2, 6011 or 6011.1

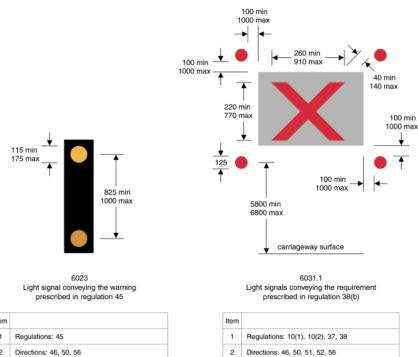
Item	
1	Regulations: 46, 58(6)
2	Directions: 46, 50, 52, 56
3	Diagrams: None
4	Permitted variants: "50" may be varied to any of the legends shown in diagrams 6001, 6003, 6006, 6006.1, 6008, 6009, 6009.1, 6009.2, 6011 or 6011.1 An identification number may be added to the backing board or post in horizontal or vertical format as appropriate

PART II

LIGHT SIGNALS

Regulations 37 and 45

SCHEDULE 11 PART II LIGHT SIGNALS (for motorways and all-purpose dual carriageway roads)



3

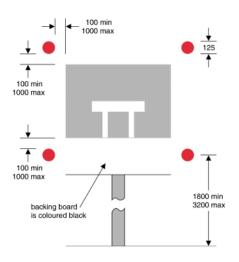
4

Diagrams: None

Permitted variants: None

Ite	m
1	Regulations: 45
2	2 Directions: 46, 50, 56
3	Diagrams: None
4	Permitted variants: None

SCHEDULE 11 PART II LIGHT SIGNALS (contd.)



6032.1 Light signals conveying the requirement prescribed in regulation 38(a)

ltem	
1	Regulations: 10(1), 10(2), 37, 38
2	Directions: 46, 50, 51, 52, 56
3	Diagrams: None
4	Permitted variants: The diagram 6008.1 symbol may be varied to the symbol shown in diagram 6006.2 or 6009.3 An identification number may be added to the backing board or post in horizontal or vertical format as appropriate